# THE ORIGINS OF SELF-WINDING WATCHES 1773 - 1779

## **RICHARD WATKINS**

© Copyright 2013 Richard Watkins

All rights reserved. This book or any portion thereof may not be reproduced or used in any manner whatsoever without the express written permission of the publisher except for the use of brief quotations in a book review or for research.

Published by: Richard Watkins www.watkinsr.id.au

Printed in the Australia by: Ligare ligare.com.au

Limited edition of 100 copies

Cover photograph: Courtesy of the Musée d'horlogerie du Locle, Château des Monts, Le Locle, Switzerland.

## Contents


1: Prelude
1.1: The History of a History
1.2: The Structure of the Book
1.3: The Concept of a Self-Winding Mechanism
1.4: Four General Principles and Some Terms
1.5: Clockwise and Anti-clockwise Motion
1.6: Acknowledgements
2: A Credible History
3: Early Watches Before 1773 13
3.1: Before 1750 13
3.2: A 1750 Watch
4: German and Austrian Makers 19
4.1: A Few Hints
4.2: Joseph Tlustos
4.3: Joseph Thustas
4.4: Joseph Gallmayr (1716-1790) 24
4.5: Forrer
5: Perrelet
5.1: Early Documents
5.2: A Question of Names
5.3: Abram Louys Perrelet l'Ancien
5.4: Watches
5.5: Watch Making 51
6: Other Swiss Makers
6.1: Jonas Perret-Jeanneret
6.2: Moÿse Gevril
6.3: Meuron

7: Hubert Sarton
7.1: Biography
7.2: Documents
7.3: Explanation of the Rotor Mechanism
7.4: Planetary Gears
7.5: The Problem of Decoupling 81
7.6: Performance of the Rotor Mechanism
7.7: Watches
8: Louis Recordon (1756-1826)
8.1: Biography
8.2: Recordon's 1780 Patent
8.3: Patent Renewal
8.4: Watches
8.5: Documents
9: Abraham-Louis Breguet 103
9.1: Biography
9.2: Documents
9.3: Watches with Barrel Remontoirs 105
9.4: Breguet's Side-Weight Mechanism 116
9.5: The Equilibrium Spring 117
9.6: Performance of the Side-Weight Mechanism 118
9.6: Watches
10: Saint-Martin
11: Center-Weight Watches 123
12: Philipe DuBois
12.1: Biography
12.2: Company Organisation
12.3: Watches
12.4: Relationship with Perrelet
12.5: Relationship with Sarton

12.6: Relationship with Perret Jeanneret
12.7: Relationship with Recordon 143
12.8: Relationship with Moÿse Gevril
12.9: Relationship with Meuron
13: Methodology
13.1: Historical Method 14'
13.2: Teapots and Tlustos
13.3: Inventors, Designers and Makers
13.4: Examples 152
14: The Perrelet Hypothesis 158
14.1: The Hypothesis 158
14.2: The Documents 158
14.3: The Leroy Watch 150
14.4: Inventing the Missing Link
14.5: The Leroy Watch Movement 160
14.6: The Leroy Watch Case 162
14.7: Conclusions 16'
15: The Sarton Hypothesis 169
15.1: The Hypothesis 169
15.2: Evidence
16: Responses To The Sarton Hypothesis
16.1: Introduction
16.2: The Sarton Lied Hypothesis
16.3: The Ordinary Watch Hypothesis 174
16.4: The Maintaining Power Hypothesis 178
16.5: The Shaking Watch Hypothesis
16.6: Two Consequences
17: The Origin of the Rotor Mechanism 18
17.1: Quantitative Comparison
17.2: Context

18: In the Beginning, 1773 to 1775 185
18.1: A Single Person? 185
18.2: Perpetual Motion? 187
18.3: Dissemination 188
18.4: But if there were two people? 189
19: Four Hectic Years, 1776 to 1779
19.1: Perrelet and the First Self-Winding Watch
19.2: Gallmayr the Fretter 197
19.3: The Prince de Conti
19.4: Breguet and the Barrel Remontoir Watch
19.5: Hubert Sarton
19.6: Recordon, Perrelet and Breguet 209
19.7: Forrer
19.8: The Mystery of the Center-Weight Watch
20: Postscript
20.1: From Innovation to Manufacture
20.2: The Perrelet Myth 215
Appendix 1: Documentation 219
A1.1: Map of the Main Locations
A1.2: References
A1.3: Tertiary Sources
Appendix 2: DuBois Case Makers 231
A2.1: Available Evidence
A2.2: Case Makers 1758-1824 233
A2.3: Case Production 1758-1794
A2.4: Case Signatures
A2.4: Chez (in the house of) Signatures
Appendix 3: DuBois Serial Numbers
Appendix 4: The History of a History Revisited





## 1: Prelude

## 1.1: The History of a History

Some early books mention self-winding watches, and these watches have been known for a long time, particularly those made by Breguet. But the examination of their history did not begin until 1949. In that year, Léon Leroy published a description of a very unusual watch that he had just acquired (Leroy, 1949). This unsigned watch, known as the Leroy watch, has a rotor mechanism similar to those used in modern wristwatches.

The discovery of this watch prompted Alfred Chapuis and Eugène Jaquet to study these watches, and in 1952 they published the first, comprehensive history of them: *La Montre Automatique Ancienne, un Siècle et Demi d'Histoire 1770-1931*. Unfortunately Jaquet died in 1951 and did not see the results of their work.

After carefully checking all the information available to them, and examining the Leroy watch, they concluded:

Pouvons-nous conclure qu'il s'agit d'une montre perpétuelle dont le mouvement est de A.-L. Perrelet et le boîtier de Abraham-Louis Robert, tous deux au Locle? Cela paraît une quasi certitude, ... (Chapuis & Jaquet, 1952, page 55.)

That is, based on a 1777 document and other evidence, it is almost certain that Abram Louys Perrelet (to use the old spelling of his name) had made the Leroy watch movement. Further, they suggest that he had made such watches for a long time, certainly before 1777 and perhaps as early as 1770. If so, he is the first inventor of such watches and all other workers in the field followed his lead.

After the book had been typeset and sent to the printer, Chapuis saw a copy of the 1789 document *Description Abrégée de Plusieurs Pièces d'Horlogerie*, written by Hubert Sarton. It includes:

### Watch with Spontaneous Movement.

This watch, which is wound by only the movement that it receives while being carried, was also subjected to the judgment of the Academy of Science of Paris [in 1778] which declared that the author had cured very well the disadvantages and variations caused in other watches of this kind by the winding mechanism; and in praising the construction, it considered it to be it worthy of its approval, as being ingeniously arranged to wind itself while being carried. (Sarton, 1789, page 18; Sarton, 2012, page 5.)

It is clear that Chapuis and Jaquet had not heard of Hubert Sarton in connection with selfwinding watches. But, having integrity and realising the importance of this document, Chapuis had this information inserted into the book as an "addenda in extremis" on an unnumbered sheet after page 62 and before page 63. Obviously it was impossible for him to comment on it without recalling the book from the printer and rewriting parts of it, and it was too late for that. However, it did not really matter, as whatever Sarton had done

## 1: Prelude

was a year or more after Perrelet and did not affect the conclusions regarding the Leroy watch.

In 1956 an English edition of this work, *The History of the Self-winding Watch*, was published. This book is, with one major exception, a translation of the first, French edition. However, at some time in the four intervening years, probably just before the book was typeset, Chapuis obtained a copy of the report written in 1778 for the Académie des Sciences in Paris (Academy of Sciences, 1778). This report states that Hubert Sarton, of Liège in Belgium, had designed a self-winding watch and goes on to describe that watch in great detail. So a new chapter was added, in which the text of the report is given in translation without any discussion or analysis. Given Chapuis' integrity, shown by his inclusion of the "addenda in extremis" in the first edition, we can assume that the failure to study and discuss the report was again caused by a lack of time. Anyway, 1778 was too late to impact on the conclusions regarding Perrelet, and these were left unchanged:

The assumption that the movement of the "Leroy" watch may probably be attributed to Perrelet, and its case to A.-L. Robert, seems to us justified ... (Chapuis & Jaquet, 1956, page 56.)

But apparently Chapuis did not realise that the report gives a precise description of exactly the same self-winding mechanism as appears in the Leroy watch!

As the majority of interested people were French speakers, many would have only read the first, French edition of Chapuis and Jaquet's book, and so they would not have known about the translation of the report. Certainly a quick look at the English edition suggests it is the same as the French edition, and so there would be no point reading both. And it seems that those who did read the second, English edition failed to make the connection between the Leroy watch and the report.

For the next thirty-seven years, many writers have included remarks on self-winding watches in their books; some are listed in the tertiary sources, page 228. These people have just repeated the conclusions of Chapuis and Jaquet (often without acknowledgement), but they have ignored Chapuis and Jaquet's "quasi certitude" and "may probably be attributed", providing illustrations of a self-winding watch (often not the Leroy watch) with the unconditional statement "made by Abraham-Louis Perrelet". As far as everyone was concerned, the origin of these watches had been decided unequivocally.

Until 1993. In that year, forty-one years after Chapuis and Jaquet's book was first published, Joseph Flores rediscovered the 1778 report and realised that it was of great significance, especially because it accurately describes the Leroy watch and suggests this type of mechanism was invented by Sarton and not Perrelet. Because Joseph Flores cannot read English, like many others he did not know that an English translation of the report had been published in 1956. But unlike the few who had read it, he did not ignore it.

Since then Joseph Flores has studied and written extensively on the origins of selfwinding watches, including several articles in journals, articles in English and French on the internet, and a book, *Perpétuelles à Roue de Rencontre*, which has appeared in two editions in 2001 and 2009. The core of his work has been the report describing the selfwinding watch presented to the academy by Hubert Sarton.

For the next twenty years (to 2013), the reaction to the work of Flores has been mixed.

Most people have simply ignored it, sticking to the "fact" that Perrelet had invented the rotor mechanism. And a few have changed their opinions and now believe Sarton was the inventor.

Some people, realising that the report of 1778 cannot be ignored, suggested that Sarton must have lied; he got a watch made by Perrelet and submitted it to the Paris Académie as his own work. But there is no evidence to indicate that Sarton might have been dishonest, and accusing someone of blatant cheating must be done with great care. This has led to a few compromise suggestions, in which Perrelet was the inventor but Sarton modified his design in some way. No matter how, nearly everyone explained the report so that Perrelet retained his position as the original inventor of the self-winding watch, and in particular the rotor mechanism.

#### Why?

There were five different designs for self-winding mechanisms, all of which appear to have been developed before 1780. Might not Perrelet have invented one of the other four? We can only assume the obsession with this one mechanism is because it forms the basis of the modern wristwatch and so has a special importance compared to the other mechanisms.

And it was an obsession. In 1952 Chapuis and Jaquet provided photographs of and information about the other designs. But, other than an excessive coverage of Breguet's later work, they make no attempt to explain the role of these mechanisms in the history of self-winding watches. They analysed evidence and created an historical context for only one watch, the Leroy rotor watch. And this has continued for the last sixty years. No one has seriously examined the other four designs.

The probable reason is that three of the designs are clearly associated with the names Breguet and Recordon, and it seems everyone is happy to attribute them to these people without any investigation. And no one knows who invented the fourth design, and it seems no one cares. So long as Perrelet invented the rotor watch everyone was happy!

Finally, in 2012, the third book on self-winding watches was released: *The Self-Winding Watch*, 18th - 21st Century by Jean-Claude Sabrier.

With regard to the early history, Sabrier presents some, but not all, of the evidence put forward by Chapuis and Jaquet and then dogmatically states that Perrelet invented the rotor mechanism, without any attempt to give reasons. And, like others, he presents photographs of the other four designs without any attempt to integrate them into the history, being satisfied with just Perrelet and the rotor mechanism.

Sabrier resolves the problem of Sarton by two obvious deceptions.

First, he simply ignores the 1778 report to the Paris academy. It is not mentioned in his book, and anyone who has not read other books and articles can be forgiven if they believed it does not exist! This omission is not acceptable.

Second, Sabrier deliberately suggests Sarton was not capable of making the Leroy watch, or any other watches, and he includes a document describing Sarton as a merchant jeweller to support this view. But he ignores Sarton's apprenticeship to a clock *and* watch maker, and a testimonial letter stating that Sarton had designed a watch, which is in a document that Sabrier must have read.

### 1: Prelude

Thus Sarton is erased from history by a blatant distortion of history.

Sabrier's failure to analyse anything comes to a surprising conclusion late in his book. Suddenly, completely out of context, he mentions a previously unknown document that states that Joseph Tlusios invented a self-winding watch in 1775, two years before the earliest mention of Perrelet. And he goes on to mention the invention of a self-winding watch by Joseph Gallmayr in 1777. But apparently these people do not deserve any consideration and Sabrier ignores them.

Unfortunately, it is likely that Sabrier's book will become the "bible" on the subject. It seems many people agree that:

The book can be considered as the authoritative successor of the History of the Self-Winding Watch, which was published more than sixty years ago by Eugène Jaquet and Alfred Chapuis.

Sabrier is an authority, not in the sense of someone who is an accepted source of wisdom, but rather in the sense of someone who expects submission to his views.

Or I should say, submission to the views of Chapuis and Jaquet, because everyone, including Sabrier, has relied on their seminal book.

Which is unfortunate, because Chapuis and Jaquet were dishonest. They concluded that Perrelet must have made the Leroy watch, and so he must have invented the rotor mechanism, on the basis of what can only be called a lie. (This is not an accusation, but a statement of fact, as will be explained in Section 14.4, page 157.)

How could two competent historians do this? We do not know, but a likely explanation is that they reached a point where they had no choice. It seems probable that the discovery of the Leroy watch was the trigger for writing the book. As there is a document stating that Perrelet invented a self-winding watch, and the Leroy watch appears to have been made in Neuchâtel, it was a simple deduction to assume Perrelet made the watch. All that was needed was to explain it.

But when Chapuis and Jaquet wrote the book, they discovered there was nothing in the evidence to link the unsigned watch to Perrelet, and their theory was on the verge of collapse. So they invented a link. They made a factual statement, even though they knew there was absolutely no evidence on which to base it, and their "fact" was nothing more than a contrived fantasy. In reality there was nothing to show Perrelet had invented the rotor mechanism. And sixty-one years later, in 2013, there is still nothing.

Of course, Chapuis and Jaquet had not heard of Sarton and did not know the 1778 report existed. So they probably thought that a little lie would be accepted. And it was accepted, as it seems no one over the last sixty years has noticed it. But the rediscovery of the 1778 report and the very clear indication that it was Sarton, and not Perrelet, who invented the rotor watch, has changed a little lie into a very serious act of dishonesty.

As a result, the early history of self-winding watches is in a mess. All we have is a myth, that Perrelet invented the rotor mechanism, and a number of very interesting documents which have not been studied seriously.

## **1.2: The Structure of the Book**

This book has been written roughly in the order in which I studied the subject. But that is not necessarily the best way to read it. So I recommend that after you have read Chapter 2 you skip to Chapter 13, page 147, and return to the earlier chapters as necessary.

During the writing of this book, three things became apparent.

First, it is not possible to examine any individual maker or watch design in isolation. The available evidence covers events over seven years, from 1773 to 1779, during which time it is likely that many interactions took place. And what we know is incomplete, ambiguous and even contradictory.

Second, the five different designs of self-winding mechanism must be understood, because some conclusions can be drawn from them and the likely order in which they were created. Also, it is too easy to propose explanations for events that turn out to be wrong because they contradict the mechanisms of the known designs. Only understanding these designs will enable us to avoid such traps.

The consequence is that the evidence cannot be successfully analysed and interpreted until *all of it* has been assimilated.

Third, it is essential that the evidence is carefully studied and hypotheses developed to explain it. To some extent other writers have forced this on me. Their presentation of opinions as facts makes it necessary that I examine their views and justify my interpretations by rigorous analysis.

To reflect these points, this book is written in four parts.

The first part, chapter 2, is a summary of the conclusions reached in the third and fourth parts. It is included as a guide to the reader.

The second part, Chapters 3 to 12, presents the available, relevant evidence, without any attempt to analyse it. The evidence, which is in approximately chronological order, has been grouped by the names of the main people referred to in it. This arrangement is the most convenient, but the reader should not assume that this implies any particular interpretation.

The third part, Chapters 13 to 17, begins with a discussion of the methodology used to interpret the evidence. Then, for reasons that will become apparent, the roles of Abram Louys Perrelet and Hubert Sarton are examined, by analysing the hypotheses that have been developed and the conclusions that can be drawn from them.

Finally, the fourth part, Chapters 18 and 19, examines the other evidence chronologically, starting from 1773. This approach is necessary because the documents describe events which occurred in only four years, 1776 to 1779, and the dates, which may only differ by a few months, are very important.

Although I have been careful to state my view of historical research here, I feel it is necessary to stress that:

The following interpretations and conclusions are based on the evidence available to me at the time of writing.

### 1: Prelude

So the reader must realise that future discoveries of documents and/or watches could significantly alter the way in which events are interpreted.

The following interpretation and conclusions are, I believe, the most probable explanation of events. They are most certainly not the only possible interpretation, but I believe other interpretations are less likely.

## 1.3: The Concept of a Self-Winding Mechanism

It is necessary that we clearly distinguish two concepts, those of self-winding and keyless mechanisms. So I define:

A keyless mechanism winds a watch when the owner of the watch decides to perform a specific task.

There are two features of such a mechanism. First, winding only occurs at a particular time, when the owner decides to wind the watch; the owner must make a decision. Second, some particular action must be performed.

There are many different keyless mechanisms and the task to be performed varies: Turning a crown, rotating a bezel, opening and closing a cover, etc. And if the task is not performed regularly the watch will stop.

In contrast:

A self-winding mechanism winds a watch without the owner performing any specific task.

The only requirement for a self-winding watch to work is that it is carried on the person, and carrying a watch is not a task, it is an inherent function; if it is not carried it becomes a small clock. And so winding can take place at any time, without the owner being aware. Importantly, the owner does not need to make a decision to wind the watch.

It is also necessary to clearly distinguish which parts of a watch comprise the self-winding mechanism:

A self-winding mechanism consists of all those parts that can be removed from a watch and the watch will still function correctly as a key-wound watch.

## 1.4: Four General Principles and Some Terms

Compared to other complications, such as repeaters, self-winding mechanisms are quite simple. All the watches that will be considered in this book have three basic features:

First, the self-winding mechanism consists of a pivoted weight, activated by the motion of the wearer of the watch, and a means of converting the movement of that weight into a unidirectional rotation to wind the mainspring.

Second, there must be a mechanism to prevent over-winding, which would necessarily result in the breakage of one or more parts.

And third, the self-winding mechanism cannot interfere with the running of the watch. That is, the watch must run satisfactorily whether it is being wound or not.

The obvious method for classifying self-winding mechanisms is by the weight, and there are three visually distinct forms in the period we are considering:

(a) Rotor mechanisms, Figure 1-1. These have a weight, pivoting in the center of the movement, which is capable of turning through 360°. At the time of writing, only five rotor watches have been found and all are technically identical.



Figure 1-1

Figure 1-2

- (b) Center-weight mechanisms, Figure 1-2. These have a weight pivoting in the center of the movement that can only turn through about 120°. The weight is held horizontal by an *equilibrium spring*. At the time of writing, only six center-weight watches have been found and all are technically identical.
- (c) Side-weight mechanisms, Figure 1-3. These have a weight at one end of a horizontal arm which runs across the movement and pivots on the side opposite to the weight. The weight is held horizontally by a small equilibrium spring, and it can only move through an arc of about 40° between banking springs or the sides of the case.

There are many side-weight mechanisms and many variations in their design but, in the period of concern to us, all have the above characteristics.



Figure 1-3

A subtler, but very important method of classifying self-winding watches is by the escapement:

(a) Verge escapement. This escapement was by far the most common at the time. It must be remembered that the rate of a verge escapement varies significantly with the motive power from the mainspring, and this creates serious problems in the design of self-winding mechanisms. In particular, a fusee is essential unless there is some special method to equalise power, as in the watches described in Section 9.3, page 105.

### 1: Prelude

(b) *Cylinder and virgule escapements*. To some extent these escapements are self-regulating, and so they can be made with going barrels. The consequence is a significant simplification of the design the self-winding mechanism.

By classifying the designs by both the weight and the escapement, there are five distinct mechanisms to be considered:

- (a) *Rotor mechanism*: Rotor weight with fusee and verge escapement (Section 7.3, page 62).
- (b) *Center-weight mechanism*: Center-weight with going barrel and either a cylinder or virgule escapement (Chapter 11, page 123).
- (c) *Side-weight mechanism with fusee*: Side-weight with fusee and verge escapement (Section 8.2, page 90).
- (d) *Side-weight mechanism with going barrel*: Side-weight with going barrel and either a cylinder or virgule escapement (Sections 8.2, page 87, and 9.4, page 116).
- (e) *Side-weight mechanism with barrel remontoir*: Side-weight with barrel remontoir and verge escapement (Section 9.3, page 105).

One error made by Chapuis & Jaquet (1952 and 1956), which has been repeated by most later writers, is that they concluded that a single person, Abraham Louis Perrelet, designed *the* self-winding watch. But as there are five designs there is nothing to preclude five different designers.

## **1.5: Clockwise and Anti-clockwise Motion**

Throughout this book we have to discuss the rotation of wheels and pinions, and it is necessary to use the terms *clockwise* and *anti-clockwise*. But these are *relative* to the view of the watch. For example, when seen from behind, looking through a watch, the hands turn anti-clockwise.

This reversal can be very confusing, especially when a diagram has asymmetrical parts such as clicks. A diagram may appear to be correct when it is not. And an apparently incorrect diagram may be correct, but viewed from the opposite side of the watch. This confusion is common, and diagrams frequently show clicks drawn incorrectly.

To overcome these problems, unless we *explicitly* state otherwise, *all drawings will be views from the back of the watch*, the top-plate side, as opposed to the front, dial side.

From this perspective, when the watch is running:

- (a) The second (center) wheel of the train, with the minute hand, rotates anticlockwise.
- (b) In a fusee watch, when the watch runs the fusee and the first wheel under it rotate clockwise. And when the watch is wound the fusee turns anti-clockwise.
- (c) In a going barrel watch, when the watch runs the barrel and attached first wheel rotate clockwise. And when the watch is wound the barrel arbor turns clockwise.

## **1.6: Acknowledgements**

First, this book could not have been written without the help of Joseph Flores.

Joseph has allowed me to include translations of his work on self-winding mechanisms, and most of the descriptions in Chapters 7, 8, 9 and 11 are based on his articles. In addition, he provided many of the photographs and diagrams in this book. And in our extensive communications Joseph has made penetrating suggestions and asked many important questions. As a result, although not obvious, parts of the book were changed because of the insights he gave me.

It is not an exaggeration to say that without him this book would not have been written. I am deeply indebted to this remarkable person and feel privileged to be his friend.


Second, Heinz Mundschau has contributed substantially to the study of Germanic makers, providing translations of obscure German and insights into these people.

Third, in many emails and several telephone conversations, Philip Poniz raised important points about the development of self-winding watches that have influenced me. He has also helped by providing some documents.

Also, I must thank the following people (in alphabetical order) who have provided photographs of watches and other information:

George Daniels; Brandon and Larry Kordower, USA; Jean-Michel Piguet, Conservateur adjoint, Musée international d'horlogerie, La Chaux-de-Fonds, Switzerland; Gilles Robert, CEO Robert & Fils, Geneve, Switzerland; Marlène Rufenacht, Archiviste-Documentaliste, Musée d'horlogerie, Le Locle, Switzerland; and Marco Stella.

Finally, the decorative illustrations in this book are reproduced from Dubois (1849).





## 2: A Credible History

This chapter provides a summary of my conclusions in the form of a compact history. To avoid excessive use of words such as "probably" and "it is likely", I have written it as a factual story. But it must be remembered that this is my interpretation of the evidence, based on what I believe to be the most likely explanation of the events spanning a mere seven years, 1773 to 1779.

It all began near the end of 1773 when a newspaper report stated that Joseph Tlustos had invented a watch that did not need to be wound. Unfortunately his idea was based on the myth of perpetual motion and it was not a practical solution to the problem of self-winding watches.

This claim was ignored until Tlustos repeated it in late 1775. Then news of it reached Abram Louys Perrelet in Le Locle. He became interested in the possibility of such watches and, at the end of 1775 or the beginning of 1776, he made the first practical self-winding watch. It used a side-weight with a going barrel, and it probably had a cylinder escapement.

Joseph Gallmayr also heard of this invention, and in 1776 claimed to have made one. But either he purchased a watch from Perrelet or, more likely, he pretended to have one.

News of Perrelet's work spread throughout Europe and two other watchmakers became interested.

In 1777 Abraham-Louis Breguet in Paris heard of Perrelet's side-weight watch. He became fascinated with the idea but, because he lacked experience, his first attempts were to design watches with a verge escapement. This led him to make a self-winding mechanism with a barrel remontoir. Although a successful design, it was too complex and expensive for it to be manufactured and sold.

Hubert Sarton in Liège also took up the challenge, and in 1777 he designed the rotor mechanism. Being primarily a clockmaker, he had several watches made for him and started selling them in 1778. Towards the end of 1778, Sarton sent a watch to the Paris Académie Royale des Sciences and a report was written which gave a detailed description of the mechanism.

So, by the end of 1777 four of the five known designs had been created. And a small number of people in Neuchâtel were making side-weight watches based on Perrelet's design.

Towards the end of 1778 the 22-year-old Louis Recordon left Geneva to travel to London. To help pay for his journey, he stopped in the Neuchâtel mountains and worked with a watchmaker who was making self-winding watches to Perrelet's design. Seeing the possibility of selling these watches in London, Recordon copied the design and took it with him.

## 2: A Credible History

Louis Recordon then stopped in Paris, where he met Abraham-Louis Breguet. He showed Breguet the watch design and talked about his intention to make such watches when he got to London. Breguet immediately realised the importance of a going barrel and struck a deal with Recordon. He would make self-winding watches in Paris and Recordon could make them in London. And, if all went well, Recordon could become Breguet's agent in that city. As part of the arrangement, Breguet gave Recordon his design using a verge escapement with a fusee.

At the beginning of 1779, Breguet studied and improved the side-weight design and began making them. These watches provided him with contacts amongst royalty and the wealthy, which formed the basis for his future work.

When Recordon arrived in London he arranged with Perkins and Spencer to make selfwinding watches for him. And he started the process of taking out a patent to protect the designs and, more importantly, to give him exclusive rights to make them.

Finally, and also in 1779, an unknown watchmaker saw watches with Perrelet's side-weight mechanism and Sarton's rotor mechanism. Realising the advantages and disadvantages of each type, he took the best features of both and combined them in the center-weight mechanism.

By the end of 1779 all five known mechanisms had been created. From this point on the emphasis shifted from developing new ideas to manufacture. Of the five designs that had been created, only one survived, the side-weight mechanism with a going barrel. And it was refined and manufactured in Switzerland, France and London.

Although a few self-winding watches were made from then on, and a few patents taken out, for more than one hundred years these watches were rare, until the advent of the wrist watch.

## I recommend you now skip to Chapter 13, page 147, and return to the earlier chapters as necessary.



## **3: Early Watches Before** 1773

## 3.1: Before 1750

Chapuis & Jaquet (1952 and 1956, Chapter 1) canvas the evidence for self-winding watches being designed prior to 1770.

The earliest concrete proposal, using respiration to wind a watch, appears in the 1651 enlarged second edition of a book by Daniel Schwenter, published after his death in 1636 (Chapuis & Jaquet, 1952, pages 17-20; 1956, pages 19-22). But there is no name of the maker and no details of the mechanism. We think that Chapuis and Jaquet quite rightly dismiss this (1956, page 21):

... we can assume that the idea or experiment ... was a novelty, and not a genuine attempt to bring any practical solution to the problem of self-winding.

Anyway, this description is irrelevant, because we are concerned with watches where the self-winding mechanism is contained completely within the watch.

The second early reference appears in Moinet's manuscript of Breguet's notes, Figures 3-1 and 3-2 (Chapuis & Jaquet, 1952, page 22; 1956, page 24).

En 16 .... Le A. Pere (\*) ..... imagina une montre qu'il appela perpituelle. rasqu'elle devait de runo ater uniquement au moyen d'une matte mobiles dus prendue la boite x que les neuts » Du corps mettaint in agitation longe in marchait.

Figure 3-1

The translation of this (inserting the marginal addition) is:

In 16 ... the Reverend Father ...... wanting at the same time to remedy all these disadvantages, imagined a watch which he called perpetual because it was wound up only by means of a mobile weight suspended in the case by a horizontal arm that the vertical movements of the body would put in agitation when one walked.

(\*) voulant similier à la fois à lous us . inconvenient, imagine

Figure 3-2

For some reason unknown to us, Chapuis and Jaquet ask, "Who then was this Reverend Father N...?" However, the initial "N" does not appear in the manuscript, the letter before "Père" is clearly "R" (Révérend) from its context.

However, there are apparently two copies of Moinet's manuscript, the second (reproduced by Sabrier, 2012, page 13) being different, Figures 3-3 and 3-4.

In the English translation, Sabrier (2012, page 14) writes:

#### 3: Early Watches Before 1773

Breguet states: In 16... the Reverend Father ... invented a watch that he called perpetual because it was wound only by means of a mobile weight suspended within the case by a horizontal arm ...

voulant Mayer De Surmonter as difficultés , noumes en fiz \* notre montre à masse que nous avous aussi expétuelle, par a que de le possesseus de cette piece la porte

Figure 3-3

\* Corigine de cette Invention du dese incruse ni us Figure 3-4

But this is a translation of Figures 3-1 and 3-2 and *not* of Figures 3-3 and 3-4! Actually, the text of Figure 3-3 reads:

Wanting to try to overcome these difficulties, we imagined in C17....\* our watch with weight that we also named perpetual, ...

So it seems likely that Sabrier took the text from Chapuis and Jaquet without realising the differences between the two original documents.

The symbol before "17..." is ambiguous and it could be "C" for *circa* or a parenthesis. Unfortunately, inserting the marginal note, *the origin of this invention of Father* .... *These disadvantages* ....., is problematic.

Neither Chapuis & Jaquet nor Sabrier provide any information that would enable us to determine which document was written first, but we think they have been given here in correct order, the original and a rewriting of it.

Chapuis & Jaquet (1952, pages 16 and 20; 1956, pages 18, 22 and 23) note that Breguet's statement (that a self-winding watch was designed in the 17th century) was repeated later by Dubois (1849, page 343), Saunier and Borsendorff.

Recently Pons (2012a) has stated that a document written by Breguet has been discovered which refers to "P Thuelle" and states that this person is Pierre Thuelle, born 1602 died 1662, a French ecclesiastic "passionate about horology and inventor of various mechanical devices concerning watches and clocks" (Pons, 2012b; this entry has been deleted). However this is a fictional character who was created as an April Fool's Day joke.

Somewhat later, the Gentleman's Magazine for March 1748 (Gentleman's Magazine, 1748, pages 108-109; Wood, 1866, page 322) reported on the inventions of the Marquis of Worcester that included:

A watch to go constantly, and yet needs no other winding from the first setting on the cord or chain, unless it be broken, requiring no other care from one than to be now and then consulted with, concerning the hour of the day or night; and if it be laid by a week together it will not err much, but the oftener looked upon, the more exact it shows the time of the day or night.

It is clear that this is an eight-day watch to be wound by opening and closing the cover of a hunter case, and so it is a *keyless mechanism* and not a self-winding mechanism (see Section 1.3, page 6). The remark about rates is curious. It suggests that the watch may have had a going barrel; in which case, as it almost certainly would have had a verge escapement, its accuracy would have been poor. Considering that some of the other "inventions" of the Marquis are fanciful, it is probable that he did not have such a watch made for him and this was most likely an idea rather than a design.

The same magazine for the next year (Gentleman's Magazine, 1749, pages 100-101) included the following letter:

Mr Urban.

Winding up my watch put me upon thinking how useful it would be, could it be so contrived as to go without wanting to be wound at all, which, I think, might be called perpetual motion. A thought struck into my head, that if the chain, instead of going several times round the wheels, could be made in such a manner as to let it off the barrel to the other wheel, and return again (like a jack-chain) to the barrel that holds the spring, it might go perpetually. To effect this, I think, the barrel and the other large wheel might be made with a kind of groove with small holes to receive the chain, which I suppose might be made every link with a sort of spike to go into each small hole of the barrel and other wheel, so as to cast in and let out as it goes round; which spikes I apprehend would hold it fast, and answer the same end of the chain's being fasten'd at one end into the barrel being as they are now; and the force of the spring would keep it going.

If this hint should excite any of your correspondents to try experiments for a thing so much wanted, it may be the means of some improvement, which would be a great pleasure to Your constant reader De. co.

The absurdity of this suggestion is obvious.

In contrast, the Gentleman's Magazine published some good pieces on horology, such as a description of an escapement by Lepaute (1754) and a discussion of inverted fusees by Le Roy (1766). So perhaps the two comments on self-winding watches indicate a lack of serious interest in the subject at that time?

Then in 1779 the *Münchner Intelligenzblatt* (Munich, 1779, pages 273-276) published a list of the works of Joseph Gallmayr, apparently written by him, although his name does not appear. The first 14 entries are dated, from 1744 to 1765, but the remaining 15 entries, including mention of a self-winding watch, are not dated.

Although Gallmayr will be discussed later, one entry in this list relates to a design earlier than 1770, Figure 3-5.

In the year 1746, for his highness, the Elector, I made a pair of shoes, in one heel a watch, and in the second a carillon with seven bells. And every 15 steps a melody was played and at the same time the watch in the first heel rewound itself, going for 24 hours.

2) Jin Jahre 1746. Sr. Churft. Durcht, hab ich ein paar Schuhe gemacht, in einem Schuhsteckel eine Uhr, in dem zweyten eine Carilion, wo sich 7 Glocken in dem zweyten Steckel befunden, und alle 15 Tritt von sich selbst auf den Glocken ein Stückl gemacht, und auch die Uhr im ersten Steckl mit 15 Tritt sich selbst aufgezohen, welche 24 Stund gegangen.

Figure 3-5

### 3: Early Watches Before 1773

This watch does not fit the definition of a self-winding watch given earlier and, like Marquis of Worcester's watch, it is best described as a keyless mechanism.

Given this dearth of concrete evidence, documents or artefacts, it is reasonable to assume any attempts before 1770 were unsuccessful, and it is likely that Breguet was mistaken. So there is little point considering this early period unless new information comes to light in the future.

Finally, because many pedometers use a weight similar to that used in side-weight selfwinding watches, we might expect to find some interesting information in that field.

Chapuis & Jaquet (1952, Chapter 7; 1956, Chapter 8) have studied pedometers, but they fail to provide any satisfactory evidence for them prior to 1780. Live Strong (2009) states that:

According to Stephen Inwood's biography, "The Man Who Knew Too Much: The Inventive Life of Robert Hooke, 1635-1703", Hooke invented the pedometer in 1674 as an aid to mapmakers.

However, this would have used a cord connecting the pedometer to a boot or other clothing to count steps, rather than an internal weight. This is confirmed by the 1778 report, examined in Chapter 7, which states that:

This watch goes constantly without being wound, not by an effect similar to that by which an odometer marks the way, that is by the action of the knee when one walks, but only by the effect of a brass weight or a type of clapper ...

Most sites (probably incorrectly) attribute the invention of the pedometer to Thomas Jefferson circa 1785, which is too late. As is Sarton's invention of an *autograph chronometer* in 1816 (Hognoul, 1822, pages 20-21; 2012, page 11); although the vague description suggests it might have had a fully enclosed mechanism.

Consequently, this area of investigation has yielded nothing useful.

As we will not be revisiting this period, a few comments may be permitted.

Prior to the development of the balance spring, watches were little more than expensive toys, of more use as status symbols than of use for knowing the time. Consequently, hidden complications, which added nothing to the appearance of the watch would not have been popular, and is is unlikely that any serious attempt to develop a self-winding watch occurred that early.

From about 1665 onwards, the radical change brought about by the balance spring led to serious research to improve timekeeping and eventually the creation of new escapements. However, we will see that the design of self-winding watches with verge escapements is very difficult, and was solved by only a few superior makers using complex, sophisticated designs. And so it remains unlikely that anyone would have attempted to add this feature to a watch.

Indeed, what happened in the 1770s can be seen as a consequence of the development of watches with going barrels.

## 3.2: A 1750 Watch

In addition to repeating Breguet's claim for a 17th century design, Dubois (1849, page 343) also suggests such watches were made in Vienna:

To [Breguet] we owe the watches with weights, which wind themselves by the effect of the small jerks they experience while carrying them. We know that watches known as perpetual watches were made in the seventeenth century, and a French ecclesiastic and a watchmaker from Vienna disputed this invention, but the mechanism in these machines was so defective and produced so little effect, that the perpetual watches of the early inventors were soon considered at most as toys to satisfy public curiosity. (See also Chapuis & Jaquet, 1952, page 24; 1956, page 26).

One source, not mentioned by either Chapuis & Jaquet or Sabrier, is Salomons (1921). He wrote (page 14):

It has been stated that in the year 1780 Recordon patented a self-winder ... and it is not known whether Breguet made his first one before or after that date, but it is certain that neither of these makers invented the principle, for I possess a watch made in Vienna a great deal older than either ... The watch does not bear the name of the maker.

And later (page 62) he notes:

... the old "perpetuelle" made in Vienna, probably about 1750, ... goes to prove that neither Breguet nor Recordon were the inventors of the pedometer watch.

He also provided two photographs of the watch, reproduced here in Figures 3-6 and 3-7 (Salomons, 1921 page 209).




Figure 3-6

### 3: Early Watches Before 1773


However, it seems that Salomons got his facts wrong. The watch reappeared in an exhibition at the Meyer Memorial Institution, Jerusalem (Daniels and Markarian, 1980, page 116). However, it was then listed as "Switzerland c. 1780"; it had moved many miles across Europe and become 30 years younger!

In addition, Daniels and Markarian provide some information about it:

Lever escapement, plain balance with spiral spring and regulator, the movement wound by a circular lead weight constrained by buffer springs and automatically locked when the mainspring is fully wound.

Assuming the watch is in original condition, the important point is the lever escapement, which cannot have been used in 1750 because it was not invented until about 1759 and was largely ignored until the 1780s. Even the date "c. 1780" is probably too early. So, sad to say, this watch can no longer be used as evidence for pre 1770s self-winding watches.

However, the move to Switzerland may be misleading. It is probable that Daniels and Markarian based their opinion on the style of the movement and allocated its *manufacture* to Switzerland. But although saying the watch was "made in Vienna", Salomons might be referring to where it came from, and its maker in the sense of retailer. And so it could be evidence for an Austrian "maker".



## 4: German and Austrian Makers

## 4.1: A Few Hints

Chapuis and Jaquet were aware of three vague indications that self-winding watches may have been made in Germany. First, Ferdinand Berthoud (1802, volume 2, pages 172-173) wrote:

This remontoir watch, invented in Germany, was brought to France around 1780: one saw it in the hands of the late duke of Orleans, and its mechanism was made known. A skilful artist in Paris, Mr Breguet, by adopting this kind of winder, was able to perfect it so that it ensured its effects perfectly. He successfully made a large number of these self-winding watches.

The principle that is used as a basis for this winder is the vertical agitation that the watch receives when it is carried. The author of the invention used a weight fixed horizontally at the end of a lever placed on the small plate of the watch: it is this weight that, by its inertia, becomes the secondary engine that winds the mainspring of the watch.

Second, Moinet (1853, Volume 2, page 507) refers to the perpetual watch as a German invention:

For example, there are pieces known as 'perpetuals' or 'with weight', which wind themselves by carrying them, provided that one does not leave them on the hook for more than two and sometimes three days. This German invention, imitated in France, contains a heavy weight of platinum in the shape of a crescent, set at the end of a horizontal lever balanced at its center of movement by a small spring in a special barrel, which enables it to oscillate from top to bottom by the least movement given to the case, and even by only the breathing of the person who carries it; ... fifteen minutes of agitation or walking is enough for the driving force to be fully wound. ...

The rest of the description confirms that Moinet is referring to the style of self-winding watch made by Breguet. As Moinet's book extensively quotes the work of Berthoud, this is probably just a repetition of the above information, and so adds nothing to our knowledge.

And finally Chapuis & Jaquet (1952, page 24; 1956, page 26) state that:

Towards the middle of the XIXth century, the late Edward Brown, head of the firm of Breguet ... mentioned that a Nuremberg watchmaker had been the inventor of a perpetual watch, but added no further particulars to this statement.

As there are no names and only Berthoud provides a date, it is impossible to place these remarks in context.

## 4.2: Joseph Tlustos

Sabrier (2012, page 205) states that in 1775:

In the Leipzig newsletters one learns that Joseph Tlusios, watchmaker-mechanic to the Kaiser and the Court, had invented a new type of striking watch that was the same size and shape as ordinary watches, and whose principal advantage lay in the fact that it never needed to be wound. The dial indicates the hours and minutes and the watch will continue to run as long as it is not left immobile. It must be worn at least one hour every three days to wind itself through the ordinary bodily motions. The owner of such a watch benefits from two further advantages: the first is it does not stop running during winding and is much more regular than other watches; the second is the elimination of the common problem of the chain breaking. The watch is protected from dust due to the fact that it is very difficult to open.

This report, which is two years earlier than any other documents known at the time, is obviously very important. However, Sabrier fails to provide the name of the source let alone a facsimile of it. It is described as "Leipzig newsletters" in the English edition and "Feuilles de Nouvelles de Leipzig" in the French edition of his book. Despite contacting him several times, Sabrier has not revealed his source.

After some work, I located two possible sources. The first is in the *Wienerisches Diarium*, 8 May 1773 (Vienna, 1773, pages 23-24), Figure 4-1, which was located using ANNO (2013); also see Watkins (2013a, 2013b). This is the earliest document describing self-winding watches that has been found.

Der kaiserl. kön. Hofmechanikus, Hr. Joseph Tlustos, hat eine ganz neue und besondere Gattung von Sackuhren erfunden. An Gestalt und Größe gleichen sie den gewöhnlichen Uhren; sie zeigen Stunden und Minuten. Der vorzügliche Werth einer solchen Uhr aber bestehet darinnen, daß sie niemals aufgezogen werden darf, und ununterbrochen fortgehet, mit dem einzigen Vorbehalte, daß solche nicht immer ohne Bewegung liegen kann, sondern in drey Tagen, wenigstens eine Stunde, getragen werden

## Rachricht.

Der laiferl. königl. Dofmechanicus Dr. Joseph Zlustos hat eine ganz neue und besondere Gattung von Sackuhren erfunden. An Gestalt und Größe gleichen sie denen gewöhnlichen Uhren ; sie zeigen Stunden und Minuten ; der vorzügliche Werth einer solchen Uhr aber bestehet darimnen : daß sie niemals aufgezogen werden darf, und ununterbrochen fortgehet, mit dem einzigen Vorbehalt, daß solche nicht immer ohne Bewegung liegen kann, sondern in drey Tagen wenigstens eine Stunde getragen werden muß, weil das Runftstud dieser Uhr sich von selbst aufzuziehen, durch die natürliche Bewegung des Körz pers geschietet.

Aus diefem Vorzug entspringen noch zween besonder re Vortheile für den Besiger einer solchen Uhr, denn eines Theils ist der Gang, der durch das Aufziehen nicht unterbrochen wird, viel richtiger, als den den gewöhnlichen Uhren, andern Theils ist man sicher, die Kette nicht zu zersprengen, welches sonst sein eicht und oft geschichet, und besonders auf Reisen sein bei der Beschichet, folglich ist flar, daß diese neu erfundene beständig in ihrer Volltommenheit bleibet. Durch einen auf dem Zisterblat unter dem Zeiger angebrachten Stern kann die frühere oder spätere Richtung, nach der Horizontallage eines jeden Landes, genau geschehen.

Der Preiß einer folchen Uhr, famt einem goldenen Behäuß ist, ohne Stundenwiederholung, hundert Dukaten; eine dergleichen Repetiruhr aber kostet 2000. Dukaten. Die auswärtigen Herren Liebhaber können sich deshalben an das Wechselhaus des Herrn Baron Fries und Compagnon wenden.

Figure 4-1

muβ, weil das Kunststück dieser Uhr, sich von selbst aufzuziehen, durch die natürliche Bewegung des Körpers geschiehet.

Aus diesem Vorzuge entspringen noch zween besondere Vortheile für den Besitzer einer solchen Uhr, denn eines theils ist der Gang, der durch das Aufziehen nicht unterbrochen wird, viel richtiger, als bey den gewöhnlichen Uhren, andern theils ist man sicher, die Kette nicht zu zersprengen, welches sonst sehr leicht und oft geschiehet, und besonders auf Reisen sehr beschwerlich ist; folglich ist klar, daß diese neuerfundene beständig in ihrer Vollkommenheit bleibet. Durch einen auf dem Zifferblatte, unter dem Zeiger, angebrachten Stern kann die frühere oder spätere Richtung, nach der Horizontallage eines jeden Landes, genau geschehen.

Der Preis einer solchen Uhr, sammt einem goldenen Gehäuse, ist, ohne Stundenwiederholung, 100 Ducten; eine dergleichen Repetiruhr aber kostet 200 Dukaten. Die auswärtigen Liebhaber können sich deßhalben an das Wechselhaus des Herrn Baron Fries und Comp. wenden. (Transcript by Heinz Mundschau, 2012-2013.)

The second, which is identical except for a few very minor changes, is in the *Churbaierische Intelligenzblatt*, September 1775 (Munich, 1775, page 340), Figure 4-2; this was found using Bavarica (2013). But these documents were published in Vienna and Munich, not Leipzig as Sabrier states.

In English, these reports state:

The mechanic accredited by the imperial and royal court, Joseph Tlustos has invented a completely new kind of pocket-watch. Concerning their form and dimensions they look like common watches; they indicate hours and minutes. But the great advantage of such a watch consists in the fact that it is not wound, and that it works continuously provided that it does not always lie somewhere but it must be carried for a minimum of one hour during three days, because the specialty of this watch is in fact the self-winding by the corporal movements [of the owner].

These advantages have two other agreeable aspects for the owner of such a watch, because firstly the movement is not interrupted by the

#### Viene Erfindungen.

d) Der faiferl. ton. hofmechanicus, fr. Jofeph Lluftos, bat eine gang neue und bes fonbere Battung bon Gadubren erfunden. Un Geftalt und Broße gleichen fie Den gewöhne lichen Uhren ; fie jeigen Stunden und Dinus ten. Der vorzügliche Berth einer folchen Ubr aber bestehet barinnen, baf fie niemals aufges togen werben barf, und ununterbrochen forts gebet , mit bem einzigen Borbehalte , baß fols de nicht immer ohne Bewegung liegen fann, fonbern in bren Lagen, wenigftens eine Stuns be, getragen werden muß, weil bas Runfts fluct Diefer Ubr , fich von felbft aufzuzieben , burch Die natürliche Bewegung bes Rorpers gefchiebet. Aus Diefem Borguge entfpringen noch zween befondere Bortbeile fir ben Befis per einer folchen Ubr , benn eines theils ift ber Gang, ber burch bas Aufgieben nicht uns terbrochen wird , biel richtiger , als ben ben gemöhnlichen Uhren , andern theils ift man ficher, bie Rette nicht ju gerfprengen, meldes fonft febr leicht und oft gefchiebet , und befons bers auf Reifen febr befchmerlich ift ; folglich ift flar , baß biefe neuerfundene beftanbig in ibrer Dollfommenbeit bleibet. Durch einen auf bem Bifferblatte , unter bent Beiger , ans gebrachten Stern tann Die frubere ober fpatere Richtung, nach ber horizontallage eines jeben Landes, genau gefcheben. Der Preis einer folchen libr , fammt einem golbenen Bebaufe, ift , ohne Stundenwiederholung , 100 Ducas ten ; eine bergleichen Repetiruhr aber foftet 200 Ducaten. Die auswartigen Liebhaber fonnen fich Deghalben an bas 2Bechfelhaus Des herrn Baron Fries und Comp. wenden.

Figure 4-2

#### 4: German and Austrian Makers

winding and thus is more correct than common watches, and secondly the chain cannot be broken, a fact which otherwise happens frequently, and which is very unfortunate, especially on journeys. Thus it is clear that this recently invented watch will always be perfect. With a star on the dial under the hand[s] you can adjust the advance and retard specially for each country, following the sundial.

The cost of such a watch with a gold case, without hour repetition, is 100 ducats; with repetition it costs 200 ducats. Foreign clients can contact the bank of exchange of Baron Fries and Co. (Translation by Heinz Mundschau, 2012-2013.)

Both articles differ from Sabrier's text in two respects:

- (a) They do not mention that the watch cannot be opened.
- (b) They include a sentence on the advance/retard dial that is not in Sabrier's text.

The sentence omitted by Sabrier is not clear:

Durch einen auf dem Zifferblatte, unter dem Zeiger, angebrachten Stern kann die frühere oder spätere Richtung, nach der Horizontallage eines jeden Landes, genau geschehen.

Literally this is:

With the help of a star under the hand the earlier or later direction, following the horizontal position of every country can be practised.

I believe the most likely interpretation for *horizontal* is *horizontal sundial*. Although stating the obvious, it must be remembered that there were no time zones, and every town used its own local time. Although irrelevant today (Watkins, 2007), the equation of time was used to correct mean time, but the very small time differences often made this correction pointless for inaccurate watches.

But this must mean that Tlustos is suggesting that the watch should be adjusted for the equation of time and show solar rather than mean time. Vigniaux (1788, pages 285-287; 2011, pages 114-115) has a table for this purpose, Figure 4-3.

For example, if, on January 1, the watch is set about 26 seconds fast, then it will show "sundial time" reasonably accurately for the next 10 days. If this is what is intended, it is probably of little use, because watches of the time would be unlikely to keep time that accurately, and because it would be very difficult to adjust the advance/retard hand with that precision.

JOURS DU	JANVIER.	FÉVRIER.	MARS.	AVRIL.	MAI.	JUIN.	JUILLET.	AOUT.	Septemb.	OCTOBR.	NOVEMB.	DÉCEMB.
MOIS	Ā	Ā	=R	R	$\overline{\overline{R}}$	Ā	Ā	R	R	R	Ē	Ā
I	28 28	"7	» 12	18	"7	"9	" 12	" 4	" 19	** 19 18	" 1	23
1234	28	76	13 13	18	7	9	11	4	19	18	A	23 24
3	27	5	13	18	76	10	11	56	19	18	1	24
4	27	55	14	18	6	10	11	6	20	18	2	25 25 26
56	26	4	14	18	5	10	10	6	20	17	34	25
6	26	32	15	17	5	11	10	3	20	17	4	20
3	25		15 16	17	4	11	9	8	20 20	17 16	4	27
0	25	r R	16	17	4	11	9		21	16	56	28
9 10	24 24	0	16	17 16	32	12	8	99	21	15		272222
II	23	I	17	16	2	12	988	10	21	15	8	28
12	22	2	17	16	1	12		10	21	14	9	28
13	22	2	17	16	1	12	77	11	21	14	10	29
14	21	3	17 18	15 15	A	13	6	II	21	13	10	29
15 16	20	4	18	15	1	13	6	12	21	12	11	29
16	20	556	18	14	I	13	55	12	21	12	12	30
1718	19 18	5	18	14	2	13	5	13	21	11	13	30
	18		18 18	14	2	13	4	13 14	21 21	11 10	14	3030
19 20	10	7	18	12	3	13 13	4	14	21	9	15	30
21	17 16	778	18	13 13 12	34	13	50.50	14	21		15 16	30
22	15	9	18	12	5	13	2	15	21	8	17	30
23	14	9	19	11	556		2	16	20	7	17	30
24	14	10	19	11	6	13 13 13	1	16	20	76	18	30
	13	10	19	10	6		R	16	20		19	130
26	12	11	19	10	7	13	0	17	20	5	20	30
25 26 27 28	п	12	19	9	7788	12	I	17 18	20	4	20	30 30 29
	10	12	19	28	8	12	1 2	18	19 19	4	21	29
29	10		19 18	S	8	12 12		18	19	30	22 23	29 29
30	28		18	0	9	12	30	18	1	2 1	-2	-9

Figure 4-3

Finally, Cassis and Cottrell (2009, page 242) note that Johann Fries (1719-1785) was a Swiss Protestant banker from Mühlhausen who settled in Vienna. So the reference to Baron Fries & Co. suggests that Joseph Tlustos was the court mechanic in Vienna. Abeler (2010, pages 558) lists:

Tlustos, Joseph, Wein. Arb.: Louis XVI Carteluhr, ca 1780 (Aukt. Do 589/960), Tischuhr um 1750 (Joanneum Graz)

Both Abeler (2010) and Kaltenböck (1993, page 256) list *Tlusios*, *1776* in Vienna, but with a different given name, *Peter*. Which is not really relevant, because the original texts in Figures 4-1 and 4-2 clearly reads *Tlustos* and not *Tlusios* as given by Sabrier. But these entries in Abeler and Kaltenböck are probably an error for Tlustos, because Peter Tlustos, uhrmacher, is mentioned in the *Wienerisches Diarium* (Vienna, 1775, page 8).

## 4.3: Joseph Thustas

At the request of Joseph Flores, addressed to the library of the DGC via his German correspondent Heinz Mundschau, Ralf Weiß (2012) located the following report, Figure 4-4 (Leipzig, 1775, page 795).

#### Prag den 15 Aug.

Der hiesiger Kaiserl. Königl. Hof Mechanicus, Herr Joseph Thustas, hat eine neue Art von Taschenuhren erfunden, welche an Gestalt und Größe den gewöhnlichen Uhren dieser Art gleicht, sich aber dadurch von ihnen unterscheidet, daß sie niemals aufgezogen werden dürfen, sondern ununterbrochen fortgehen, wenn sie am Leibe getragen und folglich in der Bewegung erhalten werden. Das Kunststück besteht, dem Vernehmen nach, in Quecksilber, welches die Stelle der Feder vertritt, und so zubereitet ist, daß es das Metall nicht angreift. Um eben deswillen steht auch die Uhr stille, wenn sie lange in Ruhe bleibt. da

#### Prag den 15 Hug.

Der biefige Raiferl. Ronigl. Bof. Mechania cus, Serr Jofeph Thuftas, bat eine neue Urt von Lafchenuhren erfunden, welche an Beftalt und Größe ben gewöhnlichen Uhren biefer Urt gleicht, fich aber baburch von ihnen unterfcheis bet, baß fie niemals aufgezogen werben burfen, fonbern ununterbrochen fortgeben, wenn fie am Leibe getragen und folglich in ber Bemegung erhalten werben. Das Runftfluc beftebt, bem Bernehrum nach, in Quecffilber, welches Die Stelle ber Reber vertritt, und fo zubereitet ift, bag es bas Metall nicht angreift. Um eben beswillen flebt auch bie Ubr fille, wenn fie lange in Rube bleibt, ba man fie benn aber nur fchutteln barf, um fie mieber geben ju mas Der Preis einer folden gewöhnlichen chen. Uhr mit einem golbenen Bebaufe ift 100, einer folchen Repetier . Ubr aber 200 Ducaten.

#### Figure 4-4

man sie denn aber nur schütteln darf, um sie wieder gehen zu machen. Der Preis einer solchen gewöhnlichen Uhr mit einem goldenen Gehäuse ist 100, einer solchen Repetier-Uhr aber 200 Ducaten.

Or, in translation:

#### Prague 15 August

The citizen, Imperial and Royal Court Mechanic, Mr Joseph Thustas, has invented a new type of pocket watch, whose shape and size are similar to the ordinary watches of this kind, but they are different, in that they need never be wound, but

#### 4: German and Austrian Makers

run continuously when worn on the person and are so kept in motion. The trick is, reportedly, mercury, which takes the place of the spring, and so prepared that it does not attack the metal. For this reason the watch no longer works when it remains still for a long time since it must be shaken to make it run. The price of an ordinary watch with a gold case is 100, and a repeating watch is 200 ducats.

Although this report comes from a Leipzig "newspaper", it cannot be Sabrier's source, because the name and the text are completely different.

## 4.4: Joseph Gallmayr (1716-1790)

Lipowsky (1810, pages 226-227) provides a short biography of Gallmayr. A long account of his life is given by König (1982), from which the following summary is derived.

Joseph Gallmayr was born about 1716 in Klein-Essing, the son of a poor cobbler. As a child he was inventive, carving figures out of wood, after which monks at the local monastery educated him. Following his mother's death, he moved to Munich, taking with him a letter of recommendation to a monastery in that city.

The church had a clock, the Apostle clock, which did not work, despite attempts to repair it. On the hour, the twelve Apostles moved around it in a circle, and then a cock crowed three times. Joseph, after much work, fixed the clock and the automata, which brought him to the attention of the court of the Elector, Maximillian III Joseph. Later he was appointed the court mechanic.

From then on he constructed and repaired automata for the court. He made an artificial leg complete with an articulated knee, and designed drainage and pumping systems.

In 1775 his wife died, and he started loosing his sight and health, later to become completely blind. He remarried in 1777 to provide a mother for his young children.

Unfortunately, König's biography is written as an historical novel and sources are not provided. However, it is clear that Gallmayr was not trained in clock or watch making, although he may have received some training in mechanics.

The earliest report of Joseph Gallmayr making self-winding watches is dated October 1776 (Munich, 1776, pages 352-353; the facsimile in Figure 4-5 has been rearranged):

We must inform a honourable public, that Joseph Gallmayr, the current Court mechanic of his Highness the Elector, has just brought a new invention to an unsurpassed perfection, which honours both the inventor and our Fatherland.

This invention was announced some months ago in various gazettes in Vienna. However, we have reliable information that neither the invention nor the inventor can be called into question, as the watch of our Mr Joseph Gallmayr has, at the behest of our enlightened and gracious Highness the Elector, been tested in every imaginable way, and with the greatest respect we are able to graciously provide an assurance, that he never had such a good and accurate pocket watch. This invention has the following quite particular advantages. 1) Its size is no different from ordinary pocket watches, and it can even be made smaller according to wishes.

2) It is not necessary to use a key to wind the watch, rather, to start it working one merely puts it in his pocket and walks the length of a room a few times, and already it is wound up, and when one adjusts the hour hand to the right hour of the day, it continues to keep correct time throughout all the day.

3) During the night it can be laid flat or hung on a wall, and it will continue its correct running without fault. Should one leave the watch lying for more than 30 hours until it stops, one picks it up early in the morning, and by going for a walk it will be wound up again for the whole day.

4) The mechanism is so strong and reliable that neither a riding a horse nor driving [in a carriage] or other jolts will be harmful, as various experiments made by his Highness have confirmed.

5) It goes without saying this invention is not a so-called perpetuum mobile, and even those with only an average knowledge of mechanics must admit the great error of those who, in the news announced from Vienna, wanted to explain the

a) Meue Erfindungen. Manden. Cinem geehrtenPublifum muffen wir es befanut machen, daß ber biefige Churff. Dof. Mafchinift Jofeph Gallmapr, eine gang neue Erfindung zur unverbefferlichen Bollfoms menheit gebracht habe, die bem Erfinder fowohl als unferem Baterlande Ehre macht.

Schon por einigen Monathen wurde bie mamiliche Erfindung in verschiedenen Zeitunge: Blättern aus Bien gemeloet. Birhaben aber juperläßige Nachricht, bag weber der Erfinder noch das Wert habe erfragt werden tonnen, ba eutgegen die lihr unfers hrn. Jofeph Galls mayr in den händen Gr. Churfl. Durchleucht unfers gnädigften herrn ichon alle nur erbents liche Proben ausgestanden, und höchstidiefelbe ju versichern gnadigft geruhet baben, daß fie niemal eine jo gute und areurate Saduhr ges habt hatten. Run hat die Erfindung gang bes fondere Vorzüge.

1) Bit fie von ben gemeinen Gaduhren nicht an ver Broffe unterfchieden, und fann Diefe etwa noch fleiner nach Belieben bes ftimmt werben.

2) Bedarf man fie in Bewegung ju fegen feines Edluffels und feines Aufziehens, fonbern man ftectt die Ubr nur in dem Gacte, und gebt bamit ein und andersmal im 3immer auf und ab, fo ift fie ichon aufgezogen, und wenn man den Beiger zuvor auf feine gehörige Stunbe bes Tages richtet, geht fie ben gangen Tag uber genau fort.

3) Die Nacht hindurch mag fie liegen ober an einer 2Band hangen, wird fie ihre richtis ge Bewegung ohne weiters fort machen, und barf man fie fowohl 30 Stunden liegen laffen, bis fie ftill fteht, nimmt man fie aber mors gens fruh wieder zu fich, fo ift fie burch einen Gpagiergang von etwelchen Schritten für den gangen Lag ichon wieder aufgezogen. 4) Ift bas Bert fo ftart und bauerhaft, bag ihm weber reiten noch fahren, weder eine andere Bewegung, auch nur im geringften schadet, wie bann verschiedene Proben von Gr. Churfurftl. Durchleucht felbst hieruber gemacht worden.

5) Man ficht von fich felbft, baß die Erfins bung tein fogenanntes perpetuum mobile fen, und ein in der Mechanit nur mittelmäßig Ers fabrner einfehen muß, wie weit fich diejenis gen vergangen haben , die in der gemeldten Nachricht von Bien den Grund diefer Gewes gung von einem in der Maschine befindlichen Merturius oder Quetfilber herleiten wollen. Diefe Muthmasser, fagte der Erfinder , haben die ganze Scheibe verschlet, und er verpfans bet feinen Ropf, wenn man in feiner Maschus ne nur eine Gran Quetfilbers findt. Er hat hundert Bersuche und Modelle gemacht , die er aufweisen tann, bis er auf den Gevanten gefommen ift , der ihm gelungen.

gefommen ift, ber ihm gelungen. Nun ift ogs Wert in feiner Bolltommens heit und zu Grande gebracht, und ber Erfins ber ift über die Entbectung bes Geheimuffes nicht ungufrieden, fobald er nur den wohlbers bicaten tohn feiner muhfamen Arbeit erhalten haben wird.

Er munfchet fich baber nur fobiel Liebhas ber diefer feiner neu erfundenen Gaduhe auf einmal zu haben, foviel binlänglich fenn wers den, ihn dieffalls zu befriedigen. 60 Dutas ten ift der Preis, denn er fur eine Gaduhr fos bert, wenn fie von Gold fenn foll.

Figure 4-5

#### 4: German and Austrian Makers

movement of the mechanism by mercury or quicksilver being in the machine. These rumour-mongers, said [our] inventor, are quite mistaken, and he would wager his head, that nobody will find a grain of mercury in his machine. He has made hundreds of tests and models, for which he can provide evidence, before arriving at his successful idea.

Now the watch is perfected and complete, the inventor will be delighted to disclose his secret, as soon as he receives the richly deserved reward for his troublesome labours.

Thus he wishes only to have as many customers for his newly invented pocket watch as are sufficient to fulfil this wish. The price he asks for the pocket watch is 60 ducats, if it is of gold.

A second, brief report, also dated 1776 (Imhof, 1782, page 367), is given in Figure 4-6. This was published in Nürnberg, and is probably the source of Edward Brown's statement (see Section 4.1).

Zu München machte der Hof Mechanikus, Joseph Gallmeyr, eine Sackuhr, die weder eines Schlüssels noch Aufziehens bedarf. Man steckt die Uhr in den Sack, gehet damit einige mal auf und ab so ist sie schon aufgezogen, und läuft dan 30.

Bu Munchen machte ber hof Mechanitus, Jofeph Gallmepr, eine Gactuhr, die weder eines Schluf-fels noch Aufrichens bedarf. Man fleckt die Ubr in ben Gact, gehet damit einige mal auf und ab fo ift fie fcon aufgezogen , und lauft bann 30. Stunden lang richtig, fie mag hangen ober liegen.

Figure 4-6

Stunden lang richtig, sie mag hängen oder liegen.

In Munich the court mechanic Joseph Gallmeyr made a pocket watch which does not need either a key or winding. One puts the watch in a pocket, one takes some steps and thus it is wound, it then runs for thirty hours, suspended or flat.

Then four reports appeared which are closely related to each other. The first two are identical and appeared in L'Esprit des Journaux (Bruxelles and Paris, 1777, pages 347-348), Figure 4-7:

It is communicated from Munich, that Sieur Joseph Gallemayer, clock and watch maker of the Court & celebrated mechanician, invented a spring watch which does not differ from others of the form, but which goes without one needing to wind it; & however it is not perpetual motion. When the watch stops, it is enough to give it a slight movement; then it goes by itself. It never stops when one walks, when one is on a horse or in a carriage, because one cannot be moving without the watch also moving. The interior mechanism is so solid that it does not get out of order, whatever one

#### HORLOGERIE.

On mande de Munich, que le Sieur Joseph Gallemayer, Horloger de la Cour & célebre Méchanicien, a inventé une montre à reffort qui ne differe point des autres pour la forme, mais qui va fans qu'on ait befoin de la monter; & cependant ce n'est pas ici le mouvement perpetuel. Quand la montre s'arrête, if suffit de lui donner un léger mouvement; dèslors elle va d'elle-même. Elle ne s'arrête jamais quand on marche, qu'on eft à cheval ou en voiture, parce qu'on ne peut pas être en mouvement que la montre ne le foit auffi. Le méchanisme intérieur est d'une telle folidité qu'il ne fe dérange pas, quelqu'effort qu'on falle, quand même on laifferoit tomber la montre. S. A. S. E. a voulu en faire elle même diverses épreuves ; jamais la montre ne s'eft dérangée. Le mécanisme en est fort fimple. Le Sieur Gallemayer fait de ces montres de toute grandeur ; il en a de fi perites qu'on peut ailément les enchasser dans une groffe bague,

Figure 4-7

#### 4.4: Joseph Gallmayr (1716-1790)

does, even if one would drop the watch. S.A.S.E. himself did various tests; the watch never got out of order. The mechanism is extremely simple. Sieur Gallemayer makes these watches of any size; he has some so small that one can easily place them in a large ring.

The person who tested the watch is His Serene Highness Elector Maximillian III Joseph of Munich.

The third and fourth reports, which are also identical, are in the *Journal Encyclopédique* (Liège, 1777, page 155), Figure 4-8, and *Journaux Politiques* (Bouillon, 1777). These reports are fundamentally the same as the first two and so I do not need to provide a translation.

## JANVIER 1777. 155

Le Sr. Joseph Gallemayer, horloger de la cour de Munich, a imaginé une montre à reffort, qui ne differe point des au res par la forme, mais qui va fans qu'on ait beloin de la monter : il fuffit de lui donner une légere secouffe, pour la faire aller, quand elle s'arrête, ce qui n'arrive jamais. lorsqu'on marche, qu'on est a cheval ou en voiture; parce qu'on ne peut pas êrre en mouvement, que la montre ne le soit aussi. Son mécantime est d'une telle s'alfie, qu'il ne se dérange pas, quelqu'effort qu'on fasse, quand même on la laisteroit tomber; l'électeur de Baviere l'a plutieurs fois éprouvé. Le Sr. Gallemayer fabrique de pareilles montres de toute grandeur; il en a de si petites, qu'on pourroit alsément les mettre dans une grosse bague.

Figure 4-8

Finally, a long advertisement was published in 1779 (Munich, 1779, pages 194-195), Figure 4-9:

Art. VIII. Künste und Wissenschaften. a) Es will Herr Joseph Gallmayr von Weltenburg in Baiern gebürtig, Churfürstl. Hofmaschinist allhier seine schon vor 4 Jahren auf höchsten Befehl und Gutachten durch das Intelligenz-Blatt bekannt gemachte neue Invention, oder wegen seiner besondern Kunst und vortreflichen Nutzen bewunderungswürdige perpetuirliche Sackuhr dem gelehrten, und geehrten Publikum neuerdings zu wissen machen: und eben diese perpetuirliche Sackuhr, welche sowohl von Sr. in Gott ruhenden Churfürstl. Durchl. in Baiern, als Sr. jetzt regierenden herzogl. Durchl. zu Mecklenburg-Schwerin gnädigsten Beyfall erhalten hat, und welche zu zweymal um 60 Dukaten bezahlt worden. (die keiner Aufziehung bedarf, ja nicht aufgezogen kann werden, und doch in der nämlichen Größe, wie die anderen gemeinen Sackuhren, gehen, bisher aber doch allzeit ein Arkanum verblieben) diese will er allen und jeden, besonders aber den Herrn Liebhabern, und gesamten Uhrverständigen dedicieren, also zwar, daß sie nicht nur die neu inventierte Sackuhr, von dem Erfinder selbst haben können, da er selbst noch zwei mit goldenen Gehäußen verfertigter im Vorrathe hat, sondern einen vollständigen und haarklein aufgezeichneten, und zu diesem Ende in einem Kupfer, auf welchem die ganze Uhr samt allen zugehörigen Rädern, Zähnen, Federn, und Spindeln, Stückweise aufgezeichnet ist, also, daß jeder dieser Kunstsverständige auf diesen haarklein entworfenen Abriße, und in dem dabeystehenden schriftl. Unterricht sich ersehen, und sie ohne alle Mühe selbst verfertigen kann. Der nämliche Künstler, ein Mann, welcher vorlängst seine mechanische Wissenschaft der gelehrten Welt

#### 4: German and Austrian Makers

genugsam erprobet hat, hat diese feine neue Invention dem geehrten Publicum der Ursachen willen zuerkannt, und zueignen wollen, weil er ja nicht gerecht zu seyn hielt, diese dem gemeinen Weesen so ersprießliche neue Invention mit in das Grab zu nehmen; massen er Alters halber diese neue Kunst nun nicht länger will verbergen. Es ist zwar oben Meldung geschehen, daß diese Uhr schon an zween Höfen bekannt ist; allein eben deßwegen sind diese Uhren nicht publik, aus Ursache, weil der Erfinder noch allzeit den Zugang zu diesen Uhren verschlossen hat, und um nicht das ganze Werk zu ruiniren, von niemand, als von dem Erfinder selbsten, könnten aufgemacht werden. Jetzt aber in seinem neuen in Kupfer aufgezeichneten

Artic, VIII. Zunfte = und Wiffenfchaften. a) Es will herr Jofeph Gallmayr von Weltenburg in Baiern geburtig , Churfurfil. Sofmachinift allbier feine ichon vor 4 Jahren auf bochften Befehl und Sutachten burch bas Intelligenz Blatt bes befannt gemachte neue Invention, ober wes gen feiner befonbern Runft und vortreflichen Rugen bewunderungewürdige perpetuirliche Sactubr bem gelehrten , und geehrten Bub-licum neuerdings zu wiffen machen ; und eben biefe perpetuirliche Saduhr, welche fowohl von Gr. in Gott ruhend Churfurfil. Durchl. in Sr. in Soft ringend Spurgarin. Durch. in Baiern, als Gr. jest regierenden berzogl. Durchl. zu Medlenburg-Schwerin gnadigften Beyfall erhalten hat, und welche zu zwey-mal um 60 Dukaten bezahlt worden. (die feiner Aufziehung bedarf, ja nicht auf-gezogen kann werden, und boch in der nam-lichen Größe, wie die andern gemeinen Sacubren, geben, bisher aber boch allzeit ein Urfanum verblieben) biefe will er allen und jes ben , befonbers aber ben herrn Liebhabern, und gefamten Uhrverftanbigen bedicieren, alfo gwar, baß fie nicht nur bie neu inbens tierte Saduhr, von bem Erfinder felbit bas ben tonnen, ba er felbft noch zwen mit gols benen Gehaußen verfertigter im Borrathe bat, fonbern einen vollftanbigen und haartlein aufs gezeichneten , und ju Diefem Ende in einem Rupfer, auf welchem bie gange Uhr famt als len zugehörigen Rabern, Babnen , Febern, und Spindeln , Studiweife aufgezeichnet iff, bag jeber biefer Runftverftanbige alfo , auf Diefen haarflein entworfenen Ubrife, und in bem babenftebenben fcbriftl. Unter= richt fich erfeben, und fie ohne alle Mube felbit verfertigen tann. Der nämliche Runftler, ein Dann, welcher vorlängft feine mechanifche Wiffenfchaft ber gelehrten Welt genugfam ers probet hat , bat biefe feine neue Invention bem geehrten Publicum ber Urfachen willen juerfanut, und zueignen wollen, weil er ja nicht gerecht ju fenn bielt, Diefe bem gemeis nen Beefen fo erfprießliche neue Invention mit in bas Grab zu nehmen ; maffen er 211ters halber biefe nene Runft nun nicht langer

will verbergen. Es ift gwar oben Melbung geschehen, baß biefe Uhr ichon an zween hofen befannt ift; allein eben begwegen find biefe Uhren nicht publit, aus Urfache, weil ber Erfinder noch allgeit ben Bugang ju bies fen Uhren verichloffen bat, und um nicht bas gange Bert ju ruiniren , von niemand, als bon bem Erfinder felbften, fonnten aufgemacht werben. Jest aber in feinem neuen in Rup-fer aufgezeichneten Unterricht ber ganzliche Bugang offenbar wird ; alfo, wenn einer von Diefen Uhren mas fehlen follte, ein jeber Uhrs verftanbiger ihr zu helfen weis. Diefe Uh= ren haben feiner folden Pflege , als wie bie aubern gemeinen Uhren , nothig. Gie geht beständig, fo lang man biefe ben fich fubret, und wird eben burd ihrem Gebrauche, wenn man auch gleich 3 Lage biefen unterließ , ibre geborige Dienfte machen. Es wird auch bie irrige Mennung berjenigen offenbar, welde glaubten, bas 2Bert werbe von Merfur, ober Quedfilber regieret, und geleitet: bas ber allen Runftreichen , und begierigen Serren Liebhabern gezeiget , und in bem auf bem , Supfer verfertigten Unterrichte bargethan , wie bie beständige Bewegung erfolge, und bes freben tonne. Bu bem Ende bann fann fich ein jeder geehrter Liebhaber in Beit von zwey Monath Diefer Ubr, und beffen gangen Uns terrichtes zu Dupe und eigenthumlich mas chen. Mur beliebe man auf ber Poft, ober ben anderer Gelegenheit ben Brief Franco famt 2 fl. 24 fr. in bes Gallmanrs. Bebaus fung ju fchiden : und in biefer Beit wird ber Erfinder gewißlich mit bem verfprochenen Uns terricht ( wozu er fich auch verpflichtet ) aufswarten. Jofeph Gallmayr hofmachinift, los fdirt am Enbe ber Beinftraße iber 3 Stie gen beym Bader am Ede, in Dunchen.

Nota. Man erfucht , biefes auch in anbern Beitune gen ju melben.

#### 4.4: Joseph Gallmayr (1716-1790)

Unterricht der gänzliche Zugang offenbar wird; also, wenn einer von diesen Uhren was fehlen sollte, ein jeder Uhrverständiger ihr zu helfen weis. Diese Uhren haben keiner solchen Pflege, als wie die andern gemeinen Uhren nöthig. Sie geht beständig, so lang man diese bey sich führet, und wird eben durch ihrem Gebrauche, wenn man auch gleich 3 Täge diesen unterließ, ihre gehörige Dienste machen. Es wird auch die irrige Meynung derjenigen offenbar, welche glaubten, das Werk werde von Merkur, oder Quecksiber regieret, und geleitet: daher allen Kunstreichen, und begierigen Herren Liebhabern gezeiget, und in dem auf dem Kupfer verfertigten Unterrichte dargethan, wie die beständige Bewegung erfolge, und bestehen könne. Zu diesem Ende dann kann sich ein jeder geehrter Liebhaber in Zeit von zwey Monath dieser Uhr, und dessen ganzen Unterrichtes zu Nutze und eigenthümlich machen. Nur beliebe man auf der Post, oder bey anderer Gelegenheit den Brief Franco samt 2 fl. 24 kr. in des Gallmayrs Behausung zu schicken: und in dieser Zeit wird der Erfinder gewißlich mit dem versprochenen Unterricht (wozu er sich auch verpflichtet) aufwarten. Joseph Gallmayr Hofmachinist, loschirt am Ende der Weinstraße über 3 Stiegen beym Bäcker am Ecke, in München.

Nota: Man ersucht, dieses auch andern Zeitungen zu melden.

The English translation is:

Mr Joseph Gallmayr born in Weltenburg, Bavaria, mechanic of the Electoral Prince would like by this to present once more to an honoured and intelligent public his latest invention which the "Intelligenz-Blatt" had already published four years ago by special order and appreciation [of their majesties; it was actually published three years ago in 1776]. This, because of the special art and use of his wonderful perpetual pocket-watch, which even found the good appreciation of the late Elector as of the now governing Her Highness Mecklenburg-Schwerin, and who has been paid 60 ducats two times. (which need not be wound up, and there is even no possibility to do that, and yet it has the same dimensions as the usual pocket-watches, but so far has always remained a secret). This watch he would dedicate to a larger public, but specially to connoisseurs and specialists in watchmaking firstly that he has still a stock of two watches with golden cases, and then by matter of a copperplate engraving showing the whole construction with all its wheels, teeth, springs and verges. By this way every specialist of this art may see these meticulously designed plans and the textual explanations and so he can construct it himself. The artist, a man who for a long time has largely proved his technical knowledge to the scientific world has dedicated his recent invention to an honoured public because he does not intend that it would be correct to take this invention of public interest with him to the grave. Because of his age he will no longer make a secret of his art. We already said that the watch is already known by two Majesties, but therefore they are publicly unknown and further the inventor has kept the cases hermetically closed to avoid that somebody could ruin the whole mechanism, they can only be opened by the master himself. But now, by matter of his engraved documentation every approach is possible. If there is a missing part, every specialist is capable of replacing it. These watches do not need the same

#### 4: German and Austrian Makers

treatment as common watches. It runs as long as you take it with you and even does its duty for three days after putting it away. By studying the case it will be clear that it was an error that some people thought that there was some mercury or quicksilver governing the mechanism. By this way every artist and curious connoisseurs are instructed by the engravings in which manner the perpetual movement is created and maintained. Finally every honoured connoisseur may acquire all the knowledge about this watch. The only condition: one may by the post or otherwise send 2 florins and 24 crowns to the house of Mr Gallmayr: after which the inventor will provide the promised instructions, and therefore he gives his guarantee.

Joseph Gallmayr, mechanic to the court, lives on the end of the Weinstrasse on the third floor in the house of the baker on the corner in Munich.

*Note:* You are invited to also put part of this in other journals. (Translation by Heinz Mundschau, 2012-2013.)

### 4.5: Forrer

The information in this section has been provided by Heinz Mundschau (2012, 2012-2013).

Nothing is known about Forrer, not even his given name. Kaltenböck (1993, page 241) lists only one person, Jacob Forrer died 1811. But he also lists Johann Forer, died 1780, who is possible.

The earliest reference to Forrer appears in Meusel (1781, page 29), under the heading Aus Wien. Geschrieben am 9ten August

*1780*, Figure 4-10:

1) living Awatchmaker here, named Forrer, bornin Switzerland, is making pocket-watches resulting from a new invention, which need not be wound, because by their mechanism they rewind themselves every 40 hours; this is the reason why the cases cannot be opened, except that you can reach the dial with the advance-retard indicator. If you are walking with this watch in your pocket: it will wind up itself with every step for one little tooth and so it will never unwind completely. To describe the mechanism of this work, I

1) Ein hier angeseffener Uhrmacher, Forrer mit Damen, von Beburt ein Ochweiter, verfertigt Cadufe ren von einer nenen Erfindung, bie gar nicht brauchen aufgezogen zu werden, indem fie fich burch ihren Dechai nifmus alle 40 Stunden von felbft mieber aufgieben, mess wegen auch bie Behaufe gar nicht gedfnet werden tonnen, außer um jum Bifferblatt, und jum Avance : und Retards tafelgen ju gelangen. Geht man mit ber Uhr in ber Safche: fo sieht fle fich bey jedem Ochritt um 1 3abnchen auf, und lauft folglich nie ganglich ab. Den Dechanifinus von diefem Berte nun ju beschreiben, mußte ich ein Uhrs macher ober noch ein großerer Dechanicus fenn. Opviel foll indes Ihnen genug feyn, daß fich bier bergleichen Uhren finden, die icon 3 Jahre fo gehen, - daß fie ets mas groß find, - daß bie Bewegpuntte in unausfells baren Diamanten geben, und bag eine folche Uhr, mozu 25 Ducaten an Golb verwendet werben, auf 70 Ducaten ju fteben tomme. Dielleicht, wenn ich ben Dann gefer ben haben werbe, etwas mehrers von 36m.

Figure 4-10

should need to be a watchmaker or another kind of greater mechanic. But I can tell you nevertheless, that here there are watches of this kind which are still working after three years, - that they are a little large, - that the pivots run in drilled diamonds, and that one watch of this kind would cost 70 ducats. Perhaps I shall tell you more about this man after having seen him [personally].

Chapuis & Jaquet (1956, page 27) give the source incorrectly as Mensel.

Busch (1821, page 103) then repeated this statement, Figure 4-11:

The watchmaker Forrer in Vienna. born in Switzerland, has invented pocket-watches, which wind themselves up every 40 hours. If you are walking with this watch in your pocket; it will wind itself with every step you take for one little tooth, and thus it never unwinds completely. The watches are a little

Der Uhrmacher Forrer in Wien, ber aus ber Schweiz geburtig ist, hat Sackuhren erfunden, die sich alle 40 Stunden von selbst aufziehen. Geht man mit der Uhr in der Tasche; so zieht sie sich ben jedem Schritt, ben man thut, um ein Jähnchen auf, und läuft folglich nie ganz ab. Die Uhren sind etwas groß, ihre Bewegpunkte laufen in unausfeilbaren Diamanten; sie können aber nicht geöffnet werden, boch kann man zum Zifferblatt, zum Avance = und Retardtäfelchen kommen. Eine kostet 70 Dukaten. 13

#### Figure 4-11

large, their pivots run in drilled diamonds; you cannot open them, but via the dial you can reach the advance – retard indicator. One [watch] costs 70 ducats. (Translation by Heinz Mundschau, 2012-2013.)


The footnote 13 (on page 104) notes that the source for this information was Meusel.

It would appear that the writer knew little or nothing about watches and wrote what he thought he had been told. Two parts of these texts support this view:

- (a) alle 40 Stunden von selbst [wieder] aufziehen. Although literally they rewind themselves every 40 hours, there can be little doubt that a 40-hour running time is intended.
- (b) *um ein Zähnchen auf*. Chapuis & Jaquet (1956, page 27) incorrectly translate this as a small wheel, but *Zähnchen* is a small tooth. Mundschau (2012) suggests that this refers to the click of a click and ratchet.

Although Forrer was born in Switzerland, his name does not appear in Bourdin (2012) or Patrizzi (1998).





# **5.1: Early Documents**

The early documents use three different names and do not fully specify the person concerned. For this reason they are examined separately.

The earliest reference appears in the diary of H.B. de Saussure, written when he visited Neuchâtel from 29 May to 8 June 1777. On 5 June he visited Le Locle, Figure 5-1.

levi fonda & the 12 atr ) cher mian 10.30 rh R de Su P al le s

Figure 5-1

The relevant section is:

... de là chez M. Perlet l'inventeur des montres qui se remontent par le mouvement de celui qui les porte, elles peuvent aller huit jours sans être agitées; il a été obligé de refaire la première parce qu'il n'avait pas mis un arrêt et que le remontoir agissant toujours avait brisé la montre d'un homme qui courait à la poste. À présent il a mis un bon arrêt qu'il a eu de la peine à trouver, mais qui suffit. Le travail est double de celui d'un mécanisme ordinaire et la vend 15 à 20 louis.

... from there to Mr Perlet the inventor of the watches which are wound by the movement of the persons who carry them, they can go eight days without being shaken. He had to remake the first one because he had not put in a stop-work, and the winding always acting had broken the watch of a man who ran to the post office. Now he has put in a good stop-work which he had trouble to design, but which is good enough. The work is double of that of an ordinary mechanism and sells for 15 to 20 louis.

Six days later, on 11 June, a report appeared in the Registers de l'Assemblée Générale, the minutes of the General Assembly of the Société des Arts in Geneva, Figure 5-2.

Mr le Professeur a produit quelques fusées extrêmement basses, taillée par cet outil, dont Mrs les Horlogers feront rapport après les avoir examinées. Il a de plus informé les Comité qui Mr Perelet, horloger, établi à ..... a fait une montre d'une telle construction, qu'elle se remonte dans la poche de celui qui la porte, par le seul mouvement qu'il fait en marchant; qu'un quart d'heure de marche suffit pour qu'elle soit complètement remonter; que quand elle l'est la continuation du mouvement ne pour lui nuire, parce que l'Artiste y a procurer par une moyen l'arrêt, qu'aille en pendant huit jours; qu'elle vend le double d'une bonne montre ordinaire et que Mr Perelet en a déjà une forte commission.

M'le Professeur a product quelques fusees extremement bassar, parcet autil, Font Mrs Les Horloge les avoir examine new informe nite Perelet , horloger , etabli lait une montre dus Constructio truction, quelle la remonte dans la Commission i en grelle Soit Comp frais le la sociote elle less , la continnation du mouver Article He Se ver le Poulle d'une barre que M' Vereles en a deja une fat. com milia. alandrins ayans proposs d'acheter una de cas montres , la Societé , pour en faire connoitée la Machanisme a an ourse cel avis , of M. Cramer Prostans , a Bren voule de charger den procuser lacquilition .

Figure 5-2

### 5.1: Early Documents

Mr Calandrini ayant proposé d'acheter une de ces montres, aux frais de la Société, pour en faire connaître le méchanisme a ces Artiste, l'on approuvé cet avis, et Mr Cramer Président, a bien voulu se charger d'en procurer l'acquisition.

The Professor [de Saussure] ... also informed the Committee that Mr Perelet, watchmaker, established at made a watch of such a construction that it is wound up in the pocket of the person who carries it, by just the movement that he makes while walking; that fifteen minutes of walking are enough for it to be completely wound up and when it is, the continued motion will not harm it, because the Artist has provided for this by means of a stop-work. It runs for eight days. It sells for double that of a good ordinary watch and Mr Perelet has already had a large commission.

Mr Calandrini having proposed to buy one of these watches, at the Society's expense, to make known the mechanism of this Artist, this motion was approved, and Mr Cramer, President, agreed to undertake getting one.

Note that the word *inventeur* in Figure 5-1 does not appear in this report.

As this document is derived from de Saussure's diary, presumably Saussure himself changed the spelling from *Perlet* to *Perelet* when his report was submitted to the Société des Arts in Geneva.

One technical point should be made here. Designing a watch to run 8 days is extremely difficult because of the limited space available for the mainspring barrel. There are four options:

- (a) Use a very long, thin mainspring. But such a spring would not have enough power to run the watch.
- (b) Use a short, thick mainspring. Such a spring could be used by adding an extra wheel and pinion to the train. But this solution, as Aaron Dennison found out (Watkins, 2009, pages 21-22), creates serious problems with the rate of the watch and is not practical.
- (c) Use two barrels and two very long, thin mainsprings.
- (d) Use a much larger barrel by moving the train.

So it is very unlikely that the watch described by de Saussure could have run for 8 days. In addition, such a long running time is pointless in a self-winding watch.

Four later documents are given in facsimile by Chapuis & Jaquet (1952, pages 31, 33, 34 and 36; 1956, pages 33, 35, 36 and 37), but only three are relevant here.

First, Figure 5-3, Jacques-Louis Perrot wrote to F. S. Osterwald on 28 May 1780, stating:

Les pièces Perpétuelles inventées depuis 2 ou 3 ans dans nos montagnes, font l'objet des curieux et n'ont pas laissé que de donner de la renommée en ce lieux; ce sont des montres plus grosses que d'ordinaire qui se remontent d'elles mêmes moyennant qu'on les porte sur soi et qu'on fasse quelques tours de chambre ou quelques mouvements pendant la journée; 8 minutes de marche suffisent pour les remonter pour les 24 heures. Se sont des pièces assez recherchées; et qui se paient chères; mais des contrefacteurs qui ne réussissent pas peuvent les donner à bon

compte, l'ouvrage est susceptible pour être bon à une grande délicatesse que chacun ne peut acquérir.

les piece l'espituelle utto parties i Depuis 2 on 3 any Dam nos Montagnes to Des furieurs and pas laine renommees in a clairo; le sont des mon rofrez que d'ordinaire qui le remonter moyenant - gion les porte sur soy town Dephambre ypper mouster ore 8 minute - Do emonter pour ly 211 heures Day pres of a recharcher; Der ontrefactures qui ne ving main eusine les Douner à bon soupe, lourrage , est bon - D' und grondes della life que cha il, is fore torymens pole, De month, à

Figure 5-3

The Perpetual pieces invented 2 or 3 years ago in our mountains, are the subject of curiosity and give fame to this place; these watches, that are larger than the ordinary, wind themselves as one carries them on oneself and one makes some turns of a room or some movements during the day; 8 minutes walking is enough to wind them for 24 hours. They are in some demand and they are expensive; but counterfeiters who do not succeed can supply them cheaply; to be good the work requires great delicacy that not every one can achieve.

Second, Figure 5-4, in a letter to F. S. Osterwald dated 16 March 1781, Abbé Desprades wrote about a self-winding watch:

Plusieurs personnes en ont eu envie, mais ils ont été bientôt effrayées du mouvement à sacade qu'éprouve en marchant cette espèce de nouveau balancier ajouté à la montre ...

Several people wanted one, but were soon frightened by the jerky movement felt while walking [with] this new type of weight added to the watch ...

la montre perpetuele plufimen perforen ous en envie, mais ils out die bientos effrage/ du morreme à facades qu'eprove en marchant cette apace de pour beloneier ajouté à la montre , et d'ailleur

Figure 5-4

Finally, Figure 5-5, in a letter written to Osterwald by Lemulier du Bressy on 7 May 1782, we find:

One Mr Perrelet makes watches that wind themselves in one's pocket.

This is apparently the first document that uses the spelling Perrelet.

hortogen Dutorte, und Versalen faisoie aufri la montre qui se remontant louter feuler Dans aproche. Les habiles artistes travaillant ils envorg "

Figure 5-5

## **5.2: A Question of Names**

As shown above, none of the contemporary documents specify who this person was, other than to variously call him *Perlet* or *Perelet* or *Perrelet*. The only definite information about him is that he lived in Le Locle.

To add to the confusion, in July 1793 Breguet wrote:

... we have both forgotten to visit or mention that fine man, Mr Perlet the Elder [l'Ancien], I believe that is his name. But he is the man who had such a wicked wife that she is now mad. He is a good and very gifted man, to whom my sister owes a great deal. (Chapuis & Jaquet, 1952, pages 78-79; 1956, pages 83-84)

However, no one with the names *Perlet*, *Perelet* or *Perrlet* is listed in Bourdin (2012) as working in or around Le Locle. Patrizzi (1998) lists P. E. Perlet (enamel painter, 1764-1774) and Wikipedia (2012b) notes that Charles Frédéric Perlet (1758-1828) was a watchmaker in Geneva, but both are clearly irrelevant. So we can be confident that *Perrelet* was intended.

However, it is strange that Breguet does not use the name *Perrelet* if this person was so gifted and so notable, especially as many believe Breguet bought self-winding watches from him. It may indicate that Breguet had only a little contact that was not significant. But surely an association with self-winding watches would have been important enough for his name to be remembered?

But which Perrelet?

Bourdin (2012) lists four possible watchmakers living in Le Locle at that time:

Abraham Louis: Master watchmaker and the person to whom a self-winding watch is attributed.

Isaac: Master watchmaker mentioned in 1769 and "Formal identity impossible".

Jean Jacques: Master watchmaker mentioned between 1758 and 1777.

Pierre Henri: Master watchmaker mentioned between 1765 and 1773.

The above list omits people who had the same family name but worked in other trades, such as cadraturier (repeater-work maker) and monteur de boîtes (case maker).

In addition, Chapuis (1957, page 25) states:

In 1760 in Locle there are mentioned two Abram-Louis Perrelet, watchmakers, plus a third, a case assembler, ...

The two watchmakers were, according to Chapuis & Jaquet (1952, page 42; 1956, page 43), the son of Abram and Suzanne (née Huguenin), and the son of Daniel and Jeanne-Marie (née Robert).

Philipe DuBois (1758-1824) had dealings with all these people:

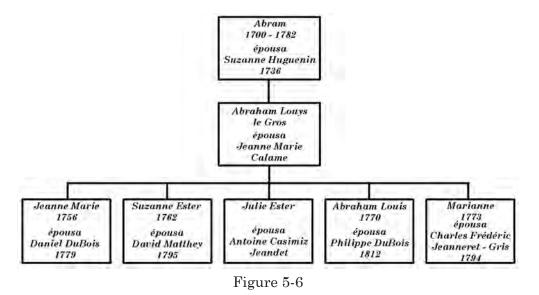
Isaac Pierre (1771, no occupation, at Entre deux Monts).

Jeanjaques (1769 and 1769 as *horloger*, and entries to 1778 probably for the same person).

Pierre Henry (1769 to 1776).

He also lists Abram Louys as a cadraturier, adding to the statement of Chapuis above.

Of these people, a family tree (Perrelet, 2012) mentions *Abram Louys Perrelet l'Ancien* son of Daniel and Jeanne-Marie (see below) and, on a different branch, *Abram Louys Perrelet, le Gros*, son of Abram and Suzanne, Figure 5-6. Although dates are not given, we can assume *Abram Louys Perrelet le Gros* was born after his father's marriage in 1736, and so he would have been a few years younger than *Abram Louys Perrelet l'Ancien*. This is the person referred to by Chapuis & Jaquet; the French edition (Chapuis & Jaquet, 1952, page 42) specifically mentions *dit le Gros*, but the English edition omits this information.



In three instances Philipe DuBois refers to *Abram Louys Perrelet, le Gros*, but the address and occupation are not mentioned (DuBois, 1758-1824, Inventories for 1774, 1778 and 1782). We do not know the significance of the qualification *le Gros*. Later documents qualify the name of the son of Daniel and Jeanne-Marie as *Abram Louys Perrelet l'Ancien*, Old Perrelet, and this was probably done to distinguish two people with the same name, most likely *l'Ancien* and *le Gros*.

At this point, if we rely solely on contemporary documents, it is impossible to decide which one of these five different people were referred to by de Saussure, Perrot, the Abbé Desprades and du Bressy. Assuming, of course, that they were all referring to the same person. Continuing the above quote from Chapuis (1957, page 25):

... one is certainly him who would live almost a century as one of the most famous watchmakers of the Mountains, also known by the portrait of him that Charles-Samuel Girardet [Figure 5-7]. Theengraved banneret Osterwald mentions him in his homonym in 1764, producing watches aswith "ratchet and with cylinders." [This is incorrect; Perrelet is not mentioned in Osterwald (1764), but in Osterwald (1766).] The biographical details show clearly that there can be no question that it is he whom one still today knows as "Old Perrelet."

However, the contemporary documents do not make it as certain as Chapuis would like.



Figure 5-7

# 5.3: Abram Louys Perrelet l'Ancien

Of the four or five people who may have been the subject of de Saussure's report, we have information about only one, *Abram Louys Perrelet l'Ancien* (1729-1826). But, if it was not for the biography in Jeanneret and Bonhôte (1863, see below) it is likely that he would have been forgotten, simply recorded in lists such as Bourdin (2012) together with the hundreds of other watchmakers who did little that was noteworthy. Indeed, if it was not for his association with self-winding watches, his name probably would not appear in any modern books.

As mentioned above, an Abram-Louys Perrelet is briefly mentioned by Osterwald (1766, pages 72-73; 2008, page 20):

So many of those in Le Locle and La Chaux-de-Fond are involved with the perfection of this art that only the names of the most distinguished are included in this description, such as we know them. Those whom we omit because of pure ignorance would have no less the right to form part of an enumeration. But considering their great number, we could not make it exact, by including all the rest, without necessarily making it excessively long. Seigneurs Abraham Robert, and Daniel Perrelet, are the principal workmen of Le Locle for the construction of tools. The first is a skilful horologist, who invented the machine for the gearing of watches [the rounding-up tool?]. The second is an excellent dial-work maker, and the tool

to plant parts perpendicularly owes its discovery to him. His son Abraham Louis makes watches with ratchet and with cylinder. The Seigneur Abraham Robert was the first to think of the escapement at rest. The Seigneur Jonas Pierre Du Common is one of the most skilful clock makers, as the Seigneur Jonas Perret Jeanneret is for watches.

The original French reads: Son fils Abraham Louis fait des montres à rochet et à cylindre, and this statement is repeated by Bachelin (1888, page 151). The term rochet is curious. Although the common watch of the day, which had a verge-fusee escapement, did not deserve mentioning, rochet may refer to the verge escape wheel. However, it appears that Jeanneret and Bonhôte (below) have interpreted this as the duplex escapement, and it might also refer to the virgule escapement. Poniz (2012) has suggested it refers to the click-work on a going barrel and the phrase means "with going barrel and with cylinder escapement", but in that case the phrase should probably read "with going barrel and cylinder", omitting the second with. Unfortunately, the first edition (Osterwald, 1764) does not include this passage.

Poniz (2012) has found the earliest reference to Abram-Louys Perrelet as a maker of selfwinding watches, which appears in Andrié (1859, page 156); see Figure 5-8:

Our country has produced famous clock and watch makers. Ferdinand Berthoud took watchmaking to a high degree of perfection and especially chronometers, also called garde-temps and marine watches. His various writings on horology are reputed to be the best. After him I must name Abram-Louis Breguet, who improved and simplified almost all the branches of his art; Frederic Houriet, inventor of the isochronal, spherical balance spring; old Abram-Louis Perrelet of the church, who

Notre pays a produit des horlogers célèbres. Ferdinand Berthoud a porté à un haut degré de perfection l'horlogerie et surtout les chronomètres, nommés aussi garde-temps et montres marines. Ses divers écrits sur l'horlogerie sont réputés les meilleurs. Après lui je dois nommer Abram-Louis Breguet, qui a perfectionné et simplifié presque toutes les branches de son art; Frédéric Houriet, inventeur du spiral sphérique isochrone; l'ancien d'église Abram-Louis Perrelet, lequel inventa des montres qui se montent d'elles-mêmes pour peu que marche l'homme qui les porte; on les nomme montres à secousses. Je passe sous silence nos horlogers célèbres encore vivants.

### Figure 5-8

invented watches which wind themselves by the little walking of the man who carries them; they are called shaking [à secousses] watches. I pass over our famous clock and watch makers who are still alive.

It appears that the only important biography of Abram-Louys Perrelet is that in Jeanneret and Bonhôte (1863, volume 2, pages 193-195). This was repeated by Bachelin (1888, pages 49-52). The following is a full translation:

Abraham-Louis Perrelet was born in Le Locle in January 1729, his father, David [sic] Perrelet, was a carpenter and a farmer and not very well off. As soon as the young man was in a position to do some favours, he helped his parents on the farm, and during the winter worked at joinery, filed saws, manufactured small elegant bellows, and when he had finished a dozen of them, sold them in Neuchâtel by going there on foot. At the age of twenty to twenty one years, seeing watchmaking taking foot in our Mountains, he gave up his modest work to launch out into this new industry. After an apprenticeship of fifteen days at one named Prince, in Le Locle, who worked little and very badly, and where he learnt absolutely nothing, he

#### 5.3: Abram Louys Perrelet l'Ancien

started to work independently and so became his own master. Endowed with a great intelligence and a remarkable sagacity, he not only knew in a very short time all that was known then, but by his discoveries, which he communicated to his fellows with great satisfaction, he gave a very strong impulse to the manufacturing of watches. At this time it was especially the tools that were lacking for our watchmakers, and Perrelet strove to fill this gap: he invented the uprighting tool, the rounding-up tool and those that are necessary to make cylinder escapements. After discovering new tools, he modified the mechanism of the watch by using new combinations to make it run; he is the first who, in Le Locle, worked with the cylinder and duplex watch escapements, calendars, equation to time, etc. It was he who invented perpetual or jerking [à secousse] watches, which wind themselves by the movement that one gives to them while carrying them. The first that he built were bought by Breguet and one named Recordon who lived London; they were convenient (except the size) and he adapted a device to them which made it possible to wind them with a key when they were not carried.

A continual researcher, he tried a variety of systems and also endeavoured to discover perpetual motion; he occasionally made twelve watches each one having a different escapement, and when his many friends congratulated him on his discoveries, he told them, while smiling with modesty: "there are a few which are not worth much." He manufactured every part of the interior of the watch, starting by forging a piece of rough brass for the plate, then making the ébauche, finishing, the pinions, the teeth, the escapement, the winding, in a word all of the mechanism. For these watches, which he sold in Le Locle and La Chaux-de-Fonds, he was paid on average a louis (23.17 francs) each. For many years he was so to speak master of all the watchmakers of Le Locle, because when the workmen were held up by some difficulty, which often happened, they said in their good old dialect "it is necessary to go to old [l'Ancien] Perrelet", and he enjoyed doing them a favour by showing them the flaws which he saw without difficulty. He had adroitness and an extraordinarily steady hand, which did not decline as he advanced in age. His descendants have a watch with lever escapement that he finished at the age of ninety-five years.

Abraham-Louis Perrelet had many pupils all of whom gave him the greatest honour; we will mention among them only famous Breguet, Raguet, Lépine, and his grandson, F-L. Perrelet, about whom we will speak below. The magistrates of Neuchâtel, undoubtedly wishing to bring part of the manufacture of watches to the city, offered the bourgeoisie to him provided that he moved there; he refused and lived all his life in the house of his father, at the bottom of Crêt-Vaillant in Locle, where he died on 4 February 1826, ninety-seven years old.

The whole population of Le Locle accompanied his funeral convoy, each had in their heart to pay homage to this respectable old man, and the pastor Grellet made a remarkable speech at his tomb from which we extract the following fragment: "For a long time this man, just and God fearing, had become the object of our veneration. For a long time the echo of our mountains in the distance was fond of repeating the works of his creative genius, his rare qualities, his beautiful virtues. For a long time, for more than fifty years a member of the worthy consistory of this

church, you saw him perform his duties with the regularity of old and boundless devotion. In the last years of his life, you still saw him come, covered with grey hair and his legs weakened like those of a tired traveller, to take his place in the congregation and to receive from his trembling hands the sums of money for the poor. His voice weakened by the years edified all those around him and who came to visit... Yes, once again, my dear brothers, come to bid your farewell to the patriarch of our Mountains, to one of the examples to the flock, and one of the founders of our industry and our prosperity; and for the last time casting glances down on the tomb which will receive his mortal remains, let us say with submission to the will of God: peace be in his soul, blessing on his ashes."

Sources. This note is from information collected by Mr Henri-Ernest Sandoz, in Locle.

The reliability of this biography is examined by Chapuis & Jaquet (1952, pages 27-28; 1956, pages 29-30). They state that Henri-Ernest Sandoz:

... was very intimate with Louis Frederick, Perrelet's grandson, and himself a watchmaker to three kings of France and later to the Emperor Napoleon III ... and we can quite well assume that it was from this source that he obtained inter alia his information about the perpetual watches.

Louis Frédéric Perrelet (Jeanneret and Bonhôte, 1863, volume 2, pages 196-200) was trained by his grandfather Abram Louys Perrelet and, although established in Paris, he was in Le Locle from 1807 to 1810. Thus we can be sure that, if his grandfather had designed self-winding watches he would have known about it. Consequently, although written almost 90 years after the events, this biography should be reliable.

Even so, Jeanneret and Bonhôte's biography creates two problems. First, Osterwald, cited above, states clearly that Abraham Robert invented the rounding-up tool and Daniel Perrelet, Abram Louys' father, invented the uprighting tool. As he was present at the time, his testimony must be considered more reliable. And second, although it might be the result of misinterpreting poor handwriting, the father of Abram Louys is incorrectly said to be David, when he was Daniel.

Although the documents we have examined are consistent in pointing to a person named Perrelet as the designer of a self-winding watch, another source contradicts this attribution. Writing only one year earlier, Jeanneret (1862, pages 20-21) provided a short biography of Abram Louys Perrelet that does not mention self-winding watches, although it repeats the error regarding the uprighting tool:

The old one of the church Abram-Louis Perrelet, who died in 1827 almost 100 years old (he was born in January 1729), is the first who made a repeating watch in our Mountains. One saw him leave the modest tools of the craftsman to dedicate himself to the art of watchmaking, which he honoured by his application, his studies, his discoveries and his respectable conduct. He is the inventor of the uprighting tool, had good students, and improved many of the instruments used by watch makers. He had a singular sagacity to seize and carry out without models what he heard of discoveries that were mysteries, and communicated with great satisfaction, and with no professional jealousy, his own discoveries to those who could benefit in competition with him. ... A remarkable truth is that, like Ferdinand Berthoud, old

### 5.3: Abram Louys Perrelet l'Ancien

Perrelet could execute, when very old, the most difficult parts of the escapement.

And, when writing about Breguet's work (Jeanneret, 1862, pages 40-41) states:

They include his perpetual watches, which wind themselves by the movement that one gives to them while carrying them. If Mr Houriet of Locle was the inventor, it is to Breguet that one owes the convenient and practical use of them.

There is, to our knowledge, no other source that attributes the design of a self-winding watch to Houriet.

Another, more picturesque account of Abram-Louys Perrelet is given by Ephrem Jobin (Matthay, ca 1979, pages 17-20). Although this clearly derives from the above, it is also worth quoting:

All sleep. The clock of the old man Moutier has already struck the twelve strokes of midnight for more than twenty minutes. The watchman makes his busy round from one district to another of the Mother Commune of the Neuchâtel Mountains. It is not a short walk, because like rosary beads they spread themselves along the valley, each one with its name forming as many urban areas with their personal character. It is a hot night. Summer lightning creates a heavy and threatening atmosphere.

Do all sleep? Let us look. The watchman arriving at the bottom of Crêt-Vaillant observes an open window that lets out the light of an argand lamp. Who can still be staying up? But yes, it is the "old one", Abraham-Louis Perrelet. Nothing astonishing for this seeker after illusions! Besides, is it not his wife Judith you hear grumbling, rudely asking him to allow the household to sleep and take some rest himself.

Because indeed, to test the operation of the mechanism of his invention, to which he has just made a last improvement, he paces around his work room, checking the number of steps necessary to complete the winding of his oignon; moreover, it is necessary to go further to check if the device is activated when the spring is fully wound.

This is only how we can imagine our inventor, since the documents on this subject are missing. Yes, the Neuchâtelois rarely left us hard copies of their work. Fortunately, Alfred Chapuis had the patience to bring together all that he could find, to recall the evolution of an industry that made the wealth of our area, thanks to the inventive spirit and the skill of this population isolated at the top of the Jura.

At the time of the birth of Abraham-Louis Perrelet in 1729 in Le Locle, this area had been Prussian since 1707. His father David [sic] Perrelet was a carpenter and a peasant and very early his son was to assist him. Nothing astonishing in that in spite of this youthful initiation to hard work requiring much effort, our young man developed a critical mind, open to all the problems of movements. A curious and imaginative spirit, he was subject to the good influence of pioneers in the area who had made names for themselves. Indeed, eight years before the birth of Abraham-Louis, Pierre Jaquet-Droz was born at La Chaux-de-Fonds.

In 1727, Josué Robert received the warrant of watchmaker to the King and Ferdinand Berthoud uttered his first cries. While Pierre Brand-dit-Grieurin the

oldest manufacturer of tower clocks died at Pélard, close to La Chaux-de-Fonds, Jean-Jacques Vaucher, student of Daniel JeanRichard, is said to have introduced the manufacturing of watches to Fleurier in 1730, whereas Jean-Jacques Rousseau appeared in the Mountains for the first time, going to visit Gagnebin of La Ferrère.

Abraham-Louis was 12 years old when Daniel JeanRichard died. All the population who crowded his burial felt the death of the master watchmaker of the Mountains painfully. He was buried near the temple. Abraham-Louis Perrelet certainly wanted to celebrate the praises of the father of the watch industry in Le Locle. Didn't he dream to be a watchmaker in his turn, or rather, like JeanRichard, to combine this profession with that of a peasant? That undoubtedly appealed to him more than being a farmer and a carpenter.

Besides, did not the long winters with their endless evenings invite one to break inaction by being variously occupied? He began a manufacture very near to the business he learned with his father. Initially wood utensils: spoons, bellows to enliven fires; then in iron, such as rotisseries, weapons. The skill of his fingers improving, he tried watch making. But to learn well, it is necessary to take an apprenticeship and to work with a good master. It was unfortunately not the case for our young man who had to fall back on himself, being instructed only by his thoughts. Each difficulty was solved thanks to his inventive spirit doubled with that of manufacturer. Thus he created for himself (as did Daniel JeanRichard) the tools that would facilitate his work: the uprighting tool, the machine for shaping teeth, etc. On the lookout for anything new, he wanted to master the merits of these innovations and to apply them while seeking to improve them, removing the weak points that his critical spirit had discovered. Thus one owes to him the introduction into our mountains of the manufacturing of watches with calendars, the equation of time, the cylinder or duplex escapements. He became a veritable watch-making encyclopaedia so that when problems arose with our watchmakers, there was only one recourse: "it is necessary to go and find old Perrelet" said one. He had specialized in the sample set of twelve watches, each one having its characteristic and his modesty made him say "Oh there are some which are not worth much".

Consequently one readily understands that at a time when the idea of perpetual motion was very fashionable and worried many researchers, the automatists such as Vaucanson and Jaquet-Droz reaping beautiful successes, Perrelet directed his research to a useful application to compensate for the lapse of memory that many users had to wind their watches.

Just as later Edison used the unconscious effort of the people coming to visit to him to be supplied with drinking water; passing the turnstile gate at the bottom of his property, the visitor was much surprised to note that this gate offered some resistance. And when they pointed it out to Edison, expressing their surprise that his inventive genius has not yet been able to find how to loosen this mechanism, the inventor smiled and said: "I know, but with each passage, the turnstile raises ten litres of water for me!"

Let us say, to close these anecdotes, that Perrelet had two notable pupils: J.-F. Houriet who spent two years with his master before working with Julien Roy in Paris. The second was his grandson, Louis Perrelet, born in 1781 in Calame near Le Locle, and who became watchmaker at the Polytechnic in Paris, watchmaker to the king and chevalier of the Legion d'Honneur.

At 95 years old, Perrelet still worked at the bench, familiarising himself with the execution of a watch with the new lever escapement. This booklet illustrates the way he traversed, starting from the first realization of a watch with automatic winding, then called a perpetual watch, this being the conclusion of the work of Abraham-Louis Perrelet, known as "the old one of Le Locle", around 1774, as has been established with certainty by Alfred Chapuis.

Although there is a little more in Chapuis & Jaquet (1952, pages 41-44; 1956, pages 43-45), other than these accounts there is not much information, and the Internet appears to be devoid of anything useful.

Even more confusion exists with regard to Perrelet's apprentices. Various claims have been made, which include that he taught:

- (a) Abraham Louis Breguet (above biography; Landes, 1983, page 260; Landes, 2000, page 279): Not true. This is obviously incorrect as Breguet received his training in Les Verriers and Versailles.
- (b) Frédéric Houriet (above biography; Bachelin, 1888, page 54; Sabrier, 2006, page 7): Not true. Flores (2012) provides a facsimile of the apprenticeship papers showing that he was apprenticed to Abraham Louis Perret-Jeanneret, "horloger du Locle".
- (c) Frédéric Japy (Bachelin, 1888, page 20; Nicolet, 2006, page 132): Not true. Flores (2012) provides a facsimile of the apprenticeship papers showing that he was apprenticed to Jean Jaques Perrelet, son of Isaac Perrelet "maitre horloger du Locle"; a Perrelet, but the wrong one.
- (d) Jean Antoine Lepine (above biography): Not true. Lepine was apprenticed to Decrose in Saccinnex-en-Genevois, probably about 1736 when Perrelet was only 7 years old (Antiquorum, 1993, page 168; Thompson, 2008, page 100).
- (e) Raguet (above biography): Unlikely. Jeanneret and Bonhôte are vague, but presumably they are referring to Claude-Pierre Raguet (dit Lepine) who worked for Lepine, married his daughter Pauline in 1782, and later became his partner (Antiquorum, 1993, page 168).

In these circumstances it is likely that Abram Louys Perrelet had only one apprentice, his grandson.

These biographies provide no genealogical information, and we know little about Perrelet's wife, other than the strange remark made by Breguet that she was mad. Certainly there was a grandson, Louis Frédéric (or Frédéric Louis), but his biography (Jeanneret and Bonhôte, 1863, volume 2, pages 196-200, based on "documents provided by the Perrelet family") does not name his father and mother; further, that source dates his birth to 1784, whereas Bourdin (2012) gives it as 1781. However, another source (DHS, 2012) states that Louis Frédéric's parents were Frédéric, carpenter and farmer, and Julianne Othenin Girard. So we are not told if Abram Louys Perrelet had any other children. (It is interesting to note that the Internet site *Dictionnaire historique de la Suisse* does not have an entry for Abram Louys Perrelet.)

Perrelet (2012) has produced a genealogical tree that fills in the gaps; part of it is shown in Figure 5-9.

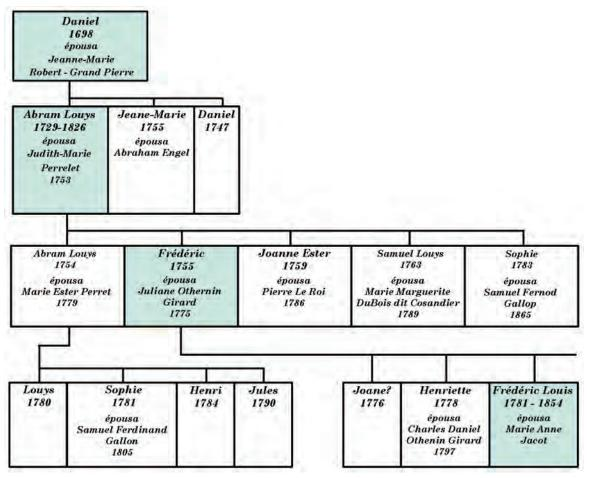


Figure 5-9

Although the evidence is clearly dubious, if we must choose one of the five possible Perrelet's then preference should be given to Abram Louys Perrelet l'Ancien, the subject of the biographies above. Given the doubt regarding Perrelet's tool making and his apprentices, and the paucity of watches signed by him (see below), it seems likely that he would have been forgotten had he not made self-winding watches.

Finally, there is a second portrait, Figure 5-10 (Wikipedia, 2012a) that has been used as a portrait of Abram Louys Perrelet. However, the information provided states that the artist is unknown and the portrait is circa 1820. As Abram Louys was 91 in 1820 it is obviously not his portrait. But Haute Horlogerie (2012) uses the same portrait for his grandson Louis Frédéric Perrelet (1781-1854). He would have been 39 years old at the time and this attribution is much more likely.




Figure 5-10

# 5.4: Watches

As Chapuis & Jaquet (1952, pages 44-45; 1956, page 46) note, watchmakers in Neuchâtel were not organised into guilds and "there was therefore no compulsion for them to sign their products." And Sabrier (2012, pages 23-24) adds that

... nearly all historians ... agree that the watches made by most of the artisans of Le Locle and its region - Perrelet in particular - are not signed or bear only the signature of the merchant who ordered and eventually sold them.

This situation is to be expected. The vast majority of watches made in Neuchâtel were exported, and the vast majority of the artisans were ordinary watchmakers who were producing ordinary watches for établisseurs who were, in effect, wholesalers. Under these circumstances it is not surprising that signatures of original makers are rare.

However, signed watches are not unknown. For example, Sabrier (2012, pages 187-188) illustrates two watches signed by DuBois & Fils, and a number of other examples exist.

We know of two watches that may have been made by Perrelet.

The first, Figures 5-11 and 5-12, is signed Abram Louis Perrelet.



Figure 5-11

Figure 5-12

It is a simple movement with a cylinder escapement (with steel escape wheel) and going barrel. It has been put into a wood case that is inscribed:

Dernier mouvement fait par Abm Ls Perrelet en 1825 à l'age de 96 ans. Conserveé par Cs Ate Grandjean Perrenoud lequel a fait la boite pr sf usage en souvenir de l'artiste. HGP 1873

Last movement made by Abm Ls Perrelet in 1825 at the age of 96 years. Preserved by Cs Ate Grandjean Perrenoud who made the case for use in memory of the artist.

The second watch is mentioned by Chapuis and Jaquet:

The magnificent Maurice Robert collection at Fontainemelon contains a watch with

lever escapement which Perrelet finished at the age of ninety-five [sic]. (Chapuis & Jaquet, 1952, page 43; 1956, page 44)

Initially, the only information about this watch that we could discover appears in Chapuis (1942, pages 66-67), from which Figure 5-13 is reproduced. His description of this watch is very short:

... as an inscription on the movement indicates, it was made by Old Perrelet, that is by Abram-Louis Perrelet of Locle at the age of 94 years. It is indeed truly the "last watch" of the worthy watchmaker, to the exclusion of others that one sees, because this piece comes directly from the descendants of Perrelet.

The inscription on the barrel bridge reads:

Fait pr l'ancien Perrelet à l'âge de 94 ans

Although the provenance is vague, it is confirmed by Jeanneret and Bonhôte (1863, volume 2, pages 194):

His descendants have a watch with lever escapement that he finished at the age of ninety-five years.




Figure 5-13

With the help of Gilles Robert, CEO of *Robert & Fils 1630* and grandson of Maurice Robert, I located the watch and obtained the photographs in Figures 5-14 and 5-15, together with the following description:



Figure 5-14

Figure 5-15

Watch made by old Perrelet at the age of 94 years, ca 1820 [actually it must be 1823]. Watch in plain, silver, Louis XVI style case. Enamel dial with Roman numerals and small seconds at six hours. Gilded movement with cylindrical pillars, fusee and chain, side [right angle] rack lever escapement of the Litherland type, polished steel balance, inscription on the plate.

In addition, one other unsigned watch must be mentioned; it is illustrated in Figures 5-16 to 5-18 (NAWCC, 2011. Reproduced with the permission of the owner, Larry Kordower).



Figure 5-16

Figure 5-17

Figure 5-18

As noted by Philip Poniz (NAWCC, 2011):

These watches were marketed by DuBois & Fils of Le Locle from 1780s through 1790s and sold to all kinds of retailers from Perrin Freres of Neuchatel to Markwick Markham and Barwise, both of London. The movements most likely were made not by DuBois but by one of the local ébauche makers such as C.R. & D., Courvoisiers or Meuron. They have a very characteristic layout with a slot through the weight.

The slot through the weight allows the mainspring to be wound with a key; we know of no other self-winding watches that can be key wound.

Several of these watches are illustrated by Sabrier (2012, pages 187-191). Also, as Philipe DuBois did not adopt the name DuBois & Fils until 19 December 1785, that is the earliest date for this watch; DuBois (1758-1824, *Inventory Book 2*) contains inventories for 1785-1794 and begins with a signed document for the formation of the new company.

The importance, if any, of this watch lies in the inscription on the case dome, *Systeme Abram-Louis Perrelet au Locle*. If the inscription is contemporary with the movement, it suggests that Perrelet designed a side-weight mechanism.

In addition to these three watches, there are three others with interesting signatures on the reverse of the dial.

The first (Matthey, ca 1979, page 19; Sabrier, 2012, pages 182-184) is a side-weight selfwinding watch that is described as "Signée sous le cadran A. L. Perrelet" (Matthey, ca 1979, page 19) and "Signed under the dial A. L. Perrelet" (Sabrier, 2012, page 184). This watch is illustrated on the cover of this book.

However, Figure 5-19 (© Musée d'horlogerie du Locle, Château des Monts) shows that the signature, *AL Perelet* (or *LA Perelet*) is on *the reverse of the dial* and not *under the dial*.

Because dial making was an entirely separate trade from watchmaking, it is possible that this signature is not that of Abram-Louys Perrelet the watchmaker, but of A. L. Perelet or L. A. Perelet a dial maker. However, we have found no evidence for a dial maker with this name. Bourdin (2012) lists Jean Pierre Perrelet as a dial maker, but he was probably too early (circa 1750) and there is no way the dial signature could be interpreted to be his; the initials would be *IP*.

The second related signature, is on the reverse of the dial for a watch signed  $Hub^t$  Sarton à Liège; this watch has center seconds, calendar and quarter repeater, Figures 5-20 and 5-21.



Figure 5-19



Figure 5-20

Figure 5-21

In addition to this dial signature, enlarged in Figure 5-22, the same signature appears on the back of the rosette, Figure 5-23.

The signature on the rosette creates a serious problem. If it is genuine, then the signature cannot be that of a dial maker, who would never sign a movement. Therefore, it is likely that this mysterious person was a movement maker or a watchmaker.

The third related dial signature is shown in Figure 5-24. It is on the reverse of the dial of a watch in the style of a Breguet souscription watch. However, Piguet (2008, page 156) notes that the case has French hallmarks in use from 9 May 1838 and so it was made after that date. Further, Piguet (2012) is confident that the movement has not been recased.

If this is correct, then the movement was made after the death of Abram Louys Perrelet, and the signatures on the dials of these watches must be of some other person. However, limiting ourselves to the initials, we have found no other person listed in Bourdin (2012), or elsewhere, who might have used them.



Figure 5-22



Figure 5-23



Figure 5-24

# 5.5: Watch Making

Other than taking one or two apprentices, it seems that Perrelet worked alone. And Jeanneret and Bonhôte (cited above) state:

... he manufactured every part of the interior of the watch, starting by forging a piece of rough brass for the plate, then making the ébauche, finishing, the pinions, the teeth, the escapement, the winding, in a word all of the mechanism ...

Berthoud & Auch (2007) and Vigniaux (1802; 2011) describe the process of making a watch by hand, and it is generally accepted that this would take about 15 to 30 days of work. So, if Perrelet made a complete movement by himself, then he would probably have produced between 12 and 24 watches per year. The consequence is that in the 34 years from when he was 17 years old to 1780 he probably only made between 410 and 820 watches.

Although the number of days of work involved may have been only about a month, the *elapsed* time from start to finish could be considerably longer. This is because gilding, dial and hand making, and case making were separate trades, so there could be significant delays while the watchmaker waits for these tasks to be done. And it is important to remember that, after gilding, the watchmaker has to clean out all holes, re-assemble the movement, and check and adjust it.

Of course, if the movement was based on a standardised ébauche, then the supply of dials, hands and cases would probably be done in less time. Even so, the elapsed time, from forging rough brass to having a finished movement ready for sale, would be much greater than a month.


There is no evidence to suggest that Perrelet marketed these movements himself, and he probably depended on établisseurs like Philipe DuBois to market his watches in Europe. As, naturally, most of the foreign retailers would prefer watches that were unsigned or signed with their names, it is not surprising that only one watch signed *Abram Louis Perrelet* is known to us.

One statement made by Jeanneret and Bonhôte needs comment:

... he occasionally made twelve watches each one having a different escapement, ...

It is difficult to accept this statement. Perrelet would have used the verge, cylinder, virgule and duplex escapements, but it is very difficult to think of another eight different escapements that he might have used.

More importantly, we must remember that Perrelet's main aim would have been to put food on the table. And so, to provide a living for his family, he would have made watches to sell, most likely ordinary verge watches. And only after that would he have considered experimenting with designs that might be difficult to make and which might not have a market. Certainly, experimenting with a self-winding watch would have been a risk, because it might lead to a waste of time and materials without benefits.



# **6: Other Swiss Makers**

## **6.1: Jonas Perret-Jeanneret**

Jonas Perret-Jeanneret is mentioned by Osterwald (1766, page 73; 2008, page 20):

The Seigneur Jonas Pierre Du Common is one of the most skilful clock makers, as the Seigneur Jonas Perret Jeanneret is for watches.

In a letter from Pierre Jacquet-Droz to Osterwald dated 31 January 1781 (Chapuis & Jaquet, 1952, page 144; 1956, page 156) we read:

I shall very soon start work on the small clock the Abbé [Desprades] is asking for. As for the perpetual watch he received from Mr Jonas Perret-Jeanneret, it is as resistant to running as to walking."

In a second letter, dated 4 February 1781, Pierre Jacquet-Droz writes:

As for the perpetual watch, he asked me to have it given back to Mr Perret, ...

The second letter is important because this same person is referred to as Perret and not Perret-Jeanneret.

Bourdin (2012) notes that Jonas Perret-Jeanneret was born in 1726, in Le Locle. The Internet site Sngenealogie (2012) states that Jonas Perret-Jeanneret was baptised on 3 March 1726, in Le Locle, and died between 1778 and 1781 (age 51). From the above letters, he must have died in 1781, aged 55, or later. Philipe DuBois mentions him in an inventory dated 9 December 1782 (DuBois, 1758-1824, *Inventory Book 1*, page 403), indicating that he was alive in that year.

## 6.2: Moÿse Gevril

Moÿse Gevril was born in 1749, in Le Locle, and lived at Crêt Vaillant in Le Locle (DuBois, 1758-1824, *Grand Livre A No. 1*, page 140). He also made self-winding watches, but unfortunately, with one exception, Chapuis & Jaquet (1952; 1956) and Sabrier (2012) do not provide dates for his watches. The exception, which is illustrated by Chapuis & Jaquet (1952, pages 179-180; 1956, pages 188-190) is dated 1781 by its mainspring. (The signature, *D. L. 9 c 14 janvier 1781*, may be that of Daniel Henry Lequeureux, living *sur le Cret* in Le Locle, and who was a spring maker used by Philipe DuBois between 1782 and 1797.) Three watches attributed to Gevril are illustrated by Sabrier (2012, page 167).

Chapuis & Jaquet (1956, page 188) state:

Gevril is the only watchmaker in the Neuchâtel Jura region, apart from Perret-Jeanneret, whom we have so far been able to trace as a maker of the "imitations" (contre-façons) mentioned in Perrot's letter to Osterwald. [See Figure 5-3.]

But as the known work of Gevril cannot be described as worthless counterfeits, this suggestion is not sensible.

### 6: Other Swiss Makers

The importance of these two makers is that they worked at the same time as Abram Louys Perrelet. However, there is no concrete evidence that they made self-winding watches before 1780. More importantly, there is no evidence to suggest that they *designed* self-winding watches, and it is likely that they produced watches to the designs of other people, which were not worthless.

## 6.3: Meuron

The role of the Meuron family is hard to assess. Chapuis & Jaquet (1952, pages 151-152; 1956, pages 162-163) note that the company Meuron & Cie had branches in Neuchatel, Le Chaux-de-Fonds, Geneva and Paris, and there are some self-winding watches signed by Meuron; one is illustrated by Sabrier (2012, page 167). Sabrier (2012, page 127) notes the close relationship between Meuron & Cie, who were établisseurs, and Jaquet Droz.

There are only two mentions of particular persons. First is the signature *Guglielmo Meuron* on a center-weight watch (described in Chapter 11, page 123). The second is Henri François Meuron, who was born in 1736 and is listed in Bourdin (2012).

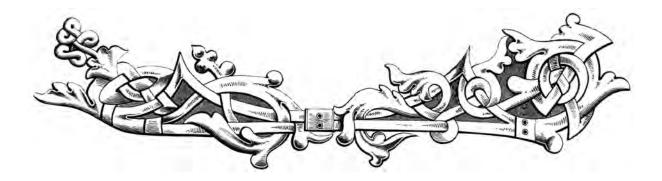
One interesting watch is that illustrated on the cover of this book. As shown on the cover, the weight appears to be signed with the three initials DHF, Figure 6-1. However, turned upside-down, Figure 6-2, it is clear that there are, in fact, only two initials M.C., raising the possibility that it was made by Meuron & Cie.



Figure 6-1



Figure 6-2



# 7: Hubert Sarton

# 7.1: Biography

The following biography is an amalgamation of information from several sources.

Hubert Sarton (1748-1828) was Belgium's greatest clockmaker and is renowned for his fine multi-dial skeleton clocks. He was born in Liège and baptised on 3 November 1748. From his early childhood he showed an aptitude for science and mechanics.

In 1762 he was apprenticed to his uncle, Dieudonné Sarton (1730-1782) and taught clock and watch making. On 1 March 1769 the 'Gazette of Liège' announced that 'Dieudonné Sarton has just completed a clock on which he worked several years, he completed it with his nephew and godson Hubert Sarton". Dieudonné also made an exceptional 8-day watch with reversed fusee around 1770-1780 (Flores, 2000). Very few watches have been built in this way. The inventor would have been Jean-Baptiste Leroy, the son of Julien




Figure 7-1

Leroy. The advantage of this arrangement with reversed fusee is to be able to place the meshing of wheels closer to the center of their axes, in order to prevent premature wear. In 1774 before leaving (in 1778 he moved to near Lyon) Dieudonné Sarton considered giving his business to his nephew and godson Hubert Sarton. (Fraiture, 2009, page 565.)

According to Delvenne (1829, pages 372-373), in 1768 Hubert Sarton went to Paris to work at the house of Julien Leroy, horologer to the King of France, where he was accepted with pleasure because of his ability. [Julien had died in 1759 and so he probably worked with Pierre Leroy, the eldest son of Julien.]

He returned to Liège when he was 24 years old and in 1772 Sarton was appointed Court Mechanic to Duke Charles Alexander, Prince of Lorraine. He was commissioned to make several clocks for the Duke, including a superb example with a moving dial.

He married Marie-Joséphe Lhoest and had eight children.

Sarton also enjoyed the patronage of the Prince Archbishop François Charles Alexander de Velbrock, whose court contacts no doubt helped Sarton a good deal, and who asked him to start a Science Society (the Société d'Emulation). By 1783 he had been appointed City Councillor and Treasurer.

### 7: Hubert Sarton

The subsequent invasion of Belgium by the French Revolutionary armies in 1794 undoubtedly led to a downturn in Sarton's business but this must have improved in the early 1800s as a number of clocks date from this period. (Although it is also said that in 1812, political events and reverses of fortune completely ruined him.)

On 9 December 1810 he placed an advertisement in the 'Gazette of Liège', where he offered for sale all his inventory of clocks, as well as pocket watches, regulators, travel clocks and clocks with multiple dials.

In 1817 Sarton was made a Brother in the Order of the Lion of Belgium.

Sarton was also an outstanding engineer, and he left many submissions, reports and scientific documents containing draft machinery he had designed for diverse activities, including a machine to extract coal, a windmill with rotating propellers, and a hydraulic machine to drain water and dry the Dutch polders. He is supposed to have invented the escalator.

He retired in 1820 and died at Liège on 18 October 1828 at the age of 80 years.

Some information on his work can be found in Sarton (1789, 2012) and Hognoul (1822, 2012), and a good study of his clocks is in Aghib (1972).

### 7.2: Documents

On Friday 3 July 1778, the *Avertissements de Liège* carried the following advertisement, Figure 7-2:



II. SARTON, Horloger & Méchanicien de S. A. C., a l'honneur de donner avis zu Fublic qu'il vient d'achever plusieurs Montres qu', par un méchanisme des plus simples, se remontent d'elles-mêmes, ayant pour moteur continuel le seul usage que l'on en fait. Il les vend à très-juste prix & les garantir. Il a aussi fini quantité d'autres Pieces d'Horlogerie, & entr'autres un Carrillon à différents airs, dont la délicatelle, l'harmonie & la précision sont l'admiration des Connoisseurs. Si quelques Amateurs destroient d'antres Pieces extraordinaires en Horlogerie, il se flatte de les exécuter à leur entière fatisfaction.

Figure 7-2

#### 7.2: Documents

H. Sarton, Horloger & Mécanicien to the S.A.C., has the honour to give public notice that he has just completed several watches that, by a mechanism of the simplest kind, wind themselves, needing for continual running only that one makes some use of them. He sells them at a very fair price & with guarantee. He also has made a number of other Horological pieces, & among others a Carillon with several airs, whose delicacy, harmony & precision make it the admiration of Connoisseurs. If some Amateurs are amused by other extraordinary Horological pieces, he will be flattered to make them to their complete satisfaction.

At some time during the next three months, Sarton submitted a selfwinding watch to the Paris Académie Royale des Sciences, Figure 7-3 (Academy of Sciences, 1778, title from page 328 left and text from page 330 left):

> Wednesday 16 December 1778 ... M. Sarton, horologist at Liège, has presented a watch that winds itself by the agitation while it is carried; Messers Leroy and Defouchy are nominated commissioners to examine it and give an account of it.

ercredi 16.5 L'arremble etant compose 20 M.M. Defouchy, honoraire. M. farton, borloger à Liege a présente. l'agitation de cetui qui la porto; M. M. denos es Defouchy out étés nommen Comminsaires pour l'essaminer es en rendre compte. M. Bucques\_a continue la lecture Dr.) 101 memoire) /

Figure 7-3

Then on Wednesday 23 December 1778, Leroy & Defouchy presented their report on the watch to the Paris Academy of Sciences. There are two copies of this report. The first (Flores 1993; Flores, 1995 pages 216-224; and Flores, 2009, pages 13-21) is the original report, hand-written by Leroy. The second (Academy of Sciences, 1778, pages 332 right to 335 left) is the clean transcript in the minutes of the Académie Royale des Sciences. The latter is presented here in full, Figures 7-4 to 7-6, interleaved with a complete translation; a few minor transcription errors have been corrected.

Messers Leroy and Defouchy submitted the following report.

We examined a watch presented to the Academy by Mr Sarton, watchmaker of Liège. This watch goes constantly without being wound, not by an effect similar to that by which an odometer marks the way, that is by the action of the knee when one walks, but only by the effect of a brass weight or a type of clapper, agitated by the movement which one has while walking. We will make known to the Academy the mechanics by which this effect is achieved, without speaking about the other parts of this watch, they being built about the same as others.

Two things are necessary so that a watch of this type fills its purpose well. It is necessary not only that it is wound up by the effect of the weight of which we will speak, but that while winding the watch still continues to go, without which there would be too many delays in its running. Here is how the things are laid out to meet these two conditions. But before speaking about it, it is necessary to remember that we said that this watch is built like ordinary watches, and there is a fusee and a barrel as in these watches.

#### 7: Hubert Sarton

This fusee turns on its arbor instead of forming a unit with it as usual, and it has below at its base a pinion of 10, placed so that it gears in a pinion of the same number carried by this arbor By this, when the arbor turns, it makes this pinion turn, and the large wheel which carries this fusee, instead of having a click in its recess, carries a small wheel of which the 30 teeth have their points directed toward the center. The fusee being placed on the large wheel, its pinion gears into this small interior wheel. By this provision the arbor of the fusee cannot turn without its pinion making the pinion of this fusee turn at same time, which being carried in the same direction pushes the large wheel in contrary direction. By this, if one supposes that one turns the arbor of the fusee in the direction that it is turned to wind the watch, one will make this fusee turn and in consequence one will wind the chain or the watch, and at the same time the large wheel will be pushed in the contrary direction to make the watch run as when it is drawn by the chain. This effect is, of course, produced by the movement of the weight about which we spoke.

This weight, located on top of the plate and mobile like a pendulum, carries under it a pinion and a small wheel with click-and-ratchet work, the purpose of which we will explain in a moment. The pinion gears in a wheel carried on the same plate which has a pinion under it, so that it is inside the frame. Finally this last pinion

A. Deroteus a li son observation des Pletion du 26 juin, gaite à fâles. Mandenne a reteau dates pour deus uneunous institution, l'un construction de la Boursole dout il a commence a se servir en. Avil 1977, Cautre, suites du momentes suo. Pletiose du 26 juin 1978.

M. Convette a prisente anni pour atenio Falo, un deusienes Menore sau l'action des deven utrins et manne sui les fels ritratique. Obterwatione astronomiques faiter aus châtene de farong, perdant Cantonind de D 278. par M. Mersuid.

M.M. Leroy et Defoudy sout fait lo rapport suivant\_\_\_\_\_\_ Nous avon esaning une montre presente

A cadémie par M. farto, horloger ID. a l'académie par M. farto, horloger ID. Keye- cette montre va constamment sans itre remontée, non pas par in effet semblable à celui parlequel un odomitre marque la ... founorie, ceol a dired que l'action ou parlaction du genniel quaid on marche, mais unuquement par l'effet d'une marche de cuire ou d'une copèce de batteut agité par le mouvement. qu'on se doime est marchant. nour allour faire connoître à l'académie la mecanique, parlaquette cet effet se fait saus nous arrêter a panter de sautres partier de cutte montred. ... etant D'auteura construiter à peuprier de .....

Deux chow som necessairen pour qu'une montre Descette copice remplise bien ton obje il fant non seulement quelle Dramoute paul effer Du battement Done nour renous de parles, mais encore qu'en se remontant la montre continue d'aller sans quoi il y auriore trops De retardo Dane sa. marche). Voice comment pour reinplin cer. Dup conditiona les chous von Disposen; main auparavan d'en parles il est necessaire) De 10 rappetter que nous avon Di que cotte montre est constraile comme les montres Ordinairen, et ainsi qu'il ya une fures et comme Dails as montres . im Cette Juse Towne two son arbre autien De faire corps avec lui comme al ordinaire) ... delle en Dersour à 1a base un pignon de 10, place De maniere) quil engrene Dann un piquon da mene nombre porte par cel arbies, Taula, quand larbies tourne), il fait tourner ce puppon et la graine roue quie porte celle fure autien Davois Dave tacremitered un cliquet, porte une pelite roue) Dour les dente au nombre De 30, out leuren pointer Diriugeer yera le centre. La gusce). place surla grande roue), son piquon engrine)

Figure 7-4

#### 7.2: Documents

gears in a wheel placed on the top of the fusee and which forms a unit with its arbor instead of the square of ordinary watches. It is now very easy to conceive the action of these various parts. One sees that the weight, receiving a rocking movement, for example in the direction that the watch is wound, will make the wheel in which its pinion gears turn and it then turns, by means of its pinion, that which is carried by the arbor of the fusee, making it turn at the same time in the same direction and thereby the chain will wind up as we said, etc., etc. Because one will well imagine, though we did not specify it, that the momentum of this weight is large enough to overcome the action of the spring on the fusee, and consequently to make it turn. We supposed that this weight went in one direction, but it could go in the contrary direction, which would produce a precisely opposite effect, which would disturb everything. To make all these various movements profitable, the author has placed a second small wheel with a pinion and click-and-ratchet work, very similar to that which forms a unit with the weight, so that it gears with that one, and that its pinion gears with the wheel which moves that of the fusee. Thus it is clear that by these double gears, the various movements of the weight always produce a movement in the same direction on the wheel that moves that of the fusee. It is good to note that the click-and-ratchet work are only necessary here, so that the

dans cette petite roue) interieure). Pau cette ... Disposition Carbo Dela fuse no peute tournes rausque son pignon ne fasse tourned en mene teun les puynon Se cetto funco) qui etand entraine ) his meno Du meno seur pourse en reur contraine la grande roue. ... Paula ti on suppose quelon tourne Carbre Dela funce du reus ou lon le tourne pour. montes la mointre, ou ferre tournes cette)fusee of paw coursequent on romontow lan chaine ou la montre en même teur que la grande row, tera pousice) en tens contraire), pour faire marcheola montro commo love. quelle est line pavla chaine). Cet effet bien entenda, roid comme il est produit paule. mouvement Du ballant Dour nour avour parle. Ceballand vitue surla platine De denus et mobile comme un pondale, porte pau ... Desiour un pignon et une polite roue avec un encliquetage Dout nour Dixour la roussile) Dans un moment. Ce piquon engrino Dana. une row ported turla même platine qui a un piquon endersour, ensorter qu'il setrouve Dans Interieur De la fage, Enfin a Deriner Sugnon engrand dans und autre roud place an sommer De la guse et qui fait corps avec son arbre à la place du croches des montres ordinairer. flest tren facile maintenant De

concerious le jou de ces differenter partier. On. voil que le Cattant recevant un mouvement De Calancement par exemple dans les tens où on remonte la montre, fora tourner la roue). Dans laquelie son piynon engrine et que celle of faisant tourned, paule ungen 20 101 pignon celle qui est portes paul arbie de la funée Ta feratourner en même tens du même seur el parla remontere la chaine commo nour l'avour Du boy caw on may meral bien guouque) nour ne layour pas specifie, que to monneur Decebattade en aster grand pour turunouten Caction Bu ressort sur la guice es par courrequien pour la faire tourner. nous abour suppose que ce ballance allois Dans un seure, mais ile pourrois alles dans le feux contraire ce qui produnois precisement un effer oppose quie-Deraugerois tout, four mettre Dons tous cer. Divern mouvemen à progu, l'auteur ales place une recorde petiter roue avecun piquon of un enclique lago entour soublable à celle. que fait corps avec le battant, de maniero, qu'elle eugrène) avec celle ci et que son bugnon engrienes aree la roue qui mino celle De las fuse, il est clair anni que par ce double .... engrenage) les differens monwanter du ballant. produisent toujours un monvement Dans (O. même) seur sur la roue) que mene) celle de la

#### 7: Hubert Sarton

pinions can turn independently of the wheels, and vice versa. Lastly, so that, when the watch is completely wound, it cannot be wound more, the chain guard carries a pin which goes through the plate and will engage in the notches of a plate which is under the weight, so that it is stopped by this pin, remains motionless and the chain is no longer wound.

To make an experiment with this watch one of us had it carried by his servant for the space of two thousand [paces] or there about, it was run down before, and the chain was wound up two turns.

It results from all this, that we state that this watch is well designed to produce its effect, but the need to have all the parts that it demands, causes a disadvantage which is not compensated by the small advantage of not having to wind it, and this disadvantage is all the space that these parts require, which deducts much from that which is necessary for others more important, like the verge escape wheel and balance. This watch is not absolutely new. The late Prince de Conti whom one knows was interested in watchmaking, had one of this kind, so we have been assured. But Mr Sarton claims that all those that were made before his did not have the property of running while being wound up, which much decreased their

fuele, ou seut bien que les enclique tayer ne. sout ici necessaires que pour que les pignous puiseut tourner indépendanment des roiter ... et sie verse, cufus, pour que les pour nontre tout au haut ne puisse par l'être davantage le gue chien porte me cheritle qui traverse. la platine et va s'engager dans les entaites d'une plaque qui est au dessous du battant, ... ousorte qu'arrêtés par atte chevitle il Demeure immobile et la chaîne n'est plus remontée. l'une plaque les périme de cette montres chin de nous la gait porter parson donnestique peudant les pace de deus mille ou à peupres. ette etoit au bas auparavant, la chaîne se. Irouva remontée de deus tours.

Je resulter de tout ce que nous venous ...... d'opposen que este montre est bien imagines pour produire son effet, mais que la nécessité de logen touter les pièces qu'il Demand, ..... donne lieu a un inconvénient qu'i nést par compensé par le petit avantage don nése par compensé par le petit avantage don nése par compensé par le petit avantage don nése par par la peine de la remontiver cer inconvénient est toute la que Demand ces pièces qui retrienche beaucoup de cette qui est cermine hecessaire à d'autres plus importantes, comme la roue de remontre est le balancier, cette montre n'est pas absolument nouvelle, feu ..... M le brince de Continguon sait qui etoit .... curieus d'horlogeried, en avoir une danne, genre à ce que l'on nous a assuré, main M. farton prétein que touten cellen qui out été fatton avan la sienne, n'avoient par la proprieté d'atter peudant qu'etten to remontoient, ce que d'atter peudant qu'etten to remontoient, ce que d'atter peudant qu'etten to remontoient, ce que d'atter poula, beaucoup de loud ménité, comme nour l'avonn fait observer, et comme la sienne a at avantage, nour croyons à cetequite qu'ette ménités l'approbation de serve la sienne, comme ingénieus ement dis pose (d'adénue, comme ingénieus ement dis pose) pour pouvoir se remonter ausi, par le e monvement qu'une montre recoit en la portant.

Nour mone e samme du mine) AC. funtor, une budictes qu'it n'avoit présentés). à l'aradonne que pour tala faire rour esuniquement capéadant donn en Deine que ) nou d'inimes deuponnes.

Cotto pour la varia particulante) que l' cotto Do faines provision le Cadran qui ori. Detacte De la borte, l'orisonta lonien à droites et à gauches pour qu'on prussos voir Choures dans difference qu'on prussos voir Choures dans plusiones conditores, connaderan essengete dans plusiones conditores in Gatteriers qui formeroine d'ifference sougles entres euso, done nue Eglis & La plus grainde difficulte dans mos prosidute de printe de faireau a quine que printent le mouroment de faireau les auguitters vien second aucun et fiesent

Figure 7-6

### 7.2: Documents

merit. As we remarked, and as his has this advantage, we believe in this respect it deserves the approval of the Academy, as ingeniously laid out to be able to also wind itself by the movement which a watch receives while carrying it.

The Prince de Conti mentioned above is Louis François de Bourbon, born 13 August 1717, died 2 August 1776.

In addition, there is a drawing, Figure 7-7.

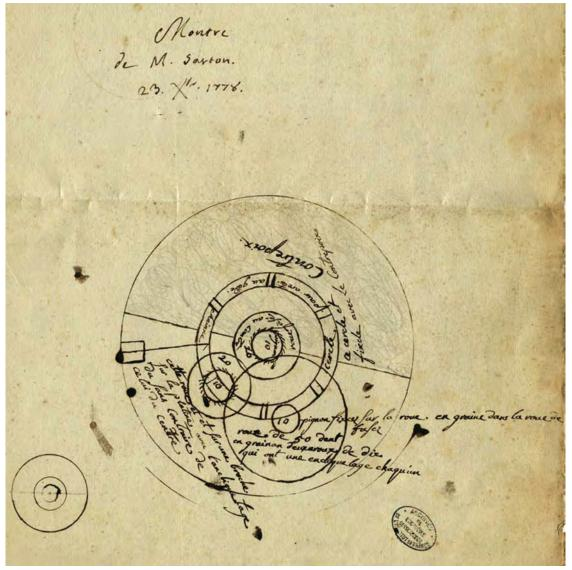


Figure 7-7

This drawing, about 30 x 30 cm, was not found until September 2009, some 53 years after the first publication of the report (Chapuis & Jaquet, 1956, pages 66-68). It may be one of the drawings mentioned in Hognoul (1822, page 29; 2012, page 15) in which Sarton wrote:

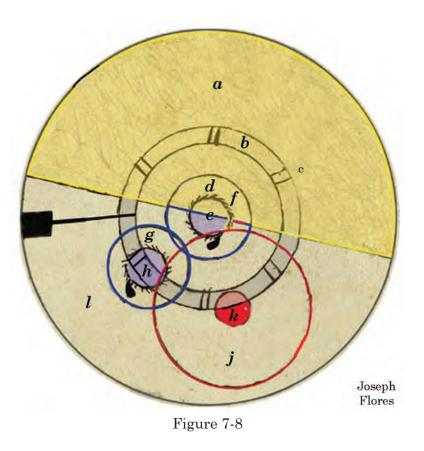
It was around the same time [1778] that I found myself, in connection with the mechanical arts, in contact with this erudite Academy, and particularly with my compatriot Mr Morand, intimate adviser to S.A.C. the Prince of Liège, and librarian of the Royal Academy of Sciences in Paris. It was, I say, around this time that he wrote to me: I request from you urgently, Sir, to agree to give me, for the Academy, the drawings that I promised that you would supply.

### 7: Hubert Sarton

Unfortunately Figure 7-7 is not signed. Also, this quote suggests that Sarton may not have gone to Paris and delivered the watch to the academy himself, but got Morand to do so on his behalf.

Figure 7-8 is a diagram based on the 1778 drawing in Figure 7-7 together with translations of the text on the original:

- a Counterweight.
- **b** Notched ring to stop winding by means of the chain guard.
- c The notched ring is fixed to the counterweight.
- **d** Wheel fixed to the counterweight.
- e Pinion of 10 leaves.
- f Wheel with 20 teeth.
- **g** Wheel with 20 teeth.
- h Pinion of 10 leaves.
- j Wheel of 50 teeth gearing with the two wheels of ten teeth which each have click-and-ratchet work.



- *k* Pinion of 10 leaves fixed to the wheel gearing with the wheel of the fusee.
- *l* This wheel is on a post on the plate with click-and-ratchet work in the opposite direction to that of the wheel in the center.


As we will see, the description at l and the clicks on the drawing are incorrect; the clicks must act in the same direction.

# 7.3: Explanation of the Rotor Mechanism

We will now explain the mechanism of the watch described in the 1778 report. To do this:

- (1) The parts of the 1778 report by Jean-Baptiste Leroy and Defouchy will be examined in order.
- (2) The automatic movement which is in the Patek Philippe Museum, Figures 7-9 and 7-10, will used to illustrate the explanation, showing, at the same time, that it is technically identical to the watch supplied by Sarton to the Royal Academy of Sciences at Paris. This watch is known as the *Leroy watch*, after the person who found it, Léon Leroy (1949), and it is the watch studied by Chapuis & Jaquet (1952)

and 1956). It is one of five currently known movements which are all technically identical. (Indeed, for all we know the *Leroy watch* may have been the watch submitted by Sarton.)



All photographs of the *Leroy watch* were taken by Joseph Flores in the workshop of the Patek Philippe Museum, on 20 January 2007.

Two things are necessary so that a watch of this type fills its purpose well. It is necessary not only that it is wound up by the effect of the weight of which we will speak, but that while winding the watch still continues to run, without which there would be too many delays in its running. ... But before speaking about it, it is necessary to remember that we said that this watch is built like ordinary watches, and there is a fusee and a barrel as in these watches.

Before looking at the watch, it will be useful to make some things clear. Although this may repeat the obvious, it is necessary in order to make some observations.

An *ordinary* watch of the time used the verge escapement. Unfortunately, this escapement has a serious defect: Its rate, and hence the rate of the watch, varies significantly according to the power provided by the mainspring through the train. This is so serious that the escapement has to have a mechanism to even out the power from the mainspring; without it the performance, not particularly good at the best of times, would be unacceptable.

As a result, other than a few, very rare exceptions, all verge escapement watches have fusees, as in Figure 7-11.

The first consequence of using a fusee is its main drawback; it has to be able to rotate both clockwise and anti-clockwise. From the perspective of Figure 7-11, to wind the watch the fusee must be turned anti-clockwise to draw the chain off the barrel. But during this time, the first wheel of the train, mounted on the fusee, cannot turn with it, or it would drive the train backwards. Then, when the watch runs, the fusee must turn clockwise to drive the first wheel and the train.



Figure 7-11

### 7: Hubert Sarton

This is easy to achieve. Essential to the operation of a fusee is the click and ratchet connecting the body of the fusee to the first wheel of the train under it. In Figure 7-12 the ratchet 1

in the base of the fusee meshes with the click 2 (activated by the spring 3) on the loose first wheel. During winding, the ratchet teeth slide over the click, allowing the chain to be wound without the first wheel moving. Then, during running, the click meshes with the ratchet and the first wheel is driven by the chain and mainspring.

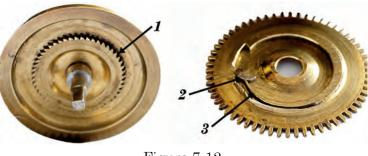


Figure 7-12

The second important consequence of the fusee is that *during winding no power from the mainspring reaches the train*, because the first wheel is not being driven by the click and ratchet.

This was not a problem with ordinary watches of the time. Their inaccuracy could be measured in minutes, not seconds, and the short, intermittent time that the train looses power, because the key is being turned, was insignificant. And so these watches did not have *maintaining power*. The problem only became serious when much more accurate watches, in particular chronometers, were developed and when fractions of a second mattered. The common maintaining power developed by John Harrison then became standard in watches with fusees, even in ordinary watches that did not really need it. But it could only supply a very small amount of power, sufficient for the time when a key was being turned but not much more. Which is presumably why even modern chronometers with fusees are wound with a key and not a crank; continuous winding for several seconds could stop the watch.

Although these two features of fusees, the need for them to turn both ways and the lack of maintaining power, did not matter in ordinary watches, they become major problems in the context of self-winding watches. It is clear from the above quote that the design intended to remove the disadvantage of ordinary fusees, and therefore to enable the watch wind and run simultaneously.

This fusee turns on its arbor instead of forming a unit with it as normal, and it has in its base a pinion of 10, placed so that it gears into a pinion of the same number carried by this arbor. By this, when the arbor turns, it makes this pinion turn.

Thus the arbor and body of the fusee are separate and, looking up into the base of the fusee, there is a pinion of 10, as in Figures 7-13 to 7-15.

In Figure 7-16 the arbor of fusee is placed on the body of the fusee, under which the pinion turns on a stud. It is specified that the pinion on this arbor also has 10 leaves.

The large wheel that carries this fusee, instead of having a click in its recess, carries a small wheel of which the 30 teeth have their points directed toward the center.

Figure 7-17 shows this first wheel. The comparison is obvious, and up to now the fusee of the automatic movement in the Patek Philippe Museum agrees perfectly with the fusee of the movement deposited by Sarton and described by the two reporters Leroy and Defouchy.



Figure 7-13

Figure 7-14

Figure 7-15




Figure 7-16

Figure 7-17

The fusee being placed on the large wheel, its pinion gears into this small interior wheel. By this provision the arbor of the fusee cannot turn without its pinion making the pinion of the fusee turn at same time, which, being carried in the same

direction, pushes the large wheel in the contrary direction. By this, if one supposes that one turns the arbor of the fusee in the direction that it is turned to wind the watch, one will make the fusee turn and, in consequence, one will wind the chain or the watch. And at the same time the great wheel will be pushed in the contrary direction to make the watch run, the same as when it is drawn by the chain.

Figure 7-18 shows the positions of the pinion and the arbor when placed in the first wheel.

The diagram in Figure 7-19 shows the various movements of the wheels.



Figure 7-18

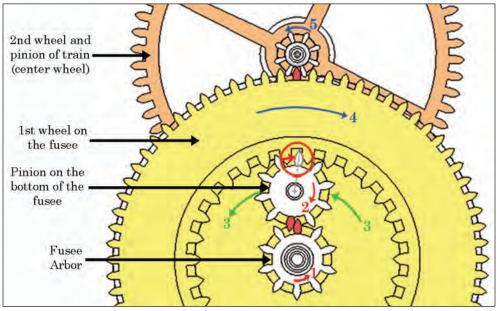


Figure 7-19

When the fusee arbor turns anti-clockwise (in the direction of the red arrow 1), it turns the satellite pinion that is attached to the fusee base. This pinion has two simultaneous motions:

- (1) The pinion turns on itself clockwise (in the direction of the red arrow 2). This produces a reactive effect of its teeth at the point of contact with the internal teeth of the first wheel, indicated by the red circle and the direction of the red arrow inside it. This effect pushes the first wheel on the fusee clockwise in the direction of the blue arrow 4, which makes the first wheel of the train turn anti-clockwise 5, in order to make the watch run. Thus the mechanism provides maintaining power.
- (2) Simultaneously, the pinion moves anti-clockwise in the direction of the green arrows *3*, orbiting around the pinion on the fusee arbor. This causes the cone of the fusee, to which it is attached, to turn in the same direction, and thus to wind up the chain and wind the watch.

It must be remembered that these wheels are not turning loosely, but under the opposing forces produced by the mainspring and the self-winding mechanism. Further, because the fusee has no click-work, without the winding mechanism the mainspring would always draw the chain off the fusee and onto the barrel, and the watch could not be wound. Clearly the force of the winding mechanism must be greater than the counteracting force of the mainspring.

In contrast, when the self-winding mechanism is not active (because the watch is not moving, or it is fully wound) the behaviour of the fusee is that in Figure 7-20.

As the mainspring pulls the chain off it, the fusee cone with its satellite pinion is rotating clockwise (green arrows 3). Because the fusee arbor is not turning, the satellite pinion has to turn clockwise (red arrow 2) and it drives the first wheel clockwise as before.

Figure 7-21 gives a diagram of the complete fusee.

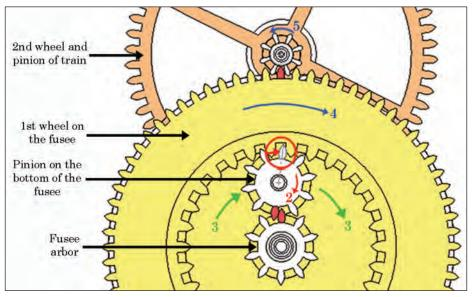


Figure 7-20

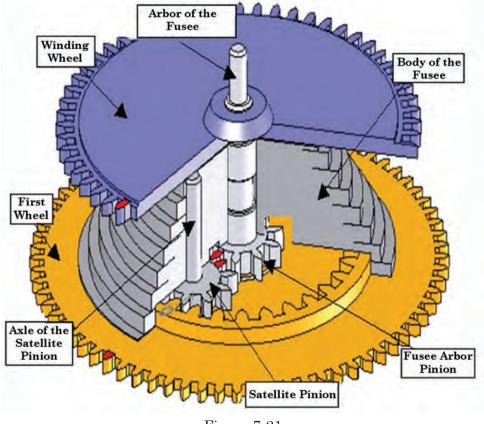


Figure 7-21

We have described how the fusee functions, and now we need to understand the mechanism that makes the arbor of the fusee turn, so that all the actions are done automatically.

This effect, of course, is produced by the movement of the weight about which we spoke. This weight, located on top of the plate and mobile like a pendulum, carries under it a pinion and a small wheel with click-work, the purpose of which we will explain in a moment.

Figure 7-22 is an *underneath* view of part of the weight; that is, from the front of the watch. The small driving wheel is screwed to the weight and carries the click that acts in the ratchet on the loose driving pinion. (This loose pinion with its integral ratchet is shown separately.)

The pinion gears with a wheel carried on the same plate that has a pinion under it, so that it is inside the frame. Finally, this last pinion gears in a wheel placed on the top of the fusee and which forms a unit with its arbor instead of the square of ordinary watches.

In Figure 7-23 the driving pinion under the weight has been put by itself on the pivot shank on which the weight turns, and one sees it gearing with the intermediate wheel placed on the plate. That wheel has a pinion under it, so that it is inside the frame. Figure 7-24 shows this intermediate wheel and Figure 7-25 shows the pivot shank on which it turns. In the hole for the pinion we see 3 teeth, which are part of the winding wheel placed on the fusee, as shown in Figures 7-10 and 7-21.

It is now very easy to understand the action of these various parts. One sees that the weight, receiving a rocking movement, for example in the direction





Figure 7-22



Figure 7-23




Figure 7-24

Figure 7-25

that the watch is wound, will make the wheel in which its pinion gears turn, and it then turns, by means of its pinion, that which is carried by the arbor of the fusee, making it turn at the same time and in the same direction, and thereby the chain will wind up as we said, etc., etc. Because one will understand, though we did not specify it, that the momentum of this weight is large enough to overcome the action of the spring on the fusee, and consequently to make it turn.

#### 7.3: Explanation of the Rotor Mechanism

We supposed that this weight went in one direction, but it could go in the contrary direction, which would produce precisely the opposite effect and which would disturb everything. To make all these various movements profitable, the author has placed a second small wheel with a pinion and click-work, very similar to that which forms a unit with the weight, so that it gears with that one, and that its pinion gears with the wheel which moves that of the fusee.


In Figure 7-26 the 2 small driving wheels gear together, and in Figure 7-27 their respective pinions gear with the intermediate wheel.



Figure 7-26

Figure 7-27

It is clear that, by these double gears, the various contrary movements of the weight always move the intermediate wheel and the winding wheel mounted on the fusee in the same direction.



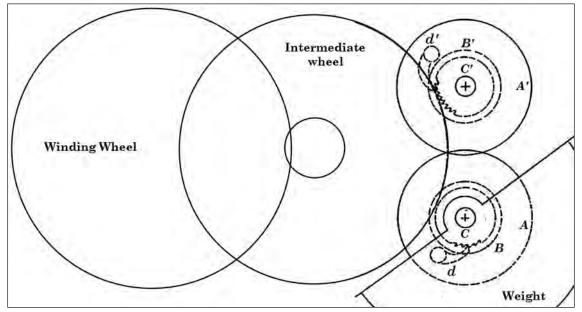


Figure 7-28

There are two possibilities, Figure 7-28:

- (a) The weight turns anti-clockwise: Wheel A, which is fixed to it, turns anti-clockwise and its click d turns the ratchet C and its atached pinion B, which then turns the intermediate wheel clockwise. The intermediate wheel turns the winding wheel on the fusee arbor anti-clockwise, which winds the watch. While this is happening, the wheel A' is turned clockwise by wheel A and its click d' rides over the ratchet C' freely. Also, the intermediate wheel is turning the pinion B' anti-clockwise.
- (b) The weight turns clockwise: Wheel A turns clockwise and its click rides over pinion C freely. But wheel A turns wheel A' anti-clockwise and its click d', turns the ratchet C' anti-clockwise, and its pinion B'makes the intermediate wheel turn clockwise, winding the watch. As this happens, the intermediate wheel is turning the pinion B anti-clockwise.

Thus the intermediate wheel always turns clockwise and winds the watch.

It is essential that we distinguish two different ways in which loose ratchets can function:

- (a) *Driven*: The ratchet is driven by the click attached to the wheel. This is the situation described above.
- (b) Driving. The ratchet drives the click and hence the wheel. Because the fusee does not contain a ratchet and click, the mainspring is continually trying to turn the fusee arbor clockwise, and consequently trying to turn the intermediate wheel anti-clockwise and both ratchets clockwise. But this is impossible, because it means both wheels A and A' would have to turn clockwise which, as they mesh, cannot occur.

That is, the ratchets are simultaneously driving and being driven.

It should be noted that the wheel A' and pinion C' are essential. Consider Figure 7-29. As in (b) above, the mainspring is trying to turn the ratchet B clockwise. So when the weight

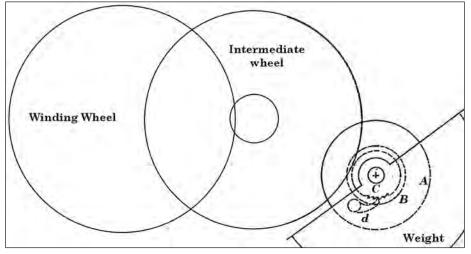


Figure 7-29

rotates clockwise, which it must, the intermediate wheel will be free turn anti-clockwise, being driven by the mainspring pulling the chain *off* the fusee, and drive the pinion C clockwise. This clockwise motion is limited by the click d, but it will be enough to unwind the chain off the fusee by about the same amount that it had been wound on (unless the weight turns a full circle). So it will be impossible to wind the watch.

This problem can be easily solved by adding a second click acting in the ratchet C and facing in the same direction, but mounted on the plate. This click will prevent the pinion rotating anti-clockwise. Obviously such a system is less efficient because the weight only winds the watch when turning one way.

It remains to explain the stop-work.

In any watch with self-winding it is necessary to stop the winding operation when the main spring is completely wound, in order to prevent the mainspring or some other part breaking. This is still true for modern self-winding watches, however this effect is usually produced by a sliding brace on the end of the mainspring, which allows the main spring to slide inside its barrel when it is fully wound. This design dates from the middle of the 19th century.

Ordinary fusee watches also need to stop the winding operation when the main spring is completely wound, and they do this by means of a *chain guard*. The top of the fusee has a beak  $\boldsymbol{b}$ , Figure 7-30. The chain guard  $\boldsymbol{c}$ , Figure 7-31, is a small lever mounted on the inside



Figure 7-30

Figure 7-31

of the top plate, with a spring  $\boldsymbol{s}$  which holds it away from the plate; this is an underneath view of the plate.

Normally, as the fusee rotates during winding and running, the beak of the fusee passes freely between the chain guard and the plate. But as the watch is wound the chain progresses up the fusee until, at the last turn, the chain presses the chain guard up towards the plate and it then obstructs the fusee beak, preventing the fusee turning further. As the watch runs, the chain moves down the fusee, releasing the chain guard, and the beak again passes freely.

The watch described in the report modified this design so that the chain guard blocks the rotating weight instead of the fusee. As the report says:

Finally, to prevent the main spring being wound up any more, because it is already at its maximum, the chain guard carries a small pin which protrudes through the plate, inside the slots of a ring attached below the rotating weight.

Therefore, when the mainspring is completely wound, the rotating weight is blocked and can no longer move. This system is shown in Figure 7-32. Its action is obvious.




Figure 7-32

Finally, the reporters noted that:

It results from all this, that we state that this watch is well designed to produce its effect, but the need to have all the parts that it demands, causes a disadvantage which is not compensated by the small advantage of not having to wind it, and this disadvantage is all the space that these parts require, which deducts much from that which is necessary for others more important, like the verge escape wheel and balance.

Figures 7-9 and 7-10 illustrate this disadvantage, where the balance and escapement have been moved to a limited area on the edge of the plate.

# 7.4: Planetary Gears

The design of the fusee, which uses *planetary gears*, deserves special attention. In general, a planetary gear system has the form shown in Figure 7-33, where:

- *s* is the *sun* gear with *Ns* teeth, mounted on the central arbor.
- p are the *planet* gears with Np teeth, mounted on the *carrier* c.
- **a** is the annular gear (shown in black) with **Na** internal teeth.

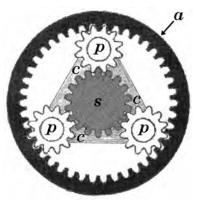


Figure 7-33

Thus there can be three concentric axles, which are attached

to the sun gear, the planet gear carrier and the annular gear. Attaching axles to the planet gears is very difficult; as well as turning on their centers, they pirouette around the center of the system, the center of the sun gear.

Normally the formula relating these gears is expressed in speeds, turns per second. But in the context of horology the speeds are not important and it is more useful to consider the relative number of turns.

To derive the formula for the motion of the sun, carrier and annulus, first note that the number of turns of each component, although related, is arbitrary. If we make one component rotate a fixed number of turns, the other two can rotate varying, related numbers of turns. So instead of looking at absolute values we will examine the relative numbers of turns with respect to the carrier.

If **Ts**, **Tc** and **Ta** are the number of turns of the sun gear, the carrier and the annular wheel, then we want to find the ratio of the turns of the sun gear and the annular wheel *with respect to the carrier*; that is:

$$(Ta - Tc) / (Ts - Tc)$$

As the motion of the carrier is irrelevant, this ratio is determined by the number of teeth of the wheels and is:

-NsNp / NpNa = -Ns / Na

This is is negative because the sun and the annulus rotate in opposite directions. That is:

(Ta - Tc) / (Ts - Tc) = -Ns / Na

Re-arranging, we have:

Na (Ta - Tc) = -Ns (Ts - Tc)

And so:

$$NaTa + NsTs = (Na + Ns) Tc$$

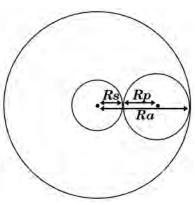
All gears must, of course, have identical teeth in order to mesh correctly. This leads to an important constraint.

Let Rs, Rp and Ra, Figure 7-34, be the radii of the pitch circles of s, p and a. As these pitch circles touch it is necessary that Ra = Rs + 2Rp and consequently their circumferences are related by

 $2\pi Ra = 2\pi Rs + 2\pi 2Rp$ 

Now if **D** is the common tooth and space distance, then the circumferences of the gears are **DNs**, **DNp** and **DNa** respectively, so **DNa** = **DNs** + 2**DNp** or **Na** = **Ns** + 2**Np**, and the planetary gear formula can be rewritten as:

(2Np + Ns)Ta + NsTs = (2Np + 2Ns) Tc



In practice, one of the three axles is locked and the turns T for that axle are zero. Then one axle provides the input and another the output. There are three possibilities:

- (a) Ts = 0, the sun gear is locked: Then (2Np + Ns) Ta = (2Np + 2Ns) Tc. Note that Ta and Tc are either both positive or both negative. This means that the annular gear and the carrier rotate in the same direction.
- (b) Ta = 0, the annular gear is locked: Then NsTs = (2Np + 2Ns) Tc. Again, the sun gear and the carrier rotate in the same direction.
- (c) Tc = 0, the carrier is locked: Then (2Np + Ns) Ta = -NsTs. In this case the sun gear and the annular gear rotate in *opposite* directions.

In the case of the rotor watch fusee described in Section 7.3 above: s, the sun gear, is on the fusee arbor; p, the planet gear, is mounted on the fusee cone c (the carrier); and a, the annular gear, is part of the first wheel of the watch train mounted under the fusee. As we have Ns = Np = 10 the constraint means it is necessary that Na = 30, which is the case. Then:

- (a) Winding: The input is s from the fusee arbor and the output is c to the fusee cone. The first wheel, attached to a, is locked by the rest of the watch train. (It is of course rotating, but very slowing relative to the other gears and so is effectively stationary during winding.) In this case Ta = 0 and for one turn of the fusee cone, Tc = 1, we have NsTs = (2Np + 2Ns). As Ns = Np = 10, Ts = 40/10 = 4. That is the fusee arbor must turn four times anti-clockwise to turn the cone once anti-clockwise.
- (b) *Running*: The input is from c, the fusee cone and the output is to a, the first wheel. The fusee arbor s must be locked; if it was not, the fusee cone would turn the arbor and no power would go to the train. So Ts = 0 and

(2Np + Ns) Ta = (2Np + 2Ns) Tc.

Thus, for one clockwise turn of the fusee cone, Ta = 40/30 = 4/3 turns clockwise. This ratio means that the mainspring needs to be stronger to provide the same power to the train as would occur with a normal fusee.

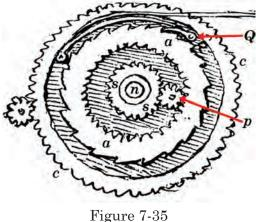
This situation can only occur when the self-winding mechanism is inactive and stops the fusee arbor from turning; that is, the watch is stationary or the mainspring is fully wound. Otherwise case (a) applies. (c) Maintaining power: First, if the planet gear carrier is locked and Tc = 0, then (2Np + Ns) Ta = -NsTs

and the annular gear rotates in the opposite direction to the sun. While the watch is being wound and the annular gear is locked, the torque created by the selfwinding mechanism (or by turning a key) acts on the first wheel of the train in the opposite direction, that which is required to run the watch.

Although planetary gears are very old, the earliest relevant design for a fusee is that

described by Huygens in 1683 (Huygens, 1934); see Figure 7-35 (this figure has new labels to be consistent with the planetary gear terminology above).

This mechanism, designed to provide maintaining power, differs from the rotor watch in two ways. First, it has a ratchet and click **Q** linking the fusee cone and the first wheel, as in ordinary fusees. And second, compared to the rotor watch fusee, the roles of the fusee cone and the first wheel are reversed, the fusee cone becoming the annular gear a and the first wheel becoming the planet gear carrier *c*. That is, the combined annular gear



and ratchet a is fixed to the cone, and the planet gear p is fixed to the first wheel. Which means, when the watch is wound by turning the sun, the carrier is fixed (Tc = 0) and

(2Np + Ns) Ta = -NsTs

Consequently:

(a) Winding: The fusee arbor **s** is turned *clockwise* and the output is to the fusee cone a, which turns *anti-clockwise*. The first wheel c is locked by the train (see above) and the carrier cannot move. As the cone rotates, the click Q, attached to the first wheel, slides over the ratchet, attached to the fusee cone, and has no effect. So, for the planet gear p to turn, it necessarily creates a clockwise force on the carrier, providing maintaining power.

Note that this design is inferior, when compared with the rotor watch, because the key has to be turned in the counter intuitive direction to wind the watch.

(b) Running: The input is from the fusee cone and the anular gear a, and the output is to the carrier c, the first wheel. This is achieved by the ratchet and click; as the ratchet rotates with the fusee cone, the click forces the first wheel to rotate with it, and both turn as a single unit. So in the formula given above, Tc = Ta and:

NsTs = (2Np + 2Ns) Ta - (2Np + Ns) Ta = NsTa

That is Tc = Ta = Ts and all three parts rotate together as in an ordinary fusee.

In fact, if any two components of a planetary system are locked together then all three components move together and the gears are locked.

Huygens suggests using a 2:1 ratio so that the key is turned twice to turn the fusee cone once; that is, Na = 2Ns. As the constraint requires Na = Ns + 2Np, then Ns = 2Np. For example, *Np* = 8, *Ns* = 16 and *Na* = 32.

Later, Thiout (1741, volume 2, page 383 and Plate 38) described a clever, if pointless mechanism to enable a fusee to be wound while turning the key in either direction, aptly named a *drunken fusee*; see Figure 7-36.

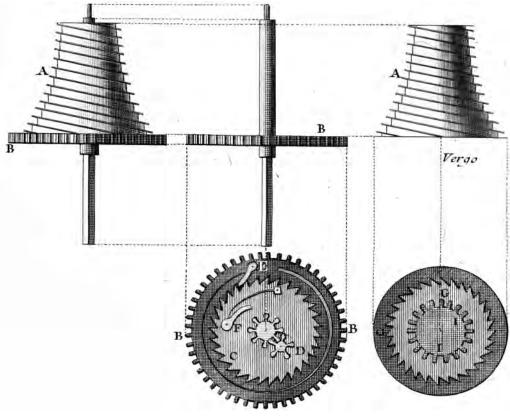


Figure 7-36

The problem here is to devise a mechanism so that, during winding, the fusee cone always rotates anti-clockwise irrespective of the direction in which the arbor rotates.

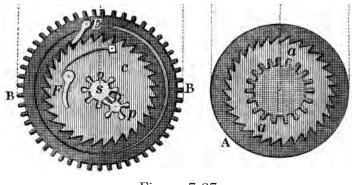
Fusee of a Watch that winds to the right & to the left, by Mr Vergo.

AB is the mounted fusee; one then sees it separated from its wheel in Fig. A B. BB is the wheel upside down which represents Mechanism. C is a ratchet; it carries a pinion D of 6 that gears in a pinion of 8 that is fixed onto the arbor. E, F are two clicks, the click E retains the ratchet C, & the click F retains the second ratchet G placed in the base of the fusee. This ratchet is made of a circle toothed internally at the place I to gear in the pinion of 6, so that when one normally winds the Watch the two ratchets act together, but when one winds it the wrong way, the ratchet C remains fixed, & the fusee acts by the means of an intermediate pinion & the second ratchet G, in this case the fusee goes much more slowly; the convenience which is in this fusee made him give it the name of the drunken fusee. Indeed, one can by its Mechanism do nothing to force in the Watch, because which ever way you turn it, it always winds the movement. Mr Vergo does not claim to be the first who made these fusees, since he based this only on what he had heard of the first ones that are very old.

The original drawing in Figure 7-36 is both wrong and confusing. To understand the mechanism, Figure 7-37 corrects an error in the position of the click F, and it also changes the view of the bottom of the fusee so that both it and the first wheel are viewed from

above; that is, the former is a "transparent" view through the fusee cone. The figure has some different labels to match the terms we are using.

Another problem is that Thiout's drawing shows the different parts at the wrong size. First, as in Huygens's fusee, a is a (steel) ring with the annular gear teeth on the inside and a ratchet on the outside. Obviously the annular gear must be large enough to fit around the planet gear p, which it is not. Second, the carrier c, a (steel) disk





with ratchet teeth on the outside, must be much larger than a so that its click F can mesh with the ratchet on the outside of a. The two steel pieces are, of course, on different levels, the carrier c being under the annular gear a.

To achieve the desired effect, the planet gear carrier c is loose, linked to the rest of the mechanism by the two clicks E and F, and the annular gear a is rigidly attached to the fusee cone. Then:

- (a) *Running*: When the watch runs the fusee cone, with a attached, rotates clockwise. The ratchet on a meshes with the click F and forces the loose planet carrier c to rotate clockwise. In turn, its ratchet meshes with the click E mounted on the first wheel B and so forces the first wheel to turn clockwise. In this situation, the annular gear a and the planet carrier c are locked and rotate together, Ta = Tc; so the fusee arbor s rotates with them.
- (b) Anti-clockwise (normal) winding: This is the same as running but in reverse. When the fusee arbor s is rotated anti-clockwise, it causes the planet gear p to rotate clockwise and simultaneously attempt to turn the planet carrier anti-clockwise. But the click F locks the carrier to the annular gear a through its ratchet and so Tc = Ta. As the planetary gears are locked, Ts = Ta and winding is the same as in an ordinary fusee.
- (c) *Clockwise winding*: When the fusee arbor s is rotated clockwise, it causes the planet gear p to rotate anti-clockwise and simultaneously attempt to turn the planet carrier c clockwise. But the click E locks the carrier and so Tc = 0 and

(2Np + Ns) Ta = -NsTs

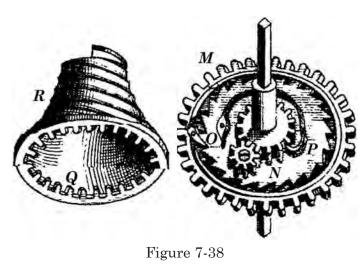
That is, the annular gear and the fusee cone rotate anti-clockwise.

Using Thiout's tooth counts, 18Ta = -8Ts and so for Ts = 1, Ta = -4/9. Thus it takes about 2 turns of the key to turn the fusee once. Note that in the illustration Na = 19 which is incorrect; it should be 18.

(d) Maintaining power: Maintaining power can only be provided to the first wheel B when the carrier c is turning clockwise and power is provided through the click E. As the carrier rotates anti-clockwise in (b) there is no maintaining power when the fusee is wound in the normal direction.

In 1742, Massotéau de Saint Vincent claimed he was the inventor of this design (Paris, 1742, pages 1667-1671), and his fusee is shown in Figure 7-38.

The drawing is confusing because the action of the click P is not clear. However it prevents the sun gear from turning anti-clockwise relative to the planet carrier N. (Also note that a fold in the paper has hidden part of the fusee cone.) So:



- (a) *Running*: When the watch runs the chain rotates the fusee cone R clockwise. In turn, the annular gear Q tries to turns the planetary gear clockwise and the sun gear anti-clockwise. However, the click P prevents this movement and locks the sun and the planetary carrier N together. So, as above, the fusee cone, carrier and fusee arbor rotate clockwise together. And, because of the click O, the first wheel M rotates with them, running the watch.
- (b) Anti-clockwise (normal) winding: This is the same as running but in reverse. When the fusee arbor is rotated anti-clockwise, the click P locks the sun and the planet carrier N together. As before, this causes the planet gear to turn the annular gear anti-clockwise and the watch is wound.
- (c) Clockwise winding: When the fusee arbor is rotated clockwise, the click P is no longer active and the sun and the carrier N can turn separately. So the planet gear rotates anti-clockwise and simultaneously attempts to turn the planet carrier clockwise. But the click O locks the carrier and so Tc = 0 and therefore we have (2Np + Ns) Ta = -NsTs, and the annular gear and the fusee cone rotate anti-clockwise.

Using Massotéau's tooth counts, Ns = 12 and Np = 8, 28Ta = -12Ts and so when Ts = 1, Ta = -3/7.

(d) *Maintaining power*: Massotéau states his design always provides maintaining power, whether the key is turned clockwise or anti-clockwise. But as with Vergo's fusee, maintaining power can only be provided to the first wheel M when the carrier N is turning clockwise and power is provided through the click O. As the carrier rotates anti-clockwise during normal winding (b) there is no maintaining power in this case.

Massotéau states that Thiout's fusee "in the manner that he shows it, cannot run, nor work." As we have seen, because the click is placed incorrectly, this is true. But Massotéau is not above criticism. In the same article he illustrates and describes a ship's capstan that uses planetary gears. But in both he has omitted an essential wheel. We pity the sailors using it, for they would walk around endlessly without achieving anything!

#### 7.4: Planetary Gears

Finally, about 1771 John Arnold used planetary gears in at least three chronometer fusees, and Mercer (1972, pages 31 and 35, plates 29, 30, 41 and 42) illustrates two different fusees. These are the same as the rotor mechanism fusee described above, except they include a ratchet and clicks. So the planet gear is mounted on the fusee cone, the carrier, and the annular gear is part of the first wheel.

The first fusee, Figures 7-39 and 7-40, has a ratchet mounted on the fusee arbor and two clicks mounted underneath the first wheel. Figure 7-39 is a composite of two photographs showing the view from the top through a transparent fusee; when the watch runs the fusee and first wheel rotate clockwise. Figure 7-40 is also a transparent view looking down on




Figure 7-39



the first wheel so that the direction of motion is the same in both illustrations; the ratchet and clicks are under this wheel.

Winding is the same as in the rotor watch. The sun gear, and its attached ratchet, turn anti-clockwise. The ratchet has no effect, because it is turning anti-clockwise and slides under the clicks. So the annular gear is locked by the train and NsTs = (2Np + 2Ns) Tc, the fusee cone turns anti-clockwise. When running, the fusee cone is turning clockwise and driving the system. So the planet gear tries to rotate the sun gear clockwise. However, now the clicks stop the ratchet from turning, locking the sun gear and the annular gears together, and the fusee behaves like an ordinary fusee. Specifically, Ts = Ta and so:

(2Np + Ns) Ta + NsTa = (2Np + 2Ns) Ta = (2Np + 2Ns) Tc

And so Ta = Tc.

The second fusee, Figures 7-41 and 7-42, differs in that the ratchet is a part of the fusee cone, the carrier, and the clicks, as before, are mounted on the first wheel, the annular gear. Figure 7-41 is a transparent view through fusee, so the rotations are the same as in Figure 7-42, which is a normal view of the first wheel.

During winding, the fusee cone turns anti-clockwise and the ratchet has no effect, sliding under the clicks. During running, and clicks now operate between the first wheel and the fusee cone, the carrier, so Ta = Tc and the fusee behaves as a normal fusee.

Mercer (1972, page 31) notes:




Figure 7-41

Figure 7-42

This [planetary maintaining power] involves a large amount of friction and would be liable to jam with constant use; which probably explains why No. 3 "refused to be wound up" when on the voyage with Captain Cook.

Certainly there is evidence of serious wear on the annular teeth.

However the problem has much more to do with Arnold's apparent incompetence than with inherent faults with the concept:

- (a) In Figure 7-39 Ns = 12, Np = 7 and Na = 24. However, the constraint given above means it is necessary that Na = Ns + 2Np which is 26!
- (b) And in Figures 7-41 and 7-42 Ns = 12, Np = 8 and Na = 24 when it should be 28!

That is, the annular teeth of the first wheel are the wrong size and there must be significant friction. It is interesting to note that the latter, worse case, shows more damage to the teeth, as we would expect.

From this it is clear that Arnold did not understand planetary gears. Where he got the idea from is unknown, but he must have learnt of the general principles and did not know of the constraint or did not realise its significance.

In addition, Arnold used very low tooth counts that were bound to cause problems, especially as the shapes of the teeth appear to be far from ideal. It seems that these wheels owe more to the *thumb and bay leaf* approach of hand-filing teeth than to epicycloid gearing, and we might suspect that he knew little or nothing of the advantages of high tooth counts.

This is not surprising. About 1837 John Hawkins visited a number of workshops to find out the practical methods used to form the teeth of wheels, including "Dent and Arnold, chronometer Makers" (Camus & Hawkins, 1837, pages 175-178). To quote part of his findings relating to the horology industry:

... the answers to the inquiries, were, by some, "we have no rule but the eye in the formation of the teeth of our wheels;" ... "in Lancashire they make their teeth of watch-wheels of what is called the bay leaf pattern; they are formed altogether by the eye of the workman; and they would stare at you for a simpleton, to hear you

talk about the epicycloidal curve." ... The Lancashire workmen are called bay-leaf fanciers, because they cannot be bay-leaf copiers; since it is notorious that there are not two bay-leaves of the same figure.

Hawkins goes on to describe a tool for cutting epicycloidal watch teeth, but adds:

One of our most eminent watch makers, however, says, that the prices at which, even first rate watches are sold, will not warrant the care that must be bestowed on them, to insure perfect accuracy in the figure of the teeth of all the wheels of a watch.

The only watchmaker that we know of, who used epicycloid gear cutters, was American, probably the Waltham Watch Company (David, 1992, pages 68-70; 2003, pages 51-53). Indeed, such cutters are so difficult to make that they were replaced by circular cutters. In the Russian watch industry Tarasov (1962, page 160) notes:

The reason for the replacement of the epicycloids by circular arcs in gear-wheel teeth lies in the difficulty of producing milling cutters of epicycloid contour.

Finally, although it is obvious from the above, there *must* be a ratchet and click in the mechanism somewhere. Otherwise the mainspring will unwind by the path of least resistance, which is the fusee arbor, and the watch could not run, ever.

# 7.5: The Problem of Decoupling

The focus of the above explanation has been on the provision of maintaining power, this being the main point raised by Leroy and Defouchy. But there is another, more serious problem, that has been glossed over, probably because the rotor watch design solves it.

Ignoring the problem of maintaining power for the moment, imagine that an ordinary fusee, as in Figure 7-30, is used with the same self-winding mechanism, Figure 7-28; that is, a fusee in which the arbor and cone are a single piece (actually two pieces soldered together). Now, when the watch runs, the fusee cone and the winding wheel turn clockwise, and the intermediate wheel turns anti-clockwise, which *drives both ratchets* clockwise. As a result, the two clicks are active and try to turn the two driving wheels (A and A' in Figure 7-28) clockwise. But they are geared together and cannot rotate in the same direction! So the winding system is locked and *none* of the wheels, including the winding wheel on the fusee arbor, can turn. Maintaining power is quite irrelevant because no power can *ever* be delivered to the train.

The consequence of this is simple:

Any self-winding mechanism used with a fusee must be able to be decoupled from the fusee cone for the watch to run.

Seen in this light, the fusee design in Figure 7-21 is simply essential and the fact that it also provides maintaining power is secondary.

The fusee with planetary gears is not the only way to decouple the self-winding mechanism.

First, Recordon used a completely different method that enables an ordinary fusee to be used; as we will see in Chapter 8, page 91, decoupling is achieved by disconnecting the self-winding mechanism from the fusee arbor.

Second, decoupling, if that term can be used, is inherent in going barrels and is achieved by the mainspring. The inner end of the mainspring is used to wind the watch, via the barrel arbor, and the outer end to run it, via the barrel and its integrated first wheel. What is important is that both actions occur in the *same direction*, and the mainspring provides power to the train irrespective of whether the barrel arbor is turning or is stationary. And so the going barrel watches described in Chapters 8, 9 and 11 need no special provision to achieve decoupling.

# 7.6: Performance of the Rotor Mechanism

The Leroy watch was tested by Mr P. Huguenin, who stated:

This self-winding system works well. When tested [with the watch completely run down], the chain coiled on the fusee and filled the first five spirals during the first twelve hours of wear in the pocket. Twelve hours later, the watch having been left at rest, the chain still covered four spirals. The motive power obtained during the first twelve hours sufficed to keep the watch running for a total of seventy-two hours. (Chapuis & Jaquet, 1952, page 59; 1956, page 51.)

However, the greatest care was observed ... and the wearer certainly moderated all his movements throughout the day he carried [the] watch in his pocket. (Chapuis & Jaquet, 1952, page 50; 1956, page 59.)

Despite this test, Sabrier & Imbert (1974) state that the mechanism:

... did not ensure a sufficient winding; indeed, the weight swivelling in the center of the movement, when carried in the pocket, the "rotor", in the absence of energetic movements, remained hopelessly in the low position.

We will be more precise and examine the behaviour of the mechanism in detail.

To do so, we must know the relevant gear ratios. Flores (2009, page 155) lists the number of teeth on the wheels and pinions of the rotor watch signed *Berthoud a Paris* and the Leroy watch has the same gearing. They are (see Figure 7-43):

Driving wheels $A, A'$	20		
Driving pinions <b>B</b> , <b>B'</b>	10	Driving ratchets C, C'	28
Intermediate wheel	50	Intermediate pinion	8
Winding wheel	60		
First wheel	72	Center-wheel pinion	8

In addition, the fusee holds 7 coils of the chain.

We will assume that the weight rotates  $y^{\circ}$  and there is negligible play in the gears.

Also note that the force of the mainspring is always attempting to rotate the intermediate wheel anti-clockwise and this is prevented by one or both of the clicks d and d' being fully engaged with ratchet teeth. Obviously, to wind the watch the force provided by the moving weight must be greater than that of the mainspring.

When the weight rotates  $y^{\circ}$  anti-clockwise, the pinion **B** will rotate the intermediate wheel (10/50)  $y^{\circ}$  clockwise. At the same time, the intermediate wheel will turn the pinion **B'**  $y^{\circ}$ 

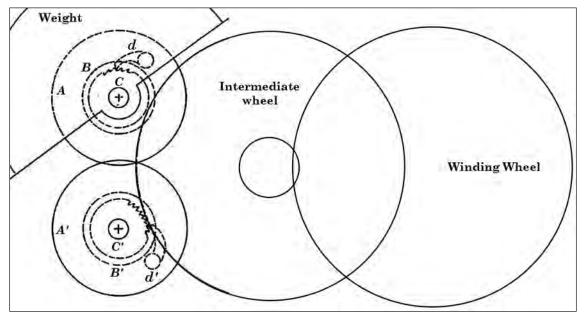


Figure 7-43

anti-clockwise, and the wheel A will turn the wheel  $A' y^{\circ}$  clockwise. That is, the *relative* motion of ratchet C' and the click d' is  $2y^{\circ}$ . (The same will occur when the weight turns clockwise, the roles of the components being reversed.)

Now, the ratchets C and C' have 28 teeth which cover  $360/28^\circ = 12.86^\circ$ ; for convenience we will round this to 13°. For the weight to wind the watch, it must rotate far enough to advance one of the ratchets by at least one tooth, so that a click can fall into this next tooth. This happens when the relative motion of C' and d' is 13° and so  $y = 6.5^\circ$ . This is the minimum rotation needed to wind the watch.

When the weight rotates  $y^{\circ}$  it turns the fusee arbor  $(10/50)(8/60) y^{\circ} = (2/75) y^{\circ}$ . However, there is a 4:1 reduction between the fusee arbor and the cone (Section 7.4, page 74), and so the fusee cone turns  $(1/150) y^{\circ}$ .

When the watch runs, 1 turn of the first wheel rotates the center wheel 72/8 = 9 times; that is, for nine hours. But the fusee cone rotates the first wheel 4/3 turns and one  $360^{\circ}$  turn of the cone equates to 12 hours. Huguenin's statement is correct.

If the cone turns  $z^{\circ}$  the watch will run for 12z/360 hours or 2z minutes. The total reserve with 7 turns of the fusee is 84 hours or 3 1/2 days.

Combining the two results, if the weight rotates  $y^{\circ}$  then the watch runs for (2/150)y minutes, and advancing one of the ratchets by a single tooth provides 5.2 seconds of running time.

More interesting is the amount of activity needed to fully wind the watch 7 turns of the fusee cone. If the fusee cone is to make seven 360° rotations, the weight must make 1,050 rotations.

Assume the watch is carried while constantly walking, and that the weight rotates  $60^{\circ}$  twice a second (30° on either side of vertical); that is, one oscillation per second. Because winding is bidirectional, all movements of the weight will cause winding, that is 120°, and it will take 3 seconds to turn the weight through 360°. So the total time to fully wind the watch is 3,150 seconds or 52 1/2 minutes.

If a watch is carried regularly, 48 hours, or perhaps only 24 hours of running reserve is needed. These can be obtained after 30 and 15 minutes of walking respectively.

One oscillation per second is very slow, and it is possible to halve these times.

These estimates are approximate, but it is clear that the mechanism is very efficient and Huguenin's test must have involved many periods of rest.

Another useful measure of performance is the time taken to wind a watch by shaking it. If a rotor watch is shaken we can reasonably expect the weight to turn through at least 270°, and with four oscillations per second the weight will make the equivalent of 6 full rotations per second. As 600 rotations are required to wind the watch so that it will run for 48 hours, it would take about 100 seconds. To fully wind the watch would take 175 seconds, about three minutes.

### 7.7: Watches

As noted above, there are five known examples of rotor watches, but none are signed by Sarton. They are:

- Figure 7-9, page 63: Unsigned complete watch, Patek Philippe Museum, Geneva. With serial numbers 22 and 3616. This is the *Leroy watch*.
- Figure 7-44: Unsigned movement, Goud'Zilver Klokkenmuseum, Shoonhoven, Holland. With serial numbers 13 and 3483.
- Figure 7-45: Movement signed *Berthoud à Paris*, Goud'Zilver Klokkenmuseum, Shoonhoven, Holland. With serial number 3246. As shown, this watch also has the number 4782 on the weight. Note that the engraving on the weight of this watch appears to be identical to that on the watch in Figure 1-3, page 7. This suggests the same engraver may have worked on both watches.





Figure 7-45

- Figure 7-46: Complete watch signed on the dial *Mazzi à Locarno*, private collection. No visible serial number.
- Figure 7-47: Movement signed on the edge of the plate *Egidius Link, Augsburg*, Byer Collection, Zurich. The serial number, if any, is not known.







With regard to these five watches:

- (a) All five movements are technically identical.
- (b) The serial numbers suggest établissage production. The small numbers (13 and 22) may be those of the actual maker. In which case, it is possible that a series of 22 or more rotor watches were made. The large numbers (3246, 3483 and 3616) may be the serial numbers used by the établisseur who ordered the watches.

Although a number of watches signed by Sarton exist none are self-winding watches. The following illustrations are a small selection:

(a) Figures 7-48 and 7-49: Louis XVI watch movement. Cylinder escapement. Signed *H Sarton à Liège*.





Figure 7-49

- (b) Figures 7-50 and 7-51: Watch in gold. Quarter repeater à toc, calendar. Verge escapement. Signed *Sarton à Liège*.
- (c) Figures 7-52 and 7-53: Calendar movement. Verge escapement. Signed Sarton à Liège.
- (d) Figures 7-54 and 7-55: Watch in silver. Direct center seconds with and Rigot stop seconds. Signed *Sarton à Liège*.



Figure 7-50



Figure 7-51



Figure 7-52



Figure 7-53



Figure 7-54



Figure 7-55

# 8.1: Biography

It seems very little is known of Louis Recordon's early years. To summarise Chapuis & Jaquet (1952, pages 123-128; 1956, pages 131-136), he came from a family that was established at Ste. Croix in the Canton of Vaud, some members of which moved to Geneva and were watchmakers. Patrizzi (1998, page 337) adds that he completed his apprenticeship in Geneva.

In 1778 "he set up a second establishment in London" and later he was in partnership with Charles Dupont.

Although concrete evidence that Recordon had a significant business association with Breguet dating from the 1790s, Chapuis & Jaquet state:

It appears that, quite early in his career, in about 1775, Abraham-Louis Breguet established business relations with Louis Recordon at about the same time as with the elder Decombaz at Geneva. These three men formed a kind of association ... Recordon served as liaison officer, as it were, between Geneva, Paris and London.

This is based on unpublished letters written by Decombaz and Recordon, but Chapuis & Jaquet do not provide any details or significant quotes. But as Recordon was only 19 years old in 1775 he is unlikely to have been in business.

In addition, Chapuis & Jaquet (1952, pages 130; 1956, page 139) cite a manuscript written by Edward Brown (head of Breguet) in 1895:

L. Recordon and A. Breguet were fellow countrymen and knew each other and I have strong reason to presume that Breguet was the maker of the watches patented by Recordon; I find on the books of Breguet many self-winding watches ... inscribed 'envoyées à Recordon à Londres' between 1780 and 1790.

# 8.2: Recordon's 1780 Patent

Chapuis & Jaquet (1956, pages 141-151) provide the complete specification for Recordon's patent, followed by a 5-page analysis, which is not very good. (The French edition, Chapuis & Jaquet, 1952, pages 133-139, does not give the full specification.)

This patent, taken out on 18 March 1780, describes three mechanisms:

- (a) Self-winding mechanisms. Two are presented, the first for use with a going barrel and the second for a watch with a fusee. Three variants of the second are described.
- (b) A mechanism to convert a seconds display to jump seconds.
- (c) An escapement.

The following considers only the first part of the specification that describes self-winding watches. The other two mechanisms are described by Flores (2003).

In order to make it intelligible, the text of the patent is interspersed with explanations. In addition:

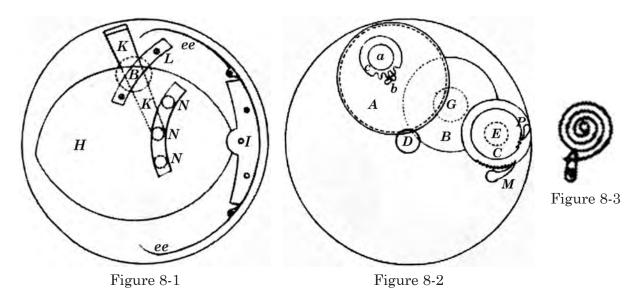
- (a) The figures have been renumbered to suit the format of this book, and the labels on the figures have been replaced to improve legibility.
- (b) The text has been modified to improve readability, primarily by altering the spelling, but also a few errors have been corrected.

A.D. 1780

#### MARCH 18 No, 1249 RECORDON'S SPECIFICATION

#### A description of the watches that renew their maintaining power without the use of a key or other manual operation and referred to in the annexed Deed.

This first part of the patent and its diagrams (Figure 8-1 to 8-3) describes a self-winding mechanism to be used with a going barrel.



Letter **H** represents a weight of silver or other metal which is in equilibrium in the position it is viewed, being sustained so by a spiral spring fixed to its arbor as described by Fig. 8-3. In wearing the watch or by any external motion that lifts the watch up, it loses its state of rest and by its vis-inertia, the matter overcoming the strength of the spring, it yields to the laws of gravity and falls upon the lower spring marked **ee**. When the watch, by the motion of the body descends, the spring **ee** and the aforesaid spiral spring are left at liberty to exert themselves and return the weight upwards till it touches the other spring **ee**. ...

Other than the old-fashioned language, the above description is clear.

... and thus by the motion of the body is this weight alternatively thrown up and down, which, turning the ratchet wheel marked C in Fig. 8-2, which is fixed on the

arbor of the weight just below the spiral spring, gathers a few teeth every motion in the wheel P, and being prevented from returning by the click M, carries forward the wheel with a pinion of 10 marked E, ...

This system winds in one direction only. There is a click mounted on the ratchet P, which is not mentioned in the text. This click meshes with the smaller ratchet C that is fixed to the weight. When the weight drops, moving anti-clockwise, ratchet C turns P anticlockwise via the click. When the weight moves clockwise, the teeth on C slide past the click and P does not rotate clockwise because the second click M, mounted on the plate, prevents it from turning.

... which turns the wheel  $\mathbf{B}$ , which having a pinion of 12 at  $\mathbf{G}$  takes into and turns a wheel under the barrel  $\mathbf{A}$  which is fixed on the barrel arbor and by that means is the spring wound up.

The upper part of the barrel arbor marked **b** has a tooth which gains a tooth in the wheel **a** at every revolution and that brings the pin **c** nearer to the center which, when it arrives in a certain position, it raises the piece **KK** Fig. 8-1 of which the center **B** is conical in order that when the said pin **c** comes nearer it, it raises it with ease and forces it into the holes marked **N N** in the weight marked **H** Fig. 8-1 which effectually stops its motion and prevents the ill consequences of over winding.

Except for the pin c, the stop-work on the barrel arbor is normal. The finger b meshes with the wheel amounted on the barrel; in this case it has four teeth, the rest of the circumference being uncut. Figure 8-4 shows the spring fully wound. As the barrel rotates, wheel a rotates with it, travelling in a circle around the barrel arbor. But each time it meets the finger b the wheel a rotates on its center, and each time it does this the pin c moves further from the center of the barrel. And so the pin c moves in a number of concentric circles around the arbor, repeatedly passing under the lever KK which is hinged at the edge of the plate.

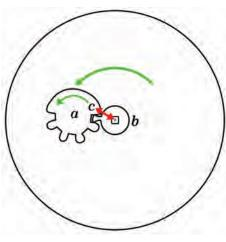


Figure 8-4

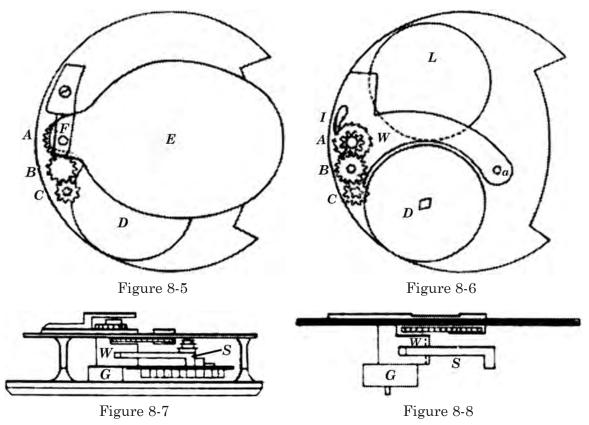
As the spring is wound by turning the arbor, the finger b rotates a in the reverse direction, bringing c

closer to the arbor. The part of the lever KK that passes over the barrel arbor has a raised, conical section B, which the pin c meets, lifting up KK. This raises the end of KK, which has a boss that enters one of the three holes N N N in the weight, locking it.

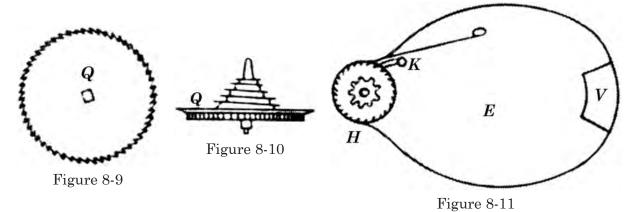
*L* is a Cock that carries the pivot of the Barrel's Axis. *I* is a Cock that carries the pivot of the weight *H*. *A* is the barrel which carries a wheel that catches the pinion *D* which carries the minute hand.

The second part of the patent (Figures 8-5 to 8-13) describes a self-winding mechanism to be used with a fusee.

Fig. 8-5 shews the plan of the upper plate with the weight and train of wheels marked A B C which are small and that marked C has a pinion which takes into the large wheel marked D.



The weight marked E turns on the pivot at F and, by being partly suspended by a spiral spring in a box which may be seen in G Fig. 8-7 and at G Fig. 8-8, is enabled to play up and down by any external motion the watch may receive.



Every motion carries the ratchet wheel H Fig. 8-11 some small way. It is prevented from returning by a click at I in Fig. 8-6 and on the return of the weight the click at K Fig. 8-11 gaining some few teeth carries the ratchet wheel still further and thus by the alternate motion of the weight up and down is the train of small wheels marked A B C in Fig. 8-5 carried round which taking by its pinion at C Fig. 8-6 into the wheel D which being fixed on the square of the fusee the chain is wound up off the barrel marked L in Fig. 8-6 and Fig. 8-13 ...

#### 8.2: Recordon's 1780 Patent

So far this mechanism is basically the same as that in the going barrel watch above. As Figure 8-11 is a view of the underneath of the weight, the weight only winds the watch when it drops, turning clockwise. There is a normal fusee with a ratchet and click connecting it to the first wheel. So the fusee cannot turn clockwise without driving the train of the watch. The click I is mounted on the plate W (see below) and stops the wheel A from turning clockwise. But A must turn clockwise to wind the watch. If the click is reversed, then it stops A from turning anti-clockwise and (without some other mechanism) prevents

the fusee turning to run the watch. However, the click K, mounted on the weight, has the same effect and so I is unnecessary..

... and thus while the external motion is continued does the watch continue winding up till the chain is nearly wound off the barrel, and then the chain being on the top of the fusee winds against a piece of steel marked MFig. 8-13 which being pinned to another piece of steel marked N Fig. 8-13 is by that means thrown outwards and fixes against the part of the weight marked V in Fig. 8-11 and Fig. 8-12 which stops all motion in the weight till the watch by going down a small way suffers the steel M to return to its former situation which is caused by the spring marked P which draws in the steel marked N and the weight is then suffered to go on again.

Fig. 8-12 is a side view of the weight. The arbor marked Z, the pivot at the upper end works in the Cock F Fig. 8-5. The pivot at the lower end works in the barrel cover at G, Fig. 8-8.

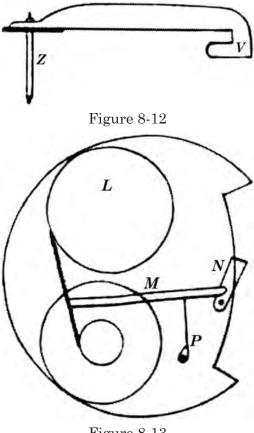


Figure 8-13

This is obscure. Figure 8-13 is a view of the inside of the top plate. Because of the action of the chain, the lever M cannot turn sideways and must rock up and down with its pivot point somewhere near the center. So the left end of M at the chain is normally held away from the plate by the spring P and, when the chain reaches the top of the fusee, it is pushed up towards the plate. That is, when this stop-work is activated, the end of M at N moves away from the plate and so moves N into the path of V. Note that N cannot be given a rotational movement by M. So for this to work, N must have vertical movement, and the statement that N is "by that means thrown outwards" must mean to move away from the plate.

A provision is likewise made to throw off the operation of the renovating part that when the watch hangs up at rest it may not impede the performance of that part which relates to the measuring time and is effected in this manner.

Not surprisingly, at this point the analysis in Chapuis & Jaquet (1956, page 150) becomes very short and very vague!

Recordon is noting a serious problem, the need for decoupling; see Section 7-5, page 81.

The fusee is an ordinary fusee in that the arbor and the cone are rigidly joined together and click-work in the base of the fusee links the cone to the first wheel under it. So when the watch is running it is essential that the fusee can turn to activate the first wheel. But the weight and the train A B C only allow the fusee to turn anti-clockwise to wind the watch and the fusee cannot turn clockwise to run the watch.

Figure 8-5 is only a partial view of the mechanism and Figure 8-6 includes nearly all the additional features required to resolve this issue.

The piece marked W Fig. 8-6 turns on a screw at **a** which is so fixed that it is the centre of gravity to the weight being so poised, that the train of small wheels A B C the bridge F and spring box G and all the work at the small end of the weight, is but a counter balance to the large end and the whole turns freely on the screw at **a** Fig. 8-6 which it is suffered to do about 1/8th of an inch so that the pinion of the small wheel C in Fig. 8-5 may be of a proper depth in the large wheel D when the renovating part operates, but when the watch is hung up the wheel D by turning towards the train of small wheels throws the pinion out of its teeth and then is entirely disengaged from them by the piece marked W, slipping 1/8th of an inch towards the barrel ...

With the exception of the winding wheel D, fixed to the fusee arbor, the entire self-winding mechanism is attached to the plate W pivoting at a. This assembly is poised so that its center of gravity is at a, or near enough. Consequently we can view the mechanism as a balanced see-saw whose motion is limited, in one direction by the pinion of wheel C meeting D, and in the other direction by a slot and pin (not shown).

The mechanism as described is satisfactory for the watch when it is as rest.

When it is hung on a hook, for example, the winding wheel, Figure 8-6 D, attached to the fusee arbor, rotates clockwise as the watch runs. Because W is poised, the pressure of the teeth of D on the wheel C is sufficient to push C away from D, rotating W clockwise around its pivot A and moving C out of mesh with D. A slot and a pin limit this movement. Now the fusee is free to turn clockwise (under the force of the mainspring) to run the watch. Obviously the teeth of C and D must be carefully shaped so they cannot lock together.

But the mechanism cannot work when the watch is being wound by the weight. Because the system is poised, when the weight drops, rotating clockwise, this movement must rotate W (the other end of the lever) taking C out of mesh with D. This is made worse by the fact that the pressure applied by wheel C on D will also force the assembly W to rotate clockwise and throw C out of mesh with D. So the fusee will not rotate. When the weight rises, it moves W so that C and D are in mesh and the watch can run provided the train A B C can rotate. Which is true, provided the click I does not exist, because the click K is not active.

Finally, Recordon describes the two missing pieces:

... but in order to convey the same power to the balance at all times there is a ratchet something larger than the great wheel teeth fixed to the great wheel as marked Q Fig. 8-9 and 8-10 which the piece marked S in Fig. 8-7 and 8-8 and turns upon a pin where the dots are near W in Fig. 8-8 by which means all the power which

#### 8.2: Recordon's 1780 Patent

is used in forcing up the wheel D is applied to the ratchet of the great wheel and consequently the same power carried to the balance, but this is only in use while the renovating part is in action for at other times the ratchet of the great wheel passes it freely.

Figure 8-14 shows the purpose of S. It does not show the first (great) wheel or the centerwheel's pinion, and it omits the incorrect click I.

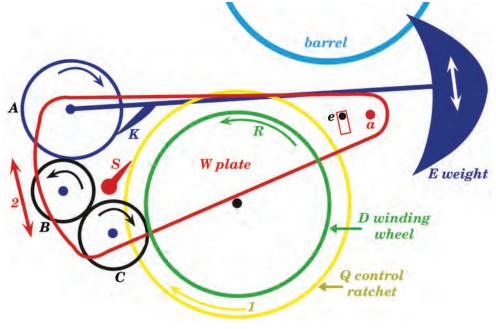


Figure 8-14

The ratchet Q is rigidly fixed to the first wheel. Figure 8-9 shows it as a wheel with a square in the middle. To work, the fusee must have the normal click-work consisting of a ratchet fixed to the inside of the base of the cone and a click and spring attached to the first wheel. These must work together and nothing can be placed between them. So presumably the click and spring are mounted on Q, which is squared onto a boss on the first wheel with the fusee arbor passing inside it.

S is a click mounted on the plate W. It is rather long so that it can mesh with Q no matter the position of W. The effect of these two parts is:

(a) When the weight E drops (Figure 8-14): The click K activates the train  $A \ B \ C$  (in the direction of the arrows). The click S locks into Q, stopping the plate W from turning clockwise and ensuring that the wheel C remains in mesh with the winding wheel D. So the fusee cone turns anti-clockwise in the direction of the green arrow R and the mechanism winds the watch.

At the same time, the force produced by the weight dropping, which tries to rotate W, is transferred by the click S to the ratchet Q which attempts to turn the ratchet and the first wheel clockwise in the direction of the arrow 1. This provides maintaining power to the first wheel and the watch runs.

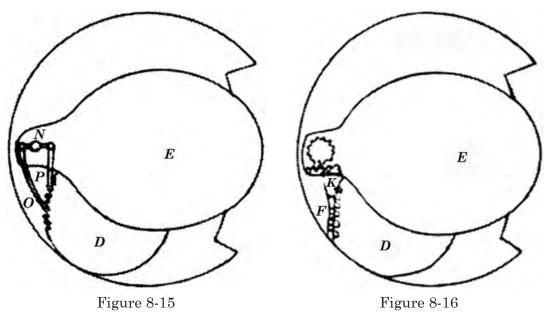
(b) When the weight *E* rises: The click *K* slides over the teeth of *A* and the train *A B C* is free. At the same time the movement of the weight rotates *W* to keep *C* in mesh with *D*.

The fusee rotates clockwise to run the watch train in the direction of the arrow 1. The train A B C does not impede this. At the same time the click S slides over the teeth of Q. The watch runs. (In fact, the time periods are so short that D and Q will barely move.)

Note that Recordon specifies that the ratchet Q should have a larger diameter than the first wheel. This creates a problem, because the center wheel pinion, which meshes with the first wheel, must go under (and possibly contact) Q. However the alternative, when Q is smaller, means the click S must be thin, and any play might result in it missing its action.

Also note that the cock F supports the top pivot for the weight, Figure 8-5, and this cock must be mounted on W. So W, the train  $A \ B \ C$  and the winding wheel D are above the top plate. Because the click S and the equilibrium spring G, Figure 8-7, are between the plates, there must be a large cut-out in the top plate for these parts hanging below W. And the whole, very heavy mechanism is supported by a single pivot at a, Figure 8-6, which would probably cause serious problems.

Recordon also suggests two variations on this design.



Another method of applying the renovating part is by using the piece marked W in Fig. 8-6 with the spring and barrel to balance the weight and the piece marked S in Fig. 8-7 and 8-8 with the ratchet to the great wheel and every part as described before except the train of small wheels marked ABC in the room of which a double crank as in Fig. 8-15 is used as described at N from which two levers are guided at O and P into the ratchet wheel D the motion of the weight up and down works the levers O and P up and down alternately and by that means force the ratchet wheel D forwards which being fixed on the fusee square as in the before described method winds the chain off the barrel and consequently raises the spring which it continues doing till it is stopped by the work M N P before described in Fig. 8-13. The piece marked W Fig. 8-6 is as in the other method used in this, which when the watch is at rest by sliding 1/8th of an inch disengages the levers from the ratchet and the watch is left to go entirely free of the renovating work.

Recordon is vague, but except for the levers O and P replacing the train A B C this is the same as the previous design. It is potentially superior to the original because it winds the watch with the weight moving in both directions.

However, this mechanism cannot work. The purpose of the crank N is not explained and it is not clear how the levers are fixed to it. There are two possibilities:

(a) Fixed levers: the crank N cannot move and the levers O and P are rigidly attached to it. Then, as the weight rotates, the levers move as shown in Figure 8-17. This diagram illustrates, in red, the positions of the lever P and the crank N for the middle position of the weight, as in Figure 8-15, and the two extreme positions of P when the weight has rotated as far as possible. The tips of P move in an arc. It is obvious that the weight cannot rotate anti-clockwise because P cannot enter the space occupied by the winding wheel D. And, as the weight rotates clockwise, P will only move D a very small distance, insufficient to wind the watch.

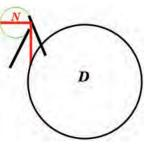


Figure 8-17

(b) Spring-loaded clicks: The levers O and P are loose clicks, held against the wheel D by springs. But when the watch is at rest, or the weight is locked because the watch is fully wound, they always remain in contact with D irrespective of the position of W. That is, the mechanism cannot be decoupled from the fusee, and the fusee cannot rotate clockwise to run the watch. This can be overcome by shaping the tips of O and P and the teeth of D so that as D rotates clockwise the clicks will be pushed away from the teeth. But during winding, when the weight pushes the clicks against the teeth, they will rise up and slide over them without turning D. Either the watch will not run when the weight is not moving or the watch cannot be wound.

The problems of decoupling and maintaining power, which make this design useless, do not occur with going barrels, and in the 1920s Léon Leroy made pocket and wrist watches using the same idea of two cranked clicks; see Chapuis & Jaquet (1952, pages 210-213 and 216-217; 1956, pages 220-223 and 226-227) and Sabrier (2012, pages 244-245).

Another way of applying the renovating part is in every respect as the last only instead of a crank to make use of an endless screw as in Fig. 8-16 at  $\mathbf{F}$  which works into the toothed wheel  $\mathbf{D}$  and disengages itself in the same manner by sliding of the piece  $\mathbf{W}$  Fig. 8-6 1/8th of an inch and the piece  $\mathbf{F}$  Fig. 8-16 having a curve which working against a pin at  $\mathbf{K}$  Fig. 8-16 by that sliding throws the endless screw out of the teeth of the Wheel  $\mathbf{D}$ .

This is obscure. Presumably the unlabelled wheels in Figure 8-16 are the ratchet H, Figure 8-9, meshing, at a right angle, with a wheel attached to the endless screw. If this design is *"in every respect"* the same then the pin K is a mystery, especially as we are not told where it is mounted. The movement of the plate W should disengage F from D, but Recordon may have decided that this is not the case, because the plate W swivels and the end of F nearest

the weight may stay engaged with D. Then we could suppose that the pin K is attached to W so that, as W swivels, K moves along the curved end of F and pushes F away from D. But for this to happen, F must move independently of W, so how is it attached?

It is reasonable to conclude that these two designs have been added to the patent to include other forms and so prevent copying of them. But, unlike the first design, it seems Recordon did not seriously examine them and did not understand them.

# 8.3: Patent Renewal

Chapuis & Jaquet (1952, pages 140-141; 1956, pages 152-153) state that Recordon's patent was renewed in 1856:

Renewal and registration of Recordon's Specification was granted to Peter Des Granges in 1856, the official publication being still deposited at the Patent Office in London ...

And the French edition adds:

Imprimé par Georges-Edouard Eyre, imprimeur de la reine notre excellente Majesté, 1856.

They then reproduce part of the 1780 specification.

Three points should be noted:

- (a) Patents cannot be renewed. Recordon's patent would have been for about 20 years and, after about 1800, the specification then entered the public domain and anyone could use it.
- (b) Patents for Inventions (1979, Volume 1) does not mention this renewal.
- (c) An online request to the Business & IP Centre of the British Library received the following response:

... once a patent had served its lifespan or term a patent can not be renewed ... I have been unable to find the patent which you believe exists ...

Thus it is clear that Chapuis and Jaquet were wrong, and we do not know what led them to this absurd suggestion.

Chapuis and Jaquet also state:

Peter Des Granges produced a certain number of "pedometer" watches signed Louis Recordon, but it is difficult to establish exactly in what year this manufacture was abandoned.

Although information on Recordon and Peter Des Granges is limited, they should have been aware (Britten, 1922, pages 677 and 764) that Peter Des Granges succeeded Recordon in 1816 and retired in 1842. From which we can conclude that the self-winding watches he produced were probably old, unsold stock.

### 8.4: Watches

Several self-winding watches signed Recordon exist and are illustrated in books. For example, in addition to Figure 8-18 see Chapuis & Jaquet (1956, page 151), Camerer Cuss (2009, page 272) and Sabrier (2012, pages 52, 58-63). With one exception, these watches are signed *Recordon Spencer & Perkins London*. None are dated, but one (Camerer Cuss, 2009, page 272) has a mainspring signed *27 May 1780*. They use the going barrel mechanism described above.

The most likely explanation for the signature on these watches is that they were made by Spencer & Perkins, using Recordon's patent and probably under licence from Recordon.



Figure 8-18

### 8.5: Documents

The following documents do not mention Louis Recordon directly.

The earliest reference is in a booklet by J.H. Magellan (1779, page 158), Figure 8-19. (The pagination of this booklet is 87 to 164 and it forms part of a compilation). After describing a self-winding clock, working by barometric pressure, Magellan goes on:

372. L'horloge perpetuel, qu'on a fait à Londres, il y a quelques années, & qui reuffit parfaitement bien, étoit construit sur le même principe du Barometre Statique. Deux grands vaisseaux de cristal, dont l'un failoit l'office du tube bd (fig. 53.), & l'autre celui du refervoir acf, étoient suspendus par des chaines qui passoient sur des poulies; & qui, avec leur mouvement, faisoient remonter, par des rochets & encliquetages à propos, la force motrice de la pendule. Cette idée est fort heureuse & très commode dans un instrument, fa généralement neceffaire, & li communement employé dans la vie civile, pour connoître les différentes portions de la mésure successive du tems. Mais la méchanique moderne vient encore de faire, dernièrement, un autre pas semblable, à l'égard des montres de poche, dont il y en a dejà, qui n'ont pas besoin d'être montées jamais, pour marcher continuellement; car elles les se remontent d'elles-mêmes par le fimple mouvement, qu'elles reçoivent, étant portées dans la poche : & celà, fans que leur forme, ni leur volume foient différentes des montres ordinaires. J'en ai effayé deux depuis peu, faites par Mess. Spencer & Perkins pendant 28 jours: & j'en fus on he peut plus fatisfait. En raportant ces Idées aux observations météorologiques, je me trouve entrainé à communiquer celles, qui me font venues fur cette matière, & qui font l'objet des articles suivans.

But modern mechanics has lately taken another similar step, with regard to pocket watches, of which there are already those that never need to be wound to run continuously; because they wind themselves by the simple movement that they receive being carried in the pocket; and that without their form or their volume being different from ordinary watches. I tested two of them recently, made by Messrs Spencer & Perkins, for 28 days, and I could not be more satisfied.

In July of the following year, Rozier (1780, pages 60-61) published part of a letter written by Magellan, Figure 8-20.

It is very true, Sir, that the new watches which do not need to be wound are currently made in London. However, they are as exact as others, of which they still join together the size, the external form and the same advantages. I saw two made of gold, very well done, smart even; their price is fixed at £50 sterling; some are made for £40, but not below. This price will prevent them being common. But for those who will be in a position to spend this, nothing will be so convenient; one will enjoy all the advantages of an excellent watch without having to wind it

### EXTRAIT D'UNE LETTRE

De M. MAGELLAN, de la Société Royale de Londres, fur les Montres nouvelles qui n'ont pas befoin d'être montées, fur celles de M. MUDGE & fur l'ouvrage de M. CRAWFORD.

IL est très - vrai, Monsseur, qu'on fait actuellement à Londres des montres nouvelles qui n'ont pas besoin d'être montées; elles ont cependant la même exactitude que les autres, dont elles réunissent encore la grandeur, la forme extériente & les mêmes avantages. J'en ai vu deux en or très-bien faires, élégantes même; leur prix est fixé à 30 liv. sterl.; on en fait aussi pour 40, mais pas au - dessous. Cette cherté empêchera qu'elles ne soient communes. Mais pour ceux qui

#### SUR L'HIST. NATURELLE ET LES ARTS. 61

feront en état de faire cette dépenfe, rien ne fera li commode, on jouira de rous les avantages d'une montre excellente, fans être obligé de la remonter toutes les 24 heures. Il ne faut pas cependant s'imaginer qu'il s'agit ici d'un *mouvement perpétuel*; un petit poids artiftement disposé dans l'intérieur de la montre, appuyé fut un reffort asse élastique fair remonter le grand reffort qui met en mouvement tout le rouage, à chaque secousse du mouvement de la personne qui marche & se promène. Ce monvement communiqué peut durer 30, 40 & même 50 heures de fuite, de forte que cette montre peut refter sufpendue & immobile ce long espace de tems : en la détachant & la reprenant elle continue à se remonter continuellement. Si à la fin elle vient à s'artêrer par un repos trop prolongé, il suffit de placer les aiguilles sur l'heure & la minute, donner quelques secousse à la montre & fur le champ elle continue à marcher régulièrement, comme auparavant.

99

every 24 hours. However, we must not imagine this to be perpetual motion; a small weight skilfully arranged in the interior of the watch, supported by a rather elastic spring, winds the mainspring which puts all the train in motion, with each jolt of the movement of the person while walking. This communicated movement can last 30, 40 and even 50 hours, so that this watch can remain suspended and motionless this long amount of time; by detaching it and taking it again, it continues to be wound constantly. If at the end it comes to stop by resting too long, it is enough to immediately set the hour and minute hands, to give some shakes to the watch and at once it continues to go regularly, as before.

The same extract was also printed in the *Nouveau Journal Helvétique* (Neuchâtel, 1780a, pages 105-106).

The third report of interest, Figure 8-21, is a letter to the editors of the *Nouveau Journal Helvétique* dated 1 September 1780 (Neuchâtel, 1780b, pages 98-100).

#### 98 JOURNAL HELVETIQUE.

commerce des bestiaux fait partie de ses richeffes, & souvent la principale.

#### II. Lettre aux Editeurs. Premier septembre 1780.

Nous avons vu, mefficurs, dans votre Journal de juillet dernier, article VIII, Pextrait d'une lettre de M. Magellan , de la fociété royale de Londres, fur les montres nouvelles, qui n'ont pas befoin d'etre remontées. L'auteur ne donne qu'une faible efquiffe du méchanisme de ces fortes de pieces ; nous n'entrerons pas non plus dans ce détail, mais nous nous croyons appellés à manifester au public qu'il y a plus de trois ans que l'on fabrique dans nos montagnes des pieces de ce genre, qui fe font déja ré-pandues en Ruffie, en Allemagne, en Efpagne & en France ; il paraît que ce n'elt que depuis deux ans que cette invention est connue aux Anglais. Nous pourrions à plus juste titre nous attribuer cette découverte. Voici du moins ce qui est très-certain. Il y a près de deux ans qu'un jeune homme, travaillant en horlogerie chez un de nos meilleurs maîtres, qui d'après l'idée qu'on lui en avait donnée est parvenu, à force de recherches, à trouver le méchanisme qui

fait le mérite de cet ouvrage : ce jeune homme, dis-je, affez habile dans fa partie, tenté apparemment par l'appas du gain que pourrait lui procurer une femblable découverte, trouva moyen d'enlever le fecret & fe retira à Londres, où il travaille actuellement. Lorfqu'il quitta nos montagnes, l'invention était encore dans fon berceau; elle s'est des - lors perfectionnée au point que ces nouvelles montres, qui en effet font un peu plus groffes que les montres ordinaires, ont été trouvées si exactes ( fur - tout lorfqu'on a foin de les remettre en mouvement par l'action) qu'après un mois d'effai, l'on n'a remarqué qu'une variation de quatre minutes d'avec une pendule à longue ligne.

AOUT 1780.

Le prix en est au reste bien différent de celui auquel elles se vendent à Londres; il est à la portée d'un amateur, pour peu qu'il foit aisé, puisqu'on les cede à trente louis neufs. On fait aussi des répétitions dans ce genre; mais on conçoit que le prix en est plus haut.

Voilà, meffieurs, ce que nous avons cru devoir vous communiquer pour l'honneur de nos montagnes : nous espérons que vous ne désapprouverez pas la liberté que nous avons prise de vous écrire à ce sujet. Zélés patriotes comme vous l'êtes, messieurs, & intéresses à tout ce qui peut contribuer à

#### 100 JOURNAL HELVETIQUE.

donner quelque crédit à nos arts & fabriques, vous ne vous refuferez pas d'inférer cette réponfe dans votre Journal.

Figure 8-21

We saw, Sirs, in your Journal of last July, article VIII, the extract of a letter by Mr Magellan, of the Royal Society of London, on the new watches that do not need to be wound. The author gives only a faint outline of the mechanism of these kinds of watch; neither will we go into this detail. But we think ourselves invited to show to the public that it is more than three years since pieces of this kind have been manufactured in our mountains, which have already spread into Russia, Germany, Spain and France. It appears that the English have known of this invention for only two years. We could more properly allot this discovery to us. Here at least is what is very certain. It has been nearly two years since a young man, working in watchmaking with one of our best Masters, who, according to the idea that one had given to him, arrived through research at the mechanism which makes the merit of this work. This young man, rather skilful on his part I say, apparently tempted by the charms of the profit which a similar discovery could get him, found the means to remove the secret and withdrew himself to London, where he currently works. When he left our mountains the invention was still in its cradle; he consequently improved it so much that these new watches, which indeed are a little larger than ordinary watches, were found so exact (on all who have the care to give them action by movement) that after one month of testing, one noticed only four minutes variation with a clock with a long pendulum. Still the price is very different from that for which they are sold in London; it is within reach of an amateur, if he was well off, since they are given away for thirty new Louis. Repeaters of this kind are also made, but it is seen that the price is higher.

Here is, Sirs, what we believe we have to communicate to you for the honour of our mountains. We hope that you will not disapprove of the freedom that we have taken to write to you on this subject. Zealous patriots as you are, Sirs, and interested in all that can contribute to give some credit to our arts and factories, you will not refuse to insert this answer in your Journal.

There can be very little doubt that these three reports refer to Louis Recordon.

First, the watches signed *Recordon Spencer & Perkins* show the close relationship between Spencer & Perkins and Recordon. In the first extract Magellan states that the watches he tested were *made by Messrs Spencer & Perkins* which does not preclude them being signed *Recordon Spencer & Perkins*.

Second, at the time of the second extract, July 1780, Recordon held a patent on self-winding watches and Magellan's letter must refer to him.

Third, "This young man ... withdrew himself to London, where he currently works" again must refer to Recordon, he being the only person who is Swiss, young (he was about 22 years old in 1778), moved to London, and made self-winding watches.

Finally, Magellan's report was repeated in Vienna (Vienna, 1780, page 5), Figure 8-22; this was found using ANNO (2013):

Auszug eines Schreibens von Hr. Magellan, über einige neue Uhren. Die erstere ist eine Taschenuhr, die man niemals aufzieht. Das Stück kostet in England gegenwärtig 40:50 Pfund. Ihre Einrichtung ist von der Art, dass die geringste Erschütterung das Aufziehen bewirkt, und wenn diese Uhren nicht 50 Stunden in völliger Ruhe gelassen werden; so ist kein Stillestehen zu besorgen. Lässt man sie mit Willen so lange in Ruhe, bis sie stehen bleiben, so darf man sie nur anstossen, um sie auf eine eben so lange Zeit wieder gehend zu machen. A free translation, with the help of Heinz Mundschau (2012-2013), is:

Extract of a letter from Mr Magellan, regarding some new watches. The first is a pocket watch that you never wind. The piece currently costs 40 to 50 pounds in England. Their advantage is that the slightest vibration causes winding and you need not worry about the mechanism stopping, provided these watches are not be left completely still for 50 hours. If you leave them so long at rest until they stop, then one only needs to shake them in order to make them go an equally long time again.

This report adds nothing to what we already know.

Auszug eines Schreibens von hr. Magellan, über einige neue Uhren. Die erstere ift eine Laschenühr, die man nics mal aufzieht. Das Stück kollet in England gegenwärtig 40:50 Pfund. Ibre Einrichtung ift von der Art, daß die geringste Ers schütterung das Aufziehen bewirkt, und wenn diese Uhren nicht 50 Stunden in völliger Ruhe gelaffen werden; so ift fein Stillestehn zu beforgen. Läft man sie mit Willen so lange in Ruhe, bis sie stehen bleiben, so dass man sie nur austoffen, um sie auf eine eben so lang ge Zeit wieder gehend zu machen.

Figure 8-22





# 9.1: Biography

There are, of course, several biographies of Abraham-Louis Breguet (1747-1823), and we will not repeat them here. However, as our concern is with his early years, a summary of the relevant information is necessary. The following is derived from Antiquorum (1991), C. Breguet (1964), E. Breguet (1997), Chapuis & Jaquet (1956), Daniels (1975) and Salomons (1921). Unfortunately, these writers rarely provide sources for their statements, and it is unclear how reliable they are.

Abraham-Louis Breguet was born in Neuchâtel and spent his early childhood in Les Verrières. After his father died, his mother married a skilled watchmaker by the name of Tattet. Osterwald (1766, page 40; 2008, page 14) notes that the "Tatet brothers are distinguished in this art and have a big business, having a house in Paris for this purpose."

In 1762, at the age of fifteen, he was sent on probation to work with a watchmaker in Les Verrières and then he left Switzerland and was apprenticed to an unnamed watchmaker in Versailles where he stayed for at most two years. He must have finished his apprenticeship about 1768, when his family immigrated to France.

After (or some say during) his apprenticeship he studied mathematics with the Abbé Marie and through him gained recognition in Court circles, and an introduction to the King and Queen.

Jeanneret & Bonhôte (1863, volume 1, pages 104 and 106) add a little to this summary:

Breguet had lost his father early, and his mother having remarried to a watchmaker, he, on the recommendation of the regents that the child was not suited to study, withdrew him from the school and wanted to teach him his trade of watchmaker. But it appears that in the workshop our indolent young man did not display any happier attitudes than on the benches of the school. They despaired of him, when they decided to place him in Versailles with a skilful Master; he was then in his fifteenth year.

Little by little his love for the art developed, he tasted study, felt the need to learn, and his loathing ceased. But necessity, this violent schoolmistress, contributed perhaps more than anything else to make his genius flower. Hardly he had finished his apprenticeship when he lost, one after another, his mother and his stepfather, and an older sister fell into his charge. How was he, at the beginning of his career, to provide for the upkeep of two people?

In the presence of the new duties that were imposed to him, sacred duties that raise and strengthen the soul, far from bringing him down, Breguet understood that to face his obligations of brother and guardian, there was only one way, which

was to redouble his zeal and activity. He did it, and success crowned his efforts. Prolonged work made him capable of providing not only for his needs, but also to take a course of mathematics; because already he felt that knowledge of the exact sciences was an essential preliminary for him. His professor was the abbot Marie, who could appreciate his genius and his character.

It is from this time that the name of Breguet started to emerge from the crowd. [This presumably refers to the 1780s.]

It is to him that we owe the convenient use of perpetual watches, which wind themselves by the movement that one gives them while carrying them, and which had been invented by his compatriot, old Perrelet of Locle. The watches of this kind were baubles suitable to satisfy curiosity rather than useful instruments. Not only were they wound only by a long and even painful walk, but also they would get out of order at any moment. Breguet, by redesigning them on better principles, made the least trace of this double disadvantage disappear.

Nothing is known of what he did between finishing his apprenticeship and when he set up in business in 1775. He may have worked for Ferdinand Berthoud or Jean-Antoine Lepine and he may have spent some time in London.

At the time it was the custom for a craftsman to set up in business at the same time as he set up a home, using the dowry from his wife. Abraham-Louis was 28 years old when, in 1775, he married. Breguet (1997, page 35) states that "As he was not yet a master watchmaker (and is not mentioned as such until 1784) Breguet had to obtain a special dispensation to set up his own business."

It appears that Breguet worked on his own until 1787. Very few complicated watches survive from the period, but there are no records of watches manufactured before 1787.

# 9.2: Documents

There is very little information regarding Breguet's early work on self-winding watches. The most important appears to come from Jeanneret & Bonhôte (1863, volume 2, page 194):

It was [Perrelet] who invented perpetual or jerking [à secousse] watches, which wind themselves by the movement that one gives to them while carrying them. The first that he built were bought by Breguet and one named Recordon who lived London.

The relationship between Perrelet, Breguet and Recordon is clearly very important, but we defer discussing this until later.

Breguet himself made a few statements on his early involvement with self-winding watches.

Chapuis & Jaquet (1952, page 67; 1956, pages 72-73) cite an "unpublished exposé of his inventions":

Furthermore, I would mention the perpetual watches, the perfecting of which ... This watch was made by me in 1780 for the Duke of Orleans ..." And later, Chapuis & Jaquet (1952, page 75; 1956, page 82) give a statement from "Breguet's notes, apparently recopied by Moinet":

These first works were improvements on the 'perpétuelle' watches he made in about 1780 for the Duchess de l'Infantado, the Duke of Orleans and Her Majesty Queen Marie Antoinette.

The most significant document is the description of Breguet's "improved" mechanism, which is given in full, with explanations, by Chapuis & Jaquet (1952, pages 82-106; 1956, pages 85-111); it also appears in Sabrier (2012, pages 68-89), but without any explanatory text.

Most of this concerns Breguet's post 1780 design and so is directly not relevant here. However a summary of the self-winding part of the mechanism is given in Section 9.4.

# 9.3: Watches with Barrel Remontoirs

There are two known watches which use the verge escapement coupled with a barrel remontoir, Figures 9-1 and 9-2. These are signed on the weights *Breguet à Paris* and *Papillion à Paris*  $n^{\circ}$  1069. Both are bare movements without cases or dials, and the Breguet movement is incomplete.



Figure 9-1

Figure 9-2

There are no known makers with the name Papillion. Three makers with the name *Papillon* are recorded by Patrizzi (1998, page 301) and Tardy (1972, page 500):

Papillon, Jean-François, master watchmaker, 1770-1791.

Papillon, Jean-Pierre, son of Pierre, Paris (France), watchmaker, recorded living in 1762.

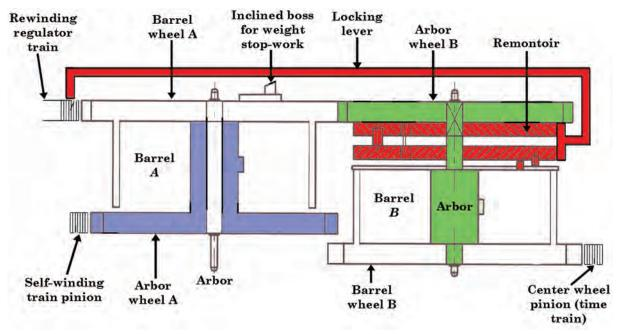
Papillon, Philippe. Abbeville. Sur une montre Louis XIV (but he is too early).

With two exceptions, one being different gear ratios and the other most likely the result of a repair, the movements are technically identical. Indeed, they are so similar that it is very likely that they were made by the same person.

This is the third known method of coupling a self-winding mechanism to the verge escapement. The previous two, tentatively attributed to Sarton and Recordon, use a fusee to ensure the escapement performs satisfactorily. But in contrast this method dispenses with the fusee and uses a going barrel. There are two advantages from doing this. First, the mechanism linking the weight to the actual winding mechanism is greatly simplified, because there is no need to decouple it during the running of the watch. And second, no maintaining power is required. However, a going barrel *cannot* be used with the verge escapement unless some other method is adopted to even out the power to the train, to replace the function of the fusee. The barrel remontoir in this design achieves that.

Figure 9-3 is a diagram of the system, with the input from the self-winding weight at the bottom left, and the output to the watch train at the bottom right. It consists of two, linked going barrels. An overview of the action is:

- (a) The self-winding weight, through its train, winds the spring in barrel A by the wheel attached to its arbor (blue). When the spring is fully wound, the inclined boss on barrel A's stop-work locks the weight.
- (b) Barrel A (white), through its integral wheel, winds the spring in barrel B by the wheel attached to its arbor (green). A small train of wheels, the rewinding regulator train, moderates the speed of winding.
- (c) Barrel B (white), through its integral wheel, drives the going train of the watch.
- (d) Normally, the remontoir mechanism (red), mounted on the arbor of barrel *B*, prevents barrel *A* from rotating, because its locking lever locks the rewinding regulator train. In this situation, the spring in barrel *A* can be wound by the weight, and the spring in barrel *B* can drive the train, but barrel *A*, and consequently the arbor of barrel *B*, cannot rotate, and so the spring in barrel *B* is not wound.





(e) Every time barrel B rotates half a turn, it triggers the remontoir mechanism, which moves the locking lever and unlocks the rewinding regulator train on barrel A. Barrel A then rotates and rewinds the spring in barrel B via its arbor. But

after winding the spring by half a turn, the remontoir again locks the rewinding regulator train on barrel A and winding stops.

The result is that only one half turn of the spring in barrel  $\boldsymbol{B}$  is used to drive the watch train, and this small segment of the spring provides nearly constant power to the escapement.

Because the movements are technically identical, only the Papillion movement will be described here, but the Breguet movement will be illustrated when the two differences are considered.

The weight, Figure 9-4, is squared onto an arbor that passes through the movement to the dial side.

On that side, Figure 9-5, the arbor is squared onto the end of a two-piece articulated lever (red circle). As the weight oscillates it causes the main part of the lever, pivoted under the cock, to oscillate (red and yellow arrows).



Weight arbor Figure 9-4




Figure 9-5

Beneath the articulated lever is a large ratchet wheel with 120 teeth. There are four clicks that act in this ratchet, two winding clicks attached to the articulated lever and two retaining clicks attached to the plate.

Figure 9-6 shows the action. When the weight descends (the red arrow) the small end of the articulated lever also goes down, and the 2 red clicks make the ratchet wheel turn anti-clockwise. The retaining clicks (blue) slide over the teeth.

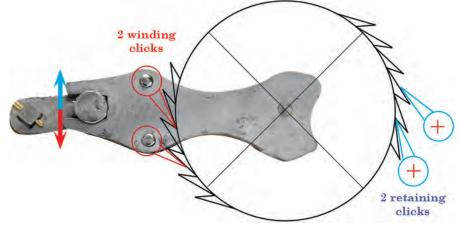


Figure 9-6

Conversely, when the weight goes up (blue arrow) the winding clicks (red) pass over some teeth, while the retaining clicks mounted on the plate ensure that the position of the wheel does not change.

Thus the oscillatory motion of the weight is converted into the anti-clockwise motion of the ratchet.

Pairs of clicks are used which are displaced by half a tooth, Figure 9-7. This means the ratchet has effectively twice the number of teeth, 240, and correspondingly smaller movements of the weight will turn the ratchet.

The Breguet movement has a different arrangement for the clicks, but the action is the same; see Figure 9-8.



Figure 9-7




Figure 9-8

On this movement the ratchet has 150 teeth, but the pairs of clicks mean it effectively has 300 teeth.

The pinion of the ratchet passes through a hole in the plate and meshes with the arbor wheel of barrel A; Figures 9-9 and 9-3.




Figure 9-9

This wheel, Figure 9-10, forms the lid of the barrel, and the inner end of the spring is attached to it by a hook on its boss; the arbor itself is only used to align the barrel and the arbor wheel.




Figure 9-10



The mechanism used to lock the weight is the same as that described by Recordon, and by Breguet in his notes on his improved mechanism (Section 9.4). Barrel A has stop-work with a boss on the wheel, Figure 9-11. Note that on this watch, the Papillion, the spring in barrel has 6 used turns. In the Breguet movement, the stop-work allows 7 turns.



Figure 9-11

The boss acts on a locking lever, Figure 9-12. This lever pivots in the thickness of the plate (dotted red line). Its left end has a raised ring surrounding the arbor of barrel A, and its right end has a raised section, the end of which fits into a vertical pin p.



Figure 9-12

When the spring in barrel A is fully wound, the boss on the stop-work wheel depresses the left end of the locking lever, raising the right end and so lifting the pin. As shown in Figure 9-13, this pin is normally held down by its spring. When it is lifted (Figure 9-14), its end enters a hole in the weight and locks it.







The point of locking can be adjusted. The back of the weight, Figure 9-15, has a separate piece a held by two screws (green arrows). The end of the third screw beside the locking hole (white arrow) rests on the surface of the weight. The two fixing screws are loosened and then the third screw can be used to move the piece a away from or towards the body of the weight.




Figure 9-15

The remontoir has three components.

First, the rewinding regulator train, Figure 9-16. It regulates the speed at which barrel A rotates when it rewinds the spring in barrel B; it is similar to the small train in a repeater.



Figure 9-16



Second, the remontoir locking lever, Figures 9-17 and 9-18. Normally, the end I of this lever enters the leaves of the last pinion of the rewinding regulator train, locking this train so that barrel A cannot rotate. The position of the other end 2 of the lever is controlled by the remontoir mounted on barrel B. When the remontoir is activated, it turns the locking lever anti-clockwise, freeing the rewinding regulator train, and barrel A rewinds the spring in barrel B.




Figure 9-17



Figure 9-18

Finally, the remontoir itself. Mounted on the arbor of barrel  $\boldsymbol{B}$  are the arbor wheel  $\boldsymbol{B}$  and the remontoir disk, Figure 9-19.



Figure 9-19

### 9.3: Watches with Barrel Remontoirs

The arbor wheel, Figure 9-20, which is squared onto the arbor, has two inclined notches beneath the teeth. The center is recessed and holds a spring whose end fits into a slot of the same width as the inclined notches.



Figure 9-20

The remontoir disk, Figure 9-21, is loose on the arbor and it is free to rotate. It also has two inclined notches, and, in addition, it has two pins, one on each side. The pin on the side that faces the arbor wheel, Figure 9-21 left, fits into the slot in the recess, so the length of the slot limits the rotation of the remontoir disk. The spring, acting on the pin, keeps the inclined notches of the remontoir disk aligned with the notches in the arbor wheel. The disk can turn so that the inclined notches are out of alignment, but the spring will always bring them back into alignment.



Figure 9-21

The pin on the other side of the remontoir disk is the same distance from the center as a pin on the lid of barrel B and so the barrel cannot rotate without these two pins meeting.

The action of the remontoir is as follows:

- (a) Figure 9-22: During normal running, the end 2 of the locking lever (Figure 9-17) fits into one of the inclined notches in the arbor wheel and the remontoir disk. End 1 of the lever locks the rewinding regulator train, and so barrel A and the arbor wheel B cannot rotate. Barrel B rotates, driving the watch train through the center pinion. The pin on the lid of barrel B rotates, as shown by the red arrow and red dot in Figure 9-22.
- (b) Figure 9-23: After a while, the pin on the barrel lid meets the pin on the remontoir disk and turns the disk (black arrow). At this point barrel *A* and arbor wheel *B* are still locked, and so only the remontoir disk turns. As a result, its inclined notch lifts the end of the locking lever.




Figure 9-22

Figure 9-23

(c) Figure 9-24: Once the barrel has rotated far enough, the inclined notch in the remontoir disk lifts the end of the locking lever level with the circumference of the arbor wheel *B*. At this point the other end of the locking lever releases the rewinding regulator train, and barrel *A* starts rotating.




Figure 9-24

Figure 9-25

## 9.3: Watches with Barrel Remontoirs

(d) Figure 9-25: Barrel A rotates the arbor wheel B, winding the spring in barrel B. The remontoir disk is no longer being pushed, and so the spring coupling it to the arbor wheel B brings its inclined notches back into alignment with the notches in the arbor wheel. The arbor wheel B and the remontoir disk then rotate together until, after half a turn, the locking lever drops into the opposite pair of inclined notches. This relocks barrel A and arbor wheel B and winding stops. At this point, the pin on the remontoir disk is half a turn in front of the pin on the barrel lid. And so barrel B drives the watch train for half a turn, at which point its pin catches up to the remontoir disk pin and the process starts again.

The Breguet and Papillion movements have different teeth counts in the remontoir system, Table 9-1.

First, from the teeth counts of barrel B and the center pinion, a half turn of barrel B will run the Papillion movement for 4 hours and the Breguet movement for 3 hours.

	Breguet	Papillion
Arbor wheel $\boldsymbol{A}$	64	60
Barrel A	70	60
Arbor wheel $\boldsymbol{B}$	54	44
Barrel <b>B</b>	72	80
Center wheel pinion	12	10

Table 9-1

Second, from the stop-work on barrel A, the power reserve is about 65.4 hours for the Papillion movement and 54.4 hours for the Breguet movement.

Because only half a turn of the spring in barrel B is used, the spring must be set up so that one of the middle turns, with the most even power output, is used.

If the watch is not carried, the spring in barrel A will eventually run down. This will occur while the remontoir is activated and the spring in barrel B is being wound, Figure 9-25. Barrel A and Arbor wheel B will advance less than half a turn and then Barrel A will stop rotating with the rewinding regulator train free. Barrel B will continue to turn, and the watch will run, until the pin on the barrel lid meets the pin on the remontoir disk. But after rotating this disk until its inclined notches are fully out of alignment, as in Figure 9-24, movement of the disk will be blocked by the slot in the arbor wheel B, which in turn is prevented from rotating by barrel A. So barrel B will stop turning and the watch will stop running.

As soon as the watch is shaken enough to provide some power to the spring in barrel A, it will resume turning arbor wheel B, freeing the remontoir disk, and the normal sequence of events will restart.



# 9.4: Breguet's Side-Weight Mechanism

Although not directly relevant to this book, Breguet's improved mechanism, Figures 9-26 and 9-27, is included for comparison with Recordon's patent in Section 8.2, page 87.

The weight A, Figure 9-26, is squared onto an arbor passing through the movement. It is held in position by an equilibrium spring in the barrel Q, with its inner end hooked to a boss squared onto the arbor; the tension can be adjusted and fixed by turning the barrel, which is locked by the click C.

Also squared onto the arbor is the ratchet R which fits inside the loose ratchet S. The click J is mounted on S, so that as the weight turns anti-clockwise R turns S anti-clockwise through the click. When the weight turns clockwise, the click J rides over the teeth of R and S does not turn; the click K, mounted on the plate, ensures that S cannot turn clockwise. Thus winding takes place in one direction, when the weight drops.

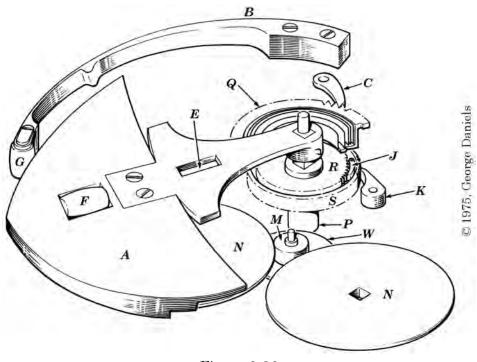


Figure 9-26

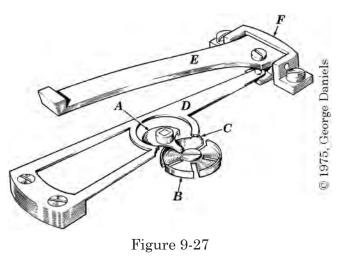
P is a pinion rigidly attached to the ratchet S. It winds the two mainsprings through the intermediate wheel and pinion WM, which meshes with the wheels N squared onto the barrel arbors.

The weight oscillates between two banking springs B. These springs have rollers G to minimise friction between the weight and the springs.

Because some movement of the weight might occur, because of play in the pivots and flexing of the arm that attaches the weight to the arbor, the weight also has rollers F to prevent it rubbing on the case or the plate. Additionally, in some watches Breguet used spring-mounted jewels for the weight arbor and they increase the possible movement of the weight. The watch on the cover of this book shows a light mark on the top plate caused by the weight rubbing.

The locking mechanism, Figure 9-27, is the same in principle as those in Recordon's patent, the barrel remontoir mechanism, and the center-weight mechanism (see Chapter 11, page 123).

It uses stop-work with a finger A, squared onto the barrel arbor, meshing with the wheel B mounted on the barrel. As in the other mechanisms, B has a boss at C which, when the mainspring is fully wound, raises the spring D which, in turn, raises the lever E, pivoting at F. The end of E enters the slot E, Figure 9-26, to lock the weight.



Compared to Recordon's patent (Figures 8-1 to 8-3, page 88), Breguet's mechanism is almost technically identical. The improvements made by Breguet are:

- (a) Using two mainspring barrels. This has nothing to do with the self-winding mechanism.
- (b) A more sophisticated equilibrium spring.
- (c) Improved banking springs.
- (d) Adding rollers to the weight to avoid rubbing against the plate or the case.

# 9.5: The Equilibrium Spring

The equilibrium spring is not just an improvement, but it is an essential part of the mechanism.

Consider a watch with a weight that is not supported by a spring. Then the weight acts like a pendulum and must pivot at the pendant so that it can swing freely; Figure 9-28.

But a watch placed in a pocket need not be pendant up, and frequently it will turn to one side or the other. Then the weight can rest against the case or one of the banking springs. In Figure 9-29, winding can only occur if the weight rotates clockwise and, to do so, it

must lift up against the force of gravity. Because the weight cannot oscillate, the movement will be quite small and the winding will be very inefficient as the weight bounces against the case or the banking spring.

The consequence is that the equilibrium spring is essential, even with a weight pivoting at the pendant.

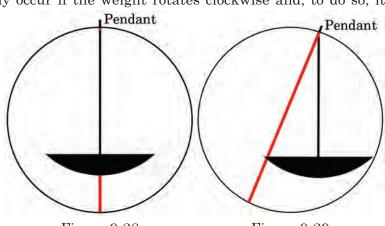
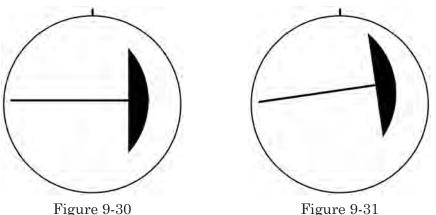


Figure 9-28

Figure 9-29

The pivot point is arbitrary, but the ideal is horizontal, Figure 9-30. This is because when the weight drops, the movement created by the motion of the wearer is assisted by gravity. In contrast, when the weight rises, the effect of gravity will be to reduce the motion, and so the movement of the weight is asymmetrical. The side-weight mechanisms of Recordon and Breguet make use of this. They have unidirectional winding where the click and ratchet act when the weight drops and gravity is enhancing the movement of the weight. Which is why some side-weight mechanisms have the equilibrium point above horizontal, as in Figure 9-31. This arrangement maximises the clockwise, downwards motion of the weight and so improves the winding efficiency.

Clearly, unlike the rotor mechanism, the side-weight mechanism is affected by the position of the watch, and its performance deteriorates as the watch is moved from the ideal, pendant up position.



The heavy weight moves the center of gravity of the movement away from its physical center. And so the watch, loose in a pocket, will turn to bring the center of gravity to its lowest point, with the weight about vertical. This rotation will be significant every time the weight strikes the bottom banking spring, because that will force the watch to rotate. If the weight ends up in a near vertical position, the behaviour of the mechanism will be similar to that of a rotor mechanism.

Léon Leroy appears to be the only person who has considered this problem (Chapuis & Jaquet, 1952, page 211; 1956, pages 220-221). He suggested a tight-fitting pocket or a short chain to keep the watch vertical.

# 9.6: Performance of the Side-Weight Mechanism

The performance of the side-weight mechanism is limited by:

- (a) The weight can only rotate about 40°, 20° on either side of the rest position. The following analysis assumes large swings when the rest position is not important. Having the rest position high would improve the performance with smaller swings.
- (b) The mechanism has unidirectional winding and half of the movement of the weight is wasted.
- (c) To be effective, low gear ratios are used in the small train connecting the weight to the barrel arbor. One result is that the weight must be larger and heavier to overcome the reverse power of the mainspring.

Estimating performance is difficult, because there are different designs and often not all the necessary information is provided.

Recordon's patent (Section 8.2, page 87) specifies the pinions, but not the wheels. Assuming Figures 8-1 and 8-2 are to scale (which is very optimistic) and assuming all teeth have the same module, we can estimate the winding train to be (10/33) (12/40) = 1/11. This ratio of 11:1 seems too low. We can also estimate the maximum rotation of the weight to be about 40°, 20° on either side of the equilibrium point.

Daniels (1975, page 344) provides no details, but he states that Breguet's winding train has a gear ratio of 24:1, and one turn of the two barrels (which have 4 turns) would run the watch for 15 hours.

Breguet himself is more specific (Chapuis & Jaquet, 1952, pages 99-100; 1956, pages 104-105). His train is (10/36) (15/80) giving a ratio of 19.2:1. In addition, he states the watch has two barrels of 4 turns giving a running time of 48 hours, 12 hours per turn. It is interesting to note that for this watch to wind the barrels sufficiently to give 15 hours running requires (15/12) 19.2 = 24 turns, exactly the same as the watch described by Daniels.

Neither source specifies the maximum swing of the weight. An early watch with a single barrel (Daniels, 1975, page 114) appears to have a maximum rotation of about 44°, 22° on either side of the equilibrium point.

Using Breguet's description, when the weight moves  $40^{\circ}$  it requires (360/40) 19.2 = 172.8 oscillations of the weight to wind the mainsprings one turn, and 691.2 oscillations to fully wind the watch.

Breguet states that two minutes of shaking are sufficient to fully wind the watch. That is 691.2/120 or about 5 3/4 oscillations per second with the weight bouncing off the banking springs. In comparison with the rotor mechanism, at 4 oscillations per second it will take a little less than 3 minutes, and at 5 3/4 oscillations per second it will take 122 seconds, which is the same. But this compares rotating the barrel 4 times and the fusee 7 times. If we want to wind a rotor watch for the same 48 hours running time, 4 turns of the fusee, then it will take about 70 seconds.

Breguet also states that 15 minutes of walking *at an ordinary pace* will wind the watch. That is, the barrels rotate 1.6° per second and the weight must move a little more than 30° per second. If there is one oscillation per second, then this suggests the weight hits the bottom banking spring and rises about 10° above the equilibrium position. But Breguet may be referring to two oscillations per second.

Thus rotor and side-weight mechanisms have a similar efficiency.

Finally, with regard to the locking of the weight, Sabrier & Imbert (1974) stated:

... the system with "oscillating weight" of the Breguet type, presented the opposite disadvantage, That is, the system of winding was so effective, that too often it broke the fragile system of locking the weight, which, almost inevitably involved the rupture of the mainspring of the watch.

Considering the quite large numbers of these watches, this seems unlikely to be true.

# 9.6: Watches

Breguet's watches are illustrated in many books, and we will only make a few remarks.

There appears to be only one watch attributed to this period, before 1780, and it is not self-winding. It is watch 91/122, which is said to have been begun circa 1775 because the case bears hallmarks for July 1774 to July 1775. It is a quarter repeater with verge escapement, and is illustrated in Antiquorum (1991, page 22, lot 3) and Breguet (1997, page 35), but there are no views of the movement.

In addition, Daniels (1975, page 21) provides a facsimile of a 1780 promissory note for a watch made in 1778.

Regarding other early watches, Daniels (1975, page 67) states:

"Of the repeaters made before 1787 ... very few survive. Except in their cases they show almost nothing of the potential ability and style that was to create the legend of Breguet".

Breguet's early repeaters used an adaptation of Stogden's design (Watkins, 2011, pages 44-56). For example, watches number 128 5/85, May 1785 (Daniels, 1975, page 140), which is a Stogden minute repeater with an old style, pierced cock. And watch number 155 2/86, February 1786 (Daniels, 1975, page 141), which also has an old style, pierced cock. Later Breguet adopted a more conventional design, still with old style, pierced cocks; for example watches numbered 3/88 and 223 3/88 (Daniels, 1975, pages 118 and 142). Although using cylinder escapements, the watches have fusees. Early watches had conventional cases (Daniels, 1975, pages 126-127).

Ignoring the barrel remontoir watch described above, the oldest known self-winding watch is numbered No. 1 8/82, August 1782 (Sabrier, 2012, page 91). It is clearly much more sophisticated than the above examples of repeaters and shows the style that made Breguet famous.

Two other early watches are 2 10/82 and 8 10/83 (Daniels, 1975, pages 64, 114 and 139). However, all these watches are too late and they cannot be used as evidence for pre 1780 watchmaking.

Finally, as noted above, Breguet stated that in 1780 he made a self-winding watch for the Duke of Orleans, and a watch exists which is inscribed on the weight:

#### Faite Par Breguet Pour Mr le Duc Dorleans en 1780.

Chapuis & Jaquet (1952, pages 110-111; 1956, pages 116-117), Daniels (1975, page 66) and Sabrier (2012, pages 102-103) note that the movement could not have been made that early and the inscription is false and a later addition. Unfortunately, this is not the watch made for the Duke of Orleans.

# 10: Saint-Martin

Although probably irrelevant, the Encyclopédie Méthodique (1784) has a 206 page article on horology which includes the following (page 391), Figure 10-1.

#### Watches that wind themselves

Watches have been created recently which wind themselves by only their swinging, without one being obliged to tighten the spring every day with a key. The method which was found is to adapt to the train a mobile weight, which, while swinging by the least movement, even in the pocket, puts in motion the winding wheel, which operates the spring contained in the barrel, & winds it when it is necessary, stopping by a detent when it is sufficiently wound.

One of the advantages of this invention, is to remove the need for often opening watches to wind them, & for making unnecessary the opening by which one winds them, so that that they are no longer prone to pick up dust; which contributes to them being better regulated, & less prone to get out of order.

#### Montres qui se remontent d'elles-mêmes.

On a imaginé, de nos jours, des montres qui fe remontent d'elles-mêmes par leur seul balancement, sans qu'on soit obligé d'user du moyen usité de resserre le ressort tous les jours avec une clé. L'expédient qui a été trouvé est d'adapter au rouage un poids mobile, qui, en se balançant par la moindre action, même dans la poche, met en mouvement la roue de remontoir, laquelle agit sur le ressort rensermé dans le barillet, & le remonte quand il y a lieu, s'arrêtant par une d'tente lorsqu'il est suffisamment tendu.

. Un des avantages de cette invention, est d'ôter la nécessité d'ouvrir souvent les montres pour les remonter, & de rendre inutile l'ouverture par laquelle on les remonte, ensorte qu'elles ne sont plus sujettes à se charger de poussière; ce qui contribue à les rendre plus réglées, & moins sujettes à se déranger.

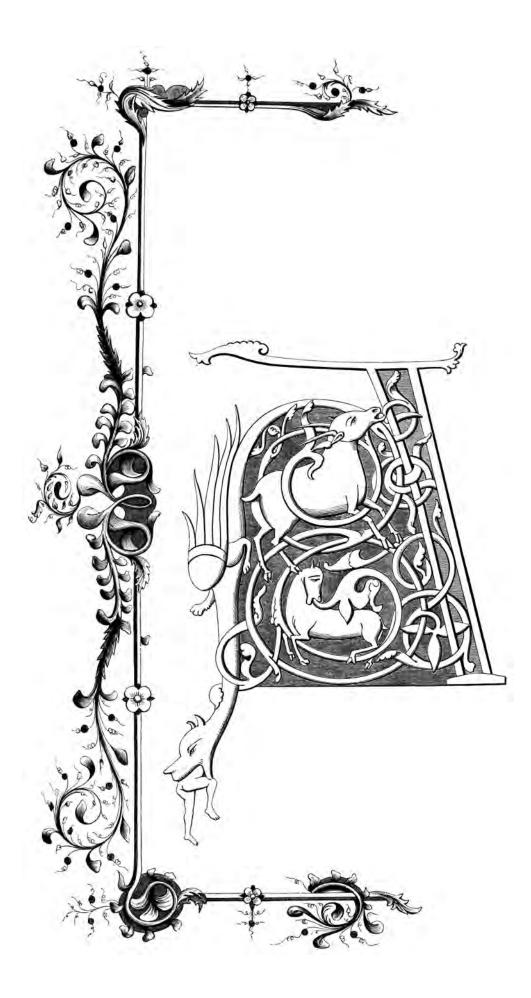
M. Saint-Martin, jeune horloger plein d'industrie & de connoissances relatives à son art, a porté cette nouvelle invention à sa perfection, par des procédés qui lui sont particuliers, & qu'il peur adapter aux montres ordinaires.

Figure 10-1

Mr Saint-Martin, a young watchmaker full of industry & knowledge relative to his art, has brought this new invention to its perfection, by processes which are particular to him, & which he can adapt to the ordinary watches.

Tardy (1972, page 583) lists three possible people: Pierre (45 years old in 1784), François-Pierre (master in 1770, so probably about 34 years old), and Jean-Joseph (35 years old), all in Paris.

The problem with this document is the lack of dating. The Encyclopédie Méthodique was developed from the earlier, 1770s Encyclopédie by Diderot and d'Alembert, but it is unlikely that the article came from that edition, and there is no reason to suppose Saint-Martin developed his self-winding mechanism before 1780.



# 11: Center-Weight Watches

There are six known examples of the fifth early design for a self-winding mechanism:

(a) A re-cased watch signed *Guglielmo Meuron*, Figures 11-1 and 11-2, in the British Museum Collection in London; cylinder escapement. It is described below.




Figure 11-1

Figure 11-2

- (b) A re-cased, unsigned watch in the Furtwangen Museum, Figure 11-3; a virgule escapement.
- (c) An unsigned movement, said to have been made for the English market, in a private collection; Figure 11-4.



Figure 11-3



Figure 11-4

#### 11: Center-Weight Watches

- (d) A watch signed *Choisy* à *Como* in the Parisi collection in Milan; a virgule escapement; Figure 11-5 (Chapuis & Jaquet, 1956, page 212).
- (e) An unsigned movement in the Musée de l'Horlogerie in Le Locle; Figure 11-6.
- (f) An unsigned movement; cylinder escapement; Figure 11-7 (See Crott, 2011, lot 503).



Figure 11-5



Figure 11-6

The dating of these movements is uncertain. Sabrier (2012) states that (a) is "in the style of the 1770s" (page 44), and (c) is "late 18th century" (page 46). The staff of the Furtwangen Museum estimate (b) was made around 1790-1800. Chapuis & Jaquet say that (d) "was probably made in the 1850's", but this is almost certainly wrong, as it is technically identical to the other four.

In addition, the three watches for which the escapement is not specified must use either the cylinder or virgule escapement to work with their going barrels.



Figure 11-7



The mechanism used by these watches is easy to understand, because most of their features appear in other watches that we have already examined.

The weight, Figure 11-8, is attached by two arms to a complex centerpiece, Figure 11-9. The center consists of a disk with holes (for the locking mechanism) surrounding the central part for the upper pivot; this has a fixed wheel, a loose pinion and a click.




Figure 11-8

Figure 11-9

When the watch is in its normal pendant-up position, the weight assembly is held above horizontal by a spiral equilibrium spring, with one end pinned to the weight and the other to the cock that supports the upper pivot.

Beside the pivot for the weight is a second wheel, with a loose pinion and a click, which meshes with the wheel attached to the weight, Figures 11-10 and 11-11. This system is identical to that in the rotor mechanism (Figures 7-26 to 7-28, page 69) and provides bidirectional winding of the mainspring.




Figure 11-10

Figure 11-11

These loose pinions mesh with the first intermediate wheel, which is between the plates, Figure 11-12.

In turn, that wheel has a pinion meshing with the second intermediate wheel placed on the opposite, dial side of the movement, Figure 11-13. Its pinion meshes with the barrel wheel that is squared onto the barrel arbor. This is, of course, a going barrel and no maintaining work is necessary. Also, the click-work, which is normally on the barrel wheel in going barrel movements, is unnecessary because that is provided by the self-winding mechanism.

## 11: Center-Weight Watches




Figure 11-12

Figure 11-13

Note that the balance for the cylinder escapement is also placed under the dial. The square on the balance bridge is for the regulator index on the dial.

The weight locking mechanism uses stop-work on the barrel, similar to Recordon, Figures 8-2 and 8-4, page 88, and Breguet, Figure 9-11, page 110.

The first part of the locking mechanism is mounted on the barrel. Figure 11-14 shows the barrel. Its stop-work has a screw by the last tooth that acts as the boss. A lever in the form of a spring, Figure 11-15, is mounted on the barrel lid so that the screw will lift it when the mainspring is fully wound. The end of this spring forms a ring around the barrel arbor.



Figure 11-14

Figure 11-15

Unlike the other systems, which have the lever mounted on the plate, the position of this spring never changes in relationship to the stop-work.

The second part of the locking mechanism is a lever mounted on the cock for the upper pivot of the weight; three views of it are shown in Figures 11-16 and 11-17.

This lever  $a \ d$  is loose under a shoulder screw and the end d, which enters the holes in the ring on the weight, is normally held down by the spring b. The piece e on the lever is over a hole in the plate that corresponds to the ring on the spring mounted on the barrel, Figure 11-14.

So when the screw on the stop-work lifts the ring, the lever pivots and d enters a hole in the ring on the weight and locks it.

One curiosity is that this lever cannot be seen on the watch in the Furtwangen Museum, Figure 11-3; either it uses a different mechanism, or the lever is missing. The other four known watches have the same mechanism as described above.

Finally, there are at least two different methods of banking.

The watch in the Furtwangen Museum, Figure 11-3, has a straight spring screwed to each end of its weight. Although not clear from the photograph, the weight probably banks against either side of the cock for its upper pivot.

In contrast, the Guglielmo Meuron watch described here and the unsigned movement in a private collection have a strange hook mounted on the weight, clearly visible in Figures 11-2. 11-4 and 11-8. But there appears to be nothing for this hook to act on.




Figure 11-16




Figure 11-17

Of the other three movements, that in the Musée de l'Horlogerie in Le Locle (Figure 11-6 and Sabrier, 2012, page 47) has no visible banking system. The watch signed *Choisy* à *Como* in the Parisi collection in Milan (Figure 11-5 and Chapuis & Jaquet 1956, page 212) appears to have straight springs which are similar to those of the Furtwangen Museum movement, but mounted on the plate and not the weight. And again, the movement in Figure 11-7 has a bent spring mounted on the weight, but in this case it is much longer.



# **12: Philipe DuBois**

# 12.1: Biography

The following biography is based on Chapuis (1957) and my own researches on the existing records of the DuBois company (DuBois, 1758-1824).

In 2012 I visited Le Locle and took photographs of all the existing account books and inventories to 1824. The names I use to identify these books are my classification based on the type of book and the titles used by Philipe DuBois.

Although the watchmaking company Philipe DuBois & Fils is neither famous nor well known, it deserves recognition for three reasons. First, the company manufactured and sold watches continuously for nearlyaquarterofamillennium, probably longer than any other Swiss watchmaker, starting in the 1750s and finally closing its doors at the beginning of the 21st century. Second, it was owned and run by the family throughout its existence, and the heads of the company were all descendants of the founder Philipe DuBois, Figure 12-1. And third, the company always operated from the same, small building, erected in 1684 on the Grande rue in Le Locle, Figure 12-2.



Figure 12-1: Philipe DuBois 1738-1808

Guillaume DuBois (1660-1712), Philipe's grandfather, ran a drapery business in Le Locle. When Guillaume died his son Moÿse (1699-1766) was only 13 years old, but in 1719 or 1720, when he was 19 or 20 years old, he took over his father's business and produced the first inventory in the archives, dated 1720, giving details of the stock which the business sold and his assets.

#### 12: Philipe DuBois

Between 1720 and 1732 the business was almost exclusively concerned with drapery and clothing, but in the inventory of 1733 watches appear for the first time: 2 montre depochepour  $\pounds 60$ : (2 pocket watches for  $\pounds 60$ ). Over the following years, a few watches and clocks regularly appear in the inventories: 1741 (1 watch), 1743 (3 watches), 1745 (1 watch and 1 clock), 1747 (1 watch and 1 clock), 1749 (3 pocket watches), 1751 (1 watch and 1 clock), 1752 (1 watch), and 1755 (1 watch and 1 clock).

Of course, inventories are snap-shots of a business at specific times, but it is clear from the very small numbers that Moÿse DuBois was not in the watch making or watch dealing business. Indeed, as the inventories include assets as well as stock to be sold, these items might have been personal possessions and not for sale. But, of course, he may simply have been buying and selling a few items, or some horologists bought draperies and paid him in kind.



Figure 12-2: Maison DuBois

In the next inventory of 1757, the house, Maison DuBois, was valued at £4,000, and a farm at Montperreux, inherited from Guillaume, Philipe's grandfather, was worth £6,800. But there is a surprise, Figure 12-3. As well as a horse *(cheval)*, oxen, cheese, 2 watches and a clock we find *1 mouvement £50-8-0*. Why?

aborne Gon leptu 1 monta 21 Mouvemen 1. a Bendulle å Theval Beaucoup reforminges fromentfarme Vian pas alu dauty que l'on he : 14 Dor , 23 12 Bre

Figure 12-3

A person like Moÿse, who simply bought and sold a few pieces, would not buy a movement without a case. And this movement is worth much more than either of the complete watches (£24 and £36 respectively). So in amongst the expected assets and stock is a mystery.

The answer is probably that the movement was for Moÿse's son, Philipe DuBois.

Although we have found no concrete information, we can be sure that Philipe DuBois (1738-1808) was apprenticed to a watchmaker, probably in Le Locle or nearby. In 1757 Philipe would have been 18 or nineteen years old and at the end of his apprenticeship. And so a movement makes sense. Much more tantalising is the possibility that Philipe himself made this movement as part of his training; it is clearly something special and not an ordinary watch movement. But we will never know.

A dramatic change occurs with the next inventory, *Commençons Le*  $22^d$  *Janvier 1759.* As we would expect, it begins with a long list of drapery, but in addition there is more than a page of watches and movements, Figure 12-4. In total there are 28 watches, 11 movements and 2 cases.

8- 1 Montre en arg? al'angloise - ~	44. ~ ~
281- 1 - 2" - en D'- francoise -	30 . 17 -
-212 1 D'en D' Grave	42
27 1 - D" en lotton D"	41 - 5-
12-1 2" en argun	34
	9A
224 1 D" en D'	22.8 -
43.1 Mouramen	18-12
	28-5
	4

Figure 12-4

The first entry in Figure 12-4 is fascinating: 1 silver *English style* watch £44. Certainly the Swiss watchmaking industry has always depended on exports to other countries, so we must ask: was this watch made for English tourists or for export? Surely an English visitor would not go to a drapery store in Le Locle to buy a watch? And so it seems likely that this watch was meant to go from Switzerland, through France and across the channel to find a buyer. Unfortunately there are no corresponding sales records for us to examine, and so we do not know. But it is certain that Philipe DuBois began selling watches in 1757 or 1758 when he was 19 or 20 years old, barely an adult.

At this point Philipe must have been an *établisseur*. There is no English word equivalent to *établissage*, which describes a cottage-industry organisation. The *établisseur*, the watch manufacturer, would visit independent workers operating from their own homes to order watch parts, dials, cases, etc. Then the *établisseur* would have these parts finished, inspected and assembled in his workshop, the *comptoir*, before selling the watches produced. The workers were paid only two or three times a year, particularly on St. Martin's day and St. George's day, so it is surprising they survived!

## 12: Philipe DuBois

This was a very flexible organisation and établisseurs operated in different ways. Actually most, if not all Swiss watchmakers were to some extent établisseurs. For example, dials, cases, balance springs and mainsprings have always been made by separate, specialist companies and purchased by watchmakers. And Longines, definitely a watch manufacturer, used home workers for some tasks as late as the early twentieth century.

In England a similar system was used, although it was not called établissage. A London watchmaker would buy a rough movement from Lancashire and then use sub-contractors to make the escapement, the case, the dial, the hands, and to do other work. At each stage it was returned to the watchmaker to be checked and tested, until the finished watch was ready for sale.

There are two entries in the 1759 inventory that show Philipe DuBois was an établisseur, Figure 12-5.




Figure 12-5

The first tells us that in January 1759 there was in stock fourniture (watch parts) to the value of £61. But the second entry reads en fourniture chez mes ouvriers £110; that is, supplies in the homes of my workers. This makes it clear that Philipe was using outside workers. So, although the inventory is small, we can deduce that in 1758 the watch company of Ph. DuBois had commenced.

Philipe DuBois was probably taught by his father to keep meticulous records of his watchmaking enterprise. So, in addition to account books, he copied and kept his correspondence and these invaluable documents were preserved in iron trunks. Until one day, sometime in the 20th century, in what can only be described as a short-sighted act,

... alas, a board of guardians, in its too great wisdom decided to destroy them and the burning took place. (Chapuis, 1957, page 17.)

One misguided decision has robbed us, not only of most of the history of the company, but also undoubtedly an insight into the personalities and struggles of the family. All that we have left are some inventories and eight Grand Livres, account books, covering the period from 1758 to 1824; a mere fragment of what existed. Indeed, some inventories refer to Grand Livre F, Grand Livre G and petit livre, but these books have been destroyed. (Many other documents exist, covering the later years to the 20th century, but they are of no interest to us in the context of this book.)

The first of the account books, N° 1 Grande Livre D'horlogerie pour nous Philipe DuBois & Soeur Du Locle (for us Philipe DuBois and sister), is a purchases ledger. It uses a double entry system, with the left hand pages giving the names of suppliers or workers followed by how and when the supplies were paid for (commonly *en argent*, cash, but also in other ways); and the right hand pages give details of the work done and its value. Except for two, the rest of the books are double entry sales ledgers, where the left hand pages give the names of purchasers and the goods purchased, and the right hand pages give details of payments. A number of purchases appear, with the entries reversed as in the first purchases ledger. The exceptions are books containing inventories.

An unfortunate feature of the sales ledgers is that most sales are simply described as *marchandises*, merchandise. A few entries are more specific, usually mentioning repeaters, and we can assume most of the merchandise consisted of ordinary verge watches. But it is likely that some special items are included, unless they are described in missing books.

The first ledger indicates that Philipe DuBois, at the tender age of 20, commenced his watch business in October or November 1758, initially financed by his father Moÿse. Moÿse DuBois had included his son Philipe and his daughter Isabeau in his business, to whom he would sell it, while another son, Guillaume, was established in London. From then the house bore the name *Philipe DuBois & Soeur* until, in 1764, Isabeau married D. Gollin, notary at Corcelles, and Philipe then became the sole head of the undertaking. The second book,  $N^{\circ} 1$  Grande Livre Pour Philipe DuBois, starting on 1 April 1764, begins with payments of £28,116-10-8 to his sister, buying her out of the business, which must have been worth about £56,000 at the time.

Although an accurate comparison is impossible, it is interesting to estimate the value of the business, including all assets, in the currency of today. In 1759 the *Maison DuBois* on the Grand rue was valued at  $\pounds$ 4,400. If we use property prices to compare costs then the business was worth about 9 million Swiss Francs.

It is clear that initially Philipe DuBois finished watches, because early purchases include many tools. After buying, in 1760, unnamed tools for £24-10 from Pierre Louys Brandt, *feseur d'outil* (master tool maker), over the next three years Philipe purchased the following additional tools from him:

- 4 sets of turns (tours), simple lathes, at £4-4 each.
- 1 figure 8 calliper (*huit de chiffre*) and 1 *outil à trou* (some sort of tool for making holes), both for £1-1.
- 1 mainspring winder (estrapade) for £2-2.
- 1 fusee cutting machine (*outil à fendre les fusées*), but as no value is recorded Philipe probably didn't buy it. (But on another occasion Philipe bought an unnamed tool for £30-12 and this very large amount means it was most likely a wheel cutting or fusee cutting machine.)
- 6 pillar gauges and 6 pinion gauges at £0-14 each.
- 1 set of turns (tour) for  $\pounds 5$ .
- 2 dancing masters (*maitre danser*, a calliper for measuring inside heights) at  $\pounds 2-2$  each.

However, as is apparent from the small size of the building, Figure 12-2, as the company grew it must have become increasingly a wholesaler, buying complete watches locally and distributing them throughout Europe, eventually including sales to Russia and the United States of America.

This company continued until the end of 1785 when it was reorganised and named *Philipe DuBois & Fils*, the sons being Philipe Henry and Charles. It is the date of formation of this new company that is generally used as the starting point, even though the old company had been in existence for 27 years!

## 12: Philipe DuBois

All companies relied upon travelling salesmen, making long journeys through Europe to their customers and to the many fairs, showing their valuable samples, taking orders to be filled on their return, and collecting payments.

The sons that Philipe DuBois took into his business undertook long trips in their own carriages; the inventory of 1823 mentions three post chaises:

These healthy and robust mountain dwellers did not fear tiredness nor the difficulties that these voyagers faced at this time. Sometimes disorders (wars or revolutions) burst in the regions that had to be crossed. Thus Charles DuBois tells in his memoires that he had to pass by Waterloo shortly after the famous battle, and that the spectacle of thousands of unburied corpses and the burned farms was horrible to see, so that the image of this field of carnage haunted the spirit of this Neuchâtel man for a long time. However the results of these voyages was always considerable. (Chapuis, 1957, pages 43-44.)

Although the movements were usually ordinary, sometimes the cases and dials would be luxurious:

The first suppliers of the comptoir, around 1760, are the brothers Favre-Bulle who made ordinary dials and dials with days of the month. There were "English" and "French" dials. Other makers were Paul Fage and, a little later, Moÿse Gevrille (or Gevril). Around 1780 it would be Friedrich-Louis Jeanneret. At this time Boidard and Prevost, L'Hoste and Henry Benedik, all in Geneva, sent enamelled dials and other objects to Le Locle.

In this last quarter of the 18th century, rich watches with painted enamel cases become numerous in the Mountains, and the inventories also announce precious snuffboxes, including those that Claude DuBois painted.

In 1785, undoubtedly for watches of great luxury, Ph. DuBois also resorted to reputed enamel artists, such as Loiron and Lissignol in Geneva, who provide no less than 15 paintings in a few months. Let us mention that Jean-Abram Lissignol, student of Jean Marc Roux, made several portraits of Saint-Ours. As for Jean-Francois Soiron, also a noteworthy artist, he went on to be established in Paris in 1800, and one knows of his several portraits of Napoleon and the Empress Joséphine, as well as various paintings of the genre. (Chapuis, 1957, pages 32-33.)

Undoubtedly such watches would not be common.

After trading throughout Europe for many years, Philipe DuBois entered the American market in 1793. The company sold to Nothnagel & Montmollin, Piesch & Mayerhoff and Othenin Girard, all in Philidelphia, between 1793 and 1800. And in 1796 the company sold watches to Himely & Landolt in Charlestown.

# 12.2: Company Organisation

In addition to a "head office" in Le Locle, Philipe DuBois had two major agencies in Francfort and London.

As early as 1766 DuBois dealt with Mr Fischer (probably Conrad Jerome Fischer) in

Francfort. In 1767 the inventory listed a small amount of stock, and then a page of items in 1769; this slowly grew over the following years. By 1774 it is clear that this had become a major materials agency with the stock owned by DuBois; the inventory for that year listing one and a half pages of items; in particular tools, dials and a large number of files. By 1776 this had expanded to four pages, including 300 English and 864 French watch keys, 48 feet of steel, about 2,900 files, 2,000 gravers and assorted tools. But in 1778 and 1780 it had reduced to three pages, and in 1785 there were four, smaller pages. It must be noted that this agency did not sell watches.

From the very large numbers in the inventories, far too high for use within the comptoir, this trade in materials and tools also took place in Le Locle. And so the Maison DuBois housed a drapery store, a watch comptoir, and a tools and materials supplier.

The second agency in London was run by the DuBois family and, unlike the Francfort agency, it does not appear in the inventories. The only transactions that have been recorded in the existing books do not mention watches directly.

Up to about 1771 Abram, the brother of Philipe, was in London and the trade was mainly draperies sent from London to Switzerland. Then the company became DuBois and Lucas for a few years until, about 1780, it changed to DuBois & Fils. And throughout this period, certainly to 1791, much of the trade was from London to Switzerland. So it is probable that any dealing in watches was a minor part of the business.

As well as selling directly to customers, Philipe DuBois sold on commission. It is clear from the inventories that he had his own stock in different houses in Europe, and we presume he was only paid when the items sold. For example, in the 1776 inventory we find clocks, watches and cases *pour mon compte ches* (on my account in the house of) Jaquet (Francfort), Lemmes (Francfort), Besson, Meyer, Zollicoffer, Lichtenauer (Cologne) and Fourneau (Liège).

Finally, DuBois had a vineyard at Bevaix, on the lake to the South of Neuchatel and Grand Livre No. 5 contains many transactions together with inventories of wine.

In December 1785, Philipe DuBois valued his business, after allowing for bad debts, at  $\pounds 171,319$  and the Maison DuBois at  $\pounds 12,000$ ; that is, he was worth about 10 million Swiss Francs.

# 12.3: Watches

I have examined the DuBois account books and inventories to 1794 and found the following entries for self-winding watches:

1780 DuBois & Lucas, London: 8 August "pour 2 montres sans remonter, £32-11" (Book 3, page 122), Figure 12-6.



Figure 12-6

## 12: Philipe DuBois

1780 P. Fs. Jaquet, Francfort: "9893, 1 montre en or s/remonter 24d 13, £181-8" and "10092, 1 montre en or s/remonter 22d 22, £177-16", Figure 12-7 (Inventory 1780, Inventory Book 1, page 343). (22d 22 refers to the weight of the case in deniers and grains.)

10092, 1 Ident Spenneter 22,22



- 1782 P. F. Jaquet (Francfort): "14186, 1 montre en or s/r 31d 22 £213-18" and "14174, 1 montre en or sr 22d 20, £189-15" (Inventory 1782, Inventory Book 1, page 374).
- 1782 5 "*montre en or s/r*", numbers 13963, 13715, 13976, 13975, and 13717, with an average price of £179-2 (Inventory 1782, *Inventory Book 1*, page 378).
- 1787 1 montre "en or sans remonter en poche de DuBois pere, £151-4" (Inventory 1787, Inventory Book 2, page 71), Figure 12-8.

1 Demen or Same remonter en poche de Dubois poens \_\_\_\_\_ 151 4 " 1 Demen 9 \_\_\_ Unio en poche de Dubois fils \_\_\_\_\_ 64 ".



1789 "1 montre a secousses avec Et [with etuy, outer case] dans la poche de Du pere, £134-8" (Inventory 1789, Inventory Book 2, page 117), Figure 12-9.

Monter a fecousies avec Et. Dans la poch de 134



1791 "43587, 1 montre en or a secousses S/Etuy [without etuy], £147-0" and "idem en poche de DuBois pere, £134-8" (Inventory 1791, Inventory Book 2, page 152).

The 1787 and 1789 entries must refer to the same watch, confirming that the expression *sans remonter* means self-winding.

The earliest entry creates two problems. First, at that time DuBois valued ordinary silver watches at about £25 to £30, and ordinary gold watches at about £60 to more than £100 depending on the type of case. (These figures confirm the statement of the Société des Arts in Geneva, Figure 5-2, page 34, that self-winding watches cost about twice that of ordinary watches.) This means the amount of £32 is far too low for even ordinary silver watches, and it cannot be the value of the watches. We can only conclude that it is a part payment of some sort. Second, we do not know the source of these watches. Did Philipe DuBois make them and send them to London? Or were they bought in London from Louis Recordon?

Sabrier (2012, pages 187-188) illustrates two self-winding watches signed DuBois & Fils, and four which have other signatures but are of the same design. Sabrier also notes that DuBois made many such watches.

Another is illustrated in Figures 5-16 to 5-18, page 49. The mechanism is basically the same as that described in Recordon's patent; see Figures 8-1 and 8-2, page 88. These watches can be wound by a key. Note that if the barrel arbor is turned anti-clockwise by a key, to wind the watch, then the self-winding train turns with it and turns the wheel P anti-clockwise. As it does so, the click mounted on it slides over the teeth of the ratchet C and winding is not prevented from happening by the self-winding mechanism.

Although Sabrier fails to provide any dates for these watches, the signature DuBois & *Fils* means they cannot have been made before December 1785 when the company was reorganised and first used the name DuBois & *Fils*. However, the above list shows that some self-winding watches were made before 1785.

### **12.4: Relationship with Perrelet**

Philipe DuBois had relationships with many people who were involved with self-winding watches.

The first is Abram Louys Perrelet. As shown in Table 12-1, there were four people with this name. Although unlikely, there may be five people if the entries without occupation represent a separate person.

Name	Occupation	Dates	Notes
Abram Louys	None given	1767, 1769, 1773, 1774	
Abram Louys	Watch maker	1761, 1767, 1773, 1776, 1780	au cour du Village
Abram Louys	Repeater maker	1765 x 2	
Abram Louys	Case maker	1773, 1776, 1780, 1782, 1786, 1791	Le Comun
Abram Louys le Gros		1774, 1778, 1782	

#### Table 12-1

In addition, there is an entry in 1798 for *La Veuve Abr Ls Perrelet*, the widow of Abram Louys, but we do not know which person died.

Although there were two watchmakers with the name Abram Louys Perrelet, it is very likely that the *horloger au cour du Village* is Abram Louys Perrelet l'Ancien. The absence of the qualification *l'Ancien* is not surprising; at the time of these transactions he was between 35 and 54 years old, too young to be called *Old Perrelet*. And so, the qualification *le Gros* for the other Abram Louys Perrelet would have been more likely during this period.

#### 12: Philipe DuBois

There are four transactions for Abram Louys Perrelet that contain interesting details; these are given below. The remaining five transactions are inventory entries (for 1767, 1769, 1773, 1776 and 1780) simply listing outstanding amounts of money.

In the first entry, Figures 12-10 and 12-11, between January 1761 and June 1763 Perrelet was paid a total of £151-14-0 for finishing ten movements. (DuBois, 1758-1824, *Book 1*, page 82.) The numbers 414, 455, 456, etc., are the serial numbers of movements.

Abram Louys Forrelets Fareleb Justel 11 Porte afontraine Los 11 06 incolay 061 auni 57 24 plus 748 2 7% inte The all Figure 12-10 17 61 in Isa ge 1012 1 13 2186 Anvier 6 14 Sus TT AIA Juitter 11 170 actobre 5 The -11. AS5 0 A56 28 195 12: 539 Aunt 16 1762 14 243 16 7% 2 263 14 1 finisings -11-585 1762 Justel 16 16 15 811 78 hullet 06 1763 Alu 1 Ditte 15 887 16 Vovembu 98 11. 126 Man 1 Dille 132 23 hum

Figure 12-11

The second entry, Figure 12-12, is in the 1767 inventory (DuBois, 1758-1824, *Inventory Book 1*, page 46), where the case for a watch is in the house of Dl Hugnin Wirchaux, but its movement is in the house of Abram Louys Perrelet.

The next entry is in the 1773 inventory, Figure 12-13 (DuBois, 1758-1824, *Inventory Book 1*, page 182). It lists six movements at the house of *Abr. L. Perrelet*. From their values, these six movements are clearly ordinary and cannot be self-winding movements.

#### 12.4: Relationship with Perrelet

Ches D'Hugnin Wirchaux Dotte Cistlie - ette mouvent Ch. mijs Ferrelle 1.50

Figure 12-12

1 Semelet Chis abr. 1. Houvent. ave, ca Do 16 1 Jour 9.0 9.10 Jour .. 0 Ve 10 18 10

Figure 12-13

And later, in a list of debtors and creditors in the same inventory we find *Abram Louys Perrelet horloger*, Figure 12-14. Both presumably refer to the same person.

Abram Drol Det Biwnet \_\_\_ 28. 16. 8. pujes Abram Louijs Semelet hortoger page Mademoiselle Tuine Sundoy --315 3.1

Figure 12-14

The last interesting entry, for *Ab. L. Perrelet*, appears in the 1774 inventory (DuBois, 1758-1824, *Inventory Book 1*, page 229), Figure 12-15.

The double line above the entry for a repeater suggests that this is a separate entry and Perrelet had only two rough movements.

# 1234 1 Monour Brus 1235 1 Joen on 1 Monte a repetition en or Snie - 91 151 4

Figure 12-15

### 12.5: Relationship with Sarton

The second person of importance is Hubert Sarton who, in 1785, is described as  $M^{tre}$  Horloger a Liège; Figure 12-16. Unfortunately the French term *maitre horloger* is ambiguous and this means master clock and/or watch maker.

1785 Monsieur Sarton. M. Horloger Liege Co loise & Septembe Fire Ou present line . \_ . 8

Figure 12-16

The earliest record, Figure 12-17, covers the purchase of merchandise from 8 October 1777 to 1785, during which time Sarton purchased goods to the value of  $\pounds 45,887$ -10-10.

		1777			
	1	Mons: Sarton à fiège 190	it	2.10	
1. 1. 1. 1. 1.			1 231	£ 1200	
Octobre-	8	Pour Marchandifes	160	and the second s	
· Deambre	1.	Ruz	160	/1	-
1778. foire depart	ne	Pus	1	1 550	Te
Div		9hus	1 29		12
foire derf	2	Ru	-1 9		1
0 1	1.		82	7190	12/
1779 - your deplay	ue	Ru	1 105		
1 Dille		Rue	153		
faire de y a	section with a section of the	Rus	170	9 0100	
1789 Novembre	and the party of	Rw	173		
Decembre	27-	Rus	224	0/99	10
1780 - Joize De Page	m	Ru		1 10558	18
0 - 1			C	1.00	Y
aourt	15 .	Hus	- 74G	1 1-1	1
( Degle		Rus	- 287		
Vorembra	- 7-	Rus	- 299		4.
1781 Janvier		Rus	307	# 19A	17.1
mare	20	Ru	368	10 939	10-
( st. paque	-10-	Mus		10	- 9"
1	10	Ru	16	T 306	"
Juin	_ 12 -	Plue	2 49	3516	
for the			7-1	1838	10
18-	9-	Rus	-1 ·	24	3.
200	18 .	Phie	68	1 124	15.
man EUD	11 -	Ru	107	2345	1.
1782 Joire de Pay	0		131	354	6.
foised age	3	##	162		310
	2		E	32503	
1. I.	her	Pur Vallence de Compte	-	3608	14 "
forze day	12	Plus	- 504	1008	- :+
1789 ( in pag	A COLORADO	Plus	236	2713	- 0
you - for pag	Ser		306	162	10 .
1784 Pan	ique_	Plu	- \$74	1835	19
a-sige	S	Ru		125	18-
1785 / 1. no	4100 -	Plus =	- 117		-
for dugt	b	Rue	14	199820	1
1 1	-	∞ 13381.7~	-		and the second

Figure 12-17

More disappointing is that there are no details for what Sarton purchased; *marchandises* are probably ordinary watches of the time, but could include other items. We do not know.

Sarton next appears as a creditor in the 1789 inventory for the amount of  $\pounds 13,128$ -3-0.

And then, Figure 12-18, in the eight years from 1786 to 1793 he spent £155,028-16-2; a little less that £20,000 each year (DuBois, 1758-1824, *Grand Livre A No. 1*, page 209).

#### 12.5: Relationship with Sarton

/	-		1	Toil.	Pa	rlon	, 11	Tar	Ga	hd.	BI	10	11	ti	er	100	
	100		Vi	1011.	Jui	non	- 211	tire	1000		pel	07	13	R	Pour J. Hung 68	L.	~
	PF .	P.P.	1.000	Marchandi					Journal	104	-	10	1		168	1	1
786.	Fr Farl	I lay	R	i suatenunan	. laine		-	+++++		167	1	03	16	8	3922	1	1 7
	Via Var	4	1R							269		12	-	12	8		8
	5.3	14	19P							282	1 12	72			+ 890		8
	, bu		9Pm							305	15	94		144	1113		6
187	Janto -	1.000	The	J						384		15			150	1.00	
1	Fr Fort	F Tage	1 march							391	1 0-	32			6120	1	8
-	may-	8	Shis							120	1	48	16		1 1713		1
1	2007	2	Str.							510	4	313	1 .	In	4060	r • •	2
88 .	New moles	1	Rus			. inite all				575	-	45	5	-	101		
	The Tor	T- Fag	Ru							624	4	527	5		3169	1.00	1
	Juin	12	Rus							629	1	540	+ +	14	378	4 7	
-	1	29.	Rus							699	8	624	3	- 11	- 603k	1200	
	812	10.	Ru. Rus							704	1	93	1	14	63		2
	Jany	14.	Plu.							738		282	6	7 Page 1	1 897		
89.	Juny	20	TRu							754		312		1	218	1	8
33	fornied.	8	Phu:							1 4	1	017	-	-	711	15	
1	#	15,	Rus							1 19	1	763	6	8	531	1	6
-0	mars		Pu.							1 70	5	362		4	3753	1	8
	May .		Au							74		898		4	2028		
-1	avul	24.	Rus							80		819	12	6	594	1	
1	May_	16.	Rus							85	10	362	-	4 -	725	1000	
-	forte de	7 Pw	Ru							156		404	5		982	14	9
21	5ª-	11.	Rue							178	and the second second	144	7	6	101		1
	x4.	31	Aus							218	-	113 736	. 7	6.	774	the second se	1.
· · ·	farier	10010-000	a	*******		• • • • • • •				274		364		4	3315	1.	1
1	US: THE	1-	Thu Ru		in repel?	htenses				1		530			371	1	-
	Jun	2	Rus	. 1 111011112	a reper		1233			343	12	503		-	8752	12	2
		24	Ru							358		877.	· 14		2713		
	Tr Fort		Rus							473	and the second	325	10		927		
	Novemb		Rus Rus							482		391	u	a	2373	14	51
	Janva		Rus							529		724	*	-	1206	116	
		30	Ru							541		295			1606	10	1
	AVIIO		Thus		·					557	133	716			501	4	-
	R. Fint. Hiny		Rus						4	658	2	606	1	-	1824		
	Juin.	5	Rus							666		511	æ	-	4283	1 1	Z 1
	Inay.	30.	Mu	Voyage de No	the Dulyois	Jule				687		517	10	-	4562	ſ .	
	Jan .	01	Rus				• • •			690		348		in	2/3		
1	Julle	7								699		795	-	-	4756		
	the second	28.	Rue							713		121.			1484	14	
	2.3									726		889	- 14		1322		+
			13all	ince du Compil	cu Delu				-	-def 2	126	373	18	62	88451	13	
	行用时	TJ	Thu	ince du Compil						63		746	. 12		20112	6	
	Asvente	10	Thu				- 22			72		899			315		ż.
7.02	June	5	Rus					+ + +		92		113			A279	2	
15	Finial	16	Thu							130		746	*		522	4	
	To link	P'Fage	Thu							152		285		1	199	10	H
	Juin	7.	Hui							285	13.	329	- 2	in a	9330	7	
	Muy	10-	Thus Aus			- main		100		261,		46	- 4	-	3002	4	
	Juiller	12	Rut	3 Luij	All AL	3				269		150	-	4 1	315	*	
	84	24	Rus	1. All		5				273 .	139		-		9305	24	
	84	12	An.	C aba - e i		e				295		116	·		4071	8	
	34		Tu.							379.		32	4		722	14	
79.0	Juny.		The Post				10.2			389		180	*		11/11 13/19	12	
12	A +	24	May				- 1.	****		402		69			1098	6	ģ
	To-Tin	Enge	Ra	*****		****		a the second sec		107.		50	10	-	945	7	4
	Mair	9.	This	- contra						415	15	60	10		1002	7	
		2007				1220				476.	57	53	17	11-	1027	13	1
-	11	1	12-1-			the state				Jut?		26	*	"-0	155028	4	ł
		1				10 1 1 1 1 1 1 1 1 1 1 1 1 1 1 1 1 1 1		and the second	-		-2214	15%	- 91	62	15502811	64	ø

Figure 12-18

#### 12: Philipe DuBois

Reflecting this very large amount, Sarton's title has changed to *Marchand Bijoutier Comissaire à Liège*, merchant jeweller and commissioner, and he is clearly acting as an intermediary wholesaler between DuBois and local retailers.

Five entries are more specific than the usual marchandises.

First, there is one *montre* à *repet silindre*, a cylinder escapement repeater, for £371.

Then on 30 May 1791, there is *voyage de Nostre DuBois Fils*, travel of our DuBois sons, costing £4562-2-0. This must have been a special trip to Liège.

Finally, in May and June 1792, there are a total of five *caisses* (boxes), numbered 1 to 5, costing  $\pounds$ 9,304 for the first three,  $\pounds$ 4071 and  $\pounds$ 722. Unfortunately, we do not know what they contained.

The next entries, Figure 12-19, show a dramatic decline in activity with only  $\pounds 20,707$ -14-4 being spent in the five years 1795 to 1799. And Sarton is now described as a *Negot en Bijouterie*, a jewellery dealer. This period corresponds to the invasion of Belgium by the French Revolutionary armies in 1794, which caused a downturn in Sarton's business.

Doit H Sarton Megot en Bi	jou	iter	e.			
1795 - Hi tort My & Pour Marchandice . Journal	1/212	£ 3715		.2	2600.10	
195 - Hondry 2 20th Marchannice	A months				315 4	12.0
Rus	1 293		1000	"	2348 10	4
xt g Rus		0 1854		2/ 11	1297.16	
		9374	. 6/	600	6562	1
1797 . Fr. Fort F Jug Plus	416	66	-		46 4	"
	per a	9440	6	64	6608 h	4
1798 . Dem. F paque Pour Ballence du formple eq de fine pour payer à la tentrie de la port " fin luy à 12 mois avec	Interest a	1.5 10%0 .		5		-
		1.0/0	6	64	3463 16	6
Juiter 24 Pus Juiter 24 Pus 1799 Avril 9 pour le Britter ay define fait un Obligation en favece de l'ancienne Societé d'Arcola ey	1579	270			189 -	-11
millet, 24 Stus	\$ 598	5390 4948	G	6	3463 16	7
in the second of particular ad affine for the bong anime on favora of a detail of a second of a		4940	-	1	0400-16	4
	-	0		0		
	Def. 2	15556	13	" 2	10889-12	ð
avril 9 Bullence du Compte ay defus qui foit parte d'un Obligation ave l'uncien Soite	4. 1	Á871.	5.0	11	3409 17	4
				3		
	12	1871.	5	15	3409.17	
		1071		1	0409117	14

Figure 12-19



### 12.6: Relationship with Perret Jeanneret

Philipe DuBois had a relationship with Jonas Perret Jeanneret from 1767 to 1782. Unfortunately the only information is one financial transaction and five mentions in inventories, so we have no information about what was purchased or sold.

### 12.7: Relationship with Recordon

There are four tantalising references to Recordon.

The first is in the transactions of DuBois & Lucas, negotiants in London (DuBois 1758-1824, *DB No 4*, page 122); see Figure 12-20. The majority of the transactions, covering 1778 to 1779, are purchases by Philipe DuBois from London; boxes and barrels, whose contents are unknown except one barrel appears to have contained steel. And there are a few purchases from Switzerland, including cheese and a clock.

"	- +	5	0	
1780 Juno 2. pour la pension 2. Ma Dubois	383 .	4:	9	3
ferrur 22 pour restant d'un effet hu Recordon	384	51-	- 5	v
" 29 Sun to orde W Tayue Drof	186.	200		
1 1 main 3 genuiles fur Londies	393 -	6	14.	6.
may - 9 remis a M "Dandor - pour present and particular	- 090			-1.
"- remies a ab fave fil - pour teurson		12	12	"
17 pour 1 Paudule Vende a Cuita	394	9	1	-11
as a la l	395 4	18	18	4
	398	2	17	94
Juin 5 pour A Son Guide Sor	399.4	3	10	3
	A03 +	7	9	
16 may have alignation and A ( Constand 240 -		10	10	
27 now I Carlo Deced TD A 114 content 665 the p. & I ence	407 4	42	5.	3
acoust 5 pour tallowy due le thonneous fayance	400 -	5	5	
8 pour 2 monte Sans sementer		32	11 -	- ,

Figure 12-20

The entry for 22 February 1780 reads *pour restant d'un effet sur recordon*, for the rest of an *effet* (a financial instrument?) to Recordon £4-9-3. It is tempting to relate this to the following entry on August 8 for two self-winding watches (see Section 12.3 and Figure 12-6, page 135), but there is no obvious link.

The second entry is in the transactions of DuBois & Fils in London, the same company with a change of name (DuBois 1758-1824, *DB No 4*, page 158); see Figure 12-21. As before, the company sent barrels, boxes and other items to Switzerland in exchange for money and a few items, including cheese. On this occasion, 6 February 1781, the transaction with Recordon was for  $\pounds 40$ -3-3.

13 Pour 1 Spet Sur Recordon

Figure 12-21

#### 12: Philipe DuBois

The third entry for 20 September 1783 is on the same page (DuBois 1758-1824, *DB No 4*, page 158); see Figure 12-22.

Entemble

Figure 12-22

Finally, on 26 December 1783 Philipe DuBois recorded the unpleasant fact *Pour le Bt de recordon qui n'est pas payés*, for the billet (?) of Recordon which is not paid, to the value of  $\pounds 29$ -18-6. This is the same amount as in Figure 12-22.

Pour le 15' de recordon qui n'est par paris

Figure 12-23

### 12.8: Relationship with Moÿse Gevril

The watchmaker Moÿse Gevrille, as the name is spelt by Philipe DuBois, was one of two people with that name. The other, listed in Bourdin (2012) was an enameller and dial maker, and he was also used by DuBois.

The watchmaker appears in the 1782 inventory (DuBois, 1758-1824, *Inventory Book 1*, page 403), but there is one detailed entry for 1786 to 1791, in which Moÿse Gevrille is described as a Master Watchmaker; see Figure 12-24 (DuBois, 1758-1824, *Grand Livre A No. 1*, page 140).

Mo Doit. Moijse Gevrille Mai	itre	the second	and an
Horloger Sur Le Cretvaillant. Avoir	De Heuch -	14	10.
1786 Jerrie 22 Pour 3 mouvements		16	5.
Avril 3 Pour 3 Idem	352	16	-
1787 may 5 Pour 4 Jour 328	/170	8	
788 - x <sup>2</sup> 31 Pour 2 Hem 731	226	16	•
1789 - 10rd 15 - Pour 1 - Dan 34	- 113	8	4
may 21 Pour 2 Hom	113	- 8	"
1711 7to 3 Pour 2 Idem	218	8	
Contrent de Mene	1957	4	4

Figure 12-24

The most important point is that the 18 movements sold to DuBois cost more than £100 each. And they are unlikely to be repeaters, because making repeater work was a separate speciality.

#### 12.9: Relationship with Meuron

We can compare the 4 movements sold in 1787 for £117-12-0 each, with movements listed in the 1787 inventory (DuBois, 1758-1824, *Book 4*, pages 56-58). The prices in the inventory vary considerably, but an indication of the range is given in Table 12-2.

Туре	Price Low	Price High
Rough	£4-14	£15-13
Rough with repeater work	£48-6	£65-2
Finished with parts (before gilding?)	£17-10	£33-19
Finished (gilded?)	£28-0	£40-2
Finished with repeater work and cylinder escapement	£100-2	

Table	12-2
-------	------

A rough movement (mouvement brut) could vary from little more than the plates to an almost complete movement, and some entries are quite specific. For example, 1 mouvemt Brut avec ressort £6-12 (with spring); and 1 mouvemt Brut avec ressort coq & pign rouage £15-13 (with spring, balance cock, pinions and wheels). The spring is probably the mainspring.

It is clear that the movements produced by Moÿse Gevrille must be special. And, as they are not described as repeaters, it is possible that they are self-winding movements.

### 12.9: Relationship with Meuron

In addition to the meagre information in Chapter 6, page 54, the DuBois account books provide a little more. There are 34 entries that are summarised in Table 12-3.

Name	Location	Dates	Occupation
Lardy & Meuron	Neuchatel	1782-1794	Negociants
Meuron		1759 (1785?)	Watchmaker
Meuron	Chaux-de-Fonds	1785-1787	Negociant
Meuron & Bovet	Neuchatel	1791-1799	Negociants
Meuron & D'yvernons	St Sulpice	1787	
Meuron & Silliman		1775-1780	

Table 12-3

Unfortunately neither the given names nor the location of the watchmaker are provided.



# 13: Methodology

### **13.1: Historical Method**

The problems facing historians are fundamentally the same as those faced by a jury or a judge at the end of a criminal trial.

Throughout a trial, evidence is presented by witnesses who are asked to state "the truth, the whole truth and nothing but the truth". Unfortunately this does not happen in practice.

First, the prosecution and the defence only elicit evidence that is helpful for their cases. And so, frequently only fragments of the "truth" are presented. Second, because of contradictions, it is often apparent that some witnesses lie. As a result, the jury is given a mixture of partial truths and lies. And third, usually the evidence does not conclusively prove what happened, so that alternative, conflicting interpretations are possible. Indeed, if that was not the case, juries would be unnecessary.

Thus juries are required to reach an interpretation of the evidence *beyond reasonable doubt* and to decide the matter on that basis. Often this is not too difficult. By examining different possible explanations it can become apparent that one explanation is much more credible and so much more likely to have taken place.

Unfortunately, some people believe in a clear true/false dichotomy, where evidence is absolutely true or absolutely false. But this is not correct. Indeed, there is a continuum from absolutely false to absolutely true, and explanations of events lie somewhere on that line with different probabilities of being correct.

Another way to view historical research is to see it as similar to putting together a jigsaw puzzle where a number of pieces are missing. And, to make it worse, some parts of the picture are interchangeable and can be fitted in different places. The problem is to arrange the pieces correctly and to decide what probably existed in the missing parts.

So, historical method, although simple in principle, is very difficult in practice. It is based on *sources*, *hypotheses* and *analysis*.

Sources can be categorised into three classes:

- (a) *Primary sources.* Primary sources are contemporary documents and artefacts. They provide hopefully reliable testimonies on the subject. Fundamentally, primary sources should be eyewitness accounts and precisely datable objects. But it is possible for later documents to be treated as primary sources; for example, when there is a clear link between the report and the original events. However, as views of what happened may be blurred or modified with the passage of time, these sources should be treated with care.
- (b) Secondary sources. Secondary sources are later, non-contemporary documents. In general these will base their statements on primary sources, and their main purpose is to analyse those sources and draw conclusions about the history of the subject.

#### 13: Methodology

Unfortunately, some secondary sources fail to specify the primary sources on which their statements are based. Without some corroborative evidence these sources must be treated with care.

Obviously later, non-contemporary artefacts cannot be sources for earlier events, unless they have a clear link to the past.

(c) *Tertiary sources.* Tertiary sources are documents based on secondary sources. They frequently fail to provide references and often make statements as though they are facts. Generally, tertiary sources simply repeat information from secondary sources or other tertiary sources and so add nothing to our knowledge or understanding of the subject. Consequently, they should be ignored unless there is a compelling reason to do otherwise.

For convenience, some of the tertiary sources that I have examined are listed in Appendix 1, page 228.

*Hypotheses* are essential because the primary sources are almost always equivocal and fail to provide an accurate, complete picture of events. Consequently, it is necessary for the historian to assess the evidence and propose the *most likely* explanation for the events and artefacts. In doing so:

- (a) Only primary sources can be used.
- (b) *All* primary sources must be considered impartially. Most importantly, inconvenient "truths" cannot be ignored.
- (c) All hypotheses must be expressed as *opinions* and not as facts.

The basic aim is to fill in the gaps, to propose a complete sequence of events that describes the history of the subject. In doing so, it is necessary to seek the most likely explanation, which best fits the evidence:

- (a) It makes use of and explains more of the primary sources than any other explanation.
- (b) It relies on the least number of (or least significant) deduced events that are not described in the primary sources.

One useful tool is Ockham's Razor, the law of parsimony, economy or succinctness. It is a principle urging one to select from among competing hypotheses that which makes the fewest assumptions and thereby offers the simplest explanation. The principle is often incorrectly summarized as "other things being equal, a simpler explanation is better than a more complex one." However, the razor asserts that one should proceed to simpler theories until simplicity can be traded for greater explanatory power; the simplest available theory need not be the most accurate.

Deduced events create the most problems. They range from sensible links between known events to what can be considered flights of fantasy that cannot be justified.

In order to test the credibility of such deductions, it is necessary for the historian to *analyse* the hypothesis. In doing so:

(a) If the hypothesis is contradicted by evidence then it must be rejected and a new hypothesis developed.

- (b) Some hypotheses are based on deductions from the *absence of evidence*. For example, because someone wrote about only one person making a self-winding watch, it is deduced that no one else at that time and location had made self-winding watches; therefore the first person was the inventor. Such deductions are very dangerous and their credibility must be carefully assessed.
- (c) Alternative hypotheses need to be examined. Generally events can be interpreted in several ways, and the relative merits of different opinions have to be assessed in order to decide which interpretation is most likely.
- (d) Hypotheses generally have consequences. That is, having proposed an interpretation of the evidence it is necessary to examine the impact it has on the interpretation of other aspects of the history.

The historian needs to be a devil's advocate and deliberately attempt to disprove his own opinions. He should examine and assess alternatives even if they may seem, at first sight, to be unlikely.

Qualitative assessment is necessary, because in the majority of cases it is not possible to know if a statement is absolutely true or absolutely false. A simple example is the statement: *smoking causes lung cancer*. It is impossible to determine, absolutely, if this is true or false, because there have been smokers who have never contracted lung cancer and others who did. But it would be absurd to suggest that, because we cannot prove the link absolutely, smoking does not cause lung cancer; the statistical evidence is unequivocal, and the probability of a smoker dying of lung cancer is much higher than for non-smokers.

To make comparisons between different hypotheses it is convenient to use a scale of probabilities ranging from 0, absolutely false, to 100, absolutely true. That is, we can rate the quality of the evidence for each hypothesis and estimate the likelihood that it is true. Of course, this scale is too fine because it is impossible to assess historical hypotheses with such accuracy, and a scale of 0 to 10 would be satisfactory. However, using percentages, which are well understood, is more convenient.

### **13.2: Teapots and Tlustos**

As noted above, deductions from the absence of evidence must be treated with great care.

In 1952, the same year that Chapuis and Jaquet published their book on self-winding watches, the philosopher and mathematician Bertrand Russell proposed the teapot hypothesis:

If I were to suggest that between the Earth and Mars there is a china teapot revolving about the sun in an elliptical orbit, nobody would be able to disprove my assertion provided I were careful to add that the teapot is too small to be revealed even by our most powerful telescopes. (Wikipedia, 2013b.)

First, if we look at this hypothesis *out of context*, it is impossible to assert if it is true or false. This will be more obvious if we replace *a china teapot* by *a specific object*. That is, the two statements:

#### 13: Methodology

 $There \ is \ a \ specific \ object \ revolving \ about \ the \ sun \ in \ an \ elliptical \ orbit.$ 

There is no specific object revolving about the sun in an elliptical orbit.

are meaningless, because there is no evidence by which they can be assessed and allotted a probability between 0 and 100. More interesting is that the statement

We do not know if there is a specific object revolving about the sun in an elliptical orbit

is also meaningless. This can be re-expressed as:

There is or there is not a specific object revolving about the sun in an elliptical orbit.

But, without evidence, we cannot allocate this hypothesis a probability of 50, neutrality. We simply cannot state anything at all about the hypothesis and it is meaningless.

The teapot hypothesis is relevant. Consider the Perrelet hypothesis, which will be discussed in Chapter 14:

Abram Louys Perrelet l'Ancien designed the rotor watch and made several of them.

Ignoring the historical context of this statement, we will see that there is no evidence relevant to this specific hypothesis. And so it is meaningless.

This will become clear if we propose another hypothesis:

In 1775 Joseph Tlustos designed the rotor watch and made several of them.

Again, there is no evidence relevant to this specific hypothesis. And so it is meaningless.

These hypotheses could both be true, false or uncertain, but we cannot assess them and so cannot make any statement about them. But we will note that both hypotheses are possible, because documents state that both Perrelet (Section 5.1, page 33) and Tlustos (Section 4.2, page 20) invented self-winding watches.

At this point, it is reasonable to suggest another hypothesis:

Abram Louys Perrelet l'Ancien made rotor watches to the design of Joseph Tlustos.

Again, because there is no evidence, the hypothesis is meaningless. In particular, we cannot say, "I do not know". Obviously it is impossible to allocate a probability of 50 (do not know) to all three, because there are inherent contradictions. So we cannot allocate a probability to any of them.

However, such hypotheses may be useful if they are viewed in the context of other evidence.

Bertrand Russell added to his teapot hypothesis:

But if I were to go on to say that, since my assertion cannot be disproved, it is intolerable presumption on the part of human reason to doubt it, I should rightly be thought to be talking nonsense. (Wikipedia, 2013b.)

That is, the hypothesis exists in a context, and that context makes the idea of an orbiting man-made object absurd. (In 1952. Now we could suggest that the Americans, Russians or Chinese could have put a teapot in orbit and perhaps the hypothesis is true!)

A more realistic example is: If archaeological sites with Roman occupation yield a particular type of evidence (the context) and another site does not produce that evidence, then it can be assumed that the was no Roman occupation at that other site. But it is not absolutely certain, and some doubt must remain.

### 13.3: Inventors, Designers and Makers

Unfortunately, it is often the case that writers discuss watchmakers without clearly distinguishing whether they are inventors, designers, makers, or merely sellers.

To state the obvious, an *inventor* is someone who conceives of or devises a previously unknown device, method or process.

If we are to take this definition literally, the inventor creates the *entire* device from entirely new ideas. It is this hard-line view that causes problems. If, for example, if we are to say that Perrelet *invented* the self-winding watch, then we must assume that he knew nothing about them beforehand. For if he had heard of Breguet's Reverend Father (see Chapter 3, page 13), he would have known of the idea of using an oscillating weight and he could not then be called the inventor.

In practice the inventor rarely conceives everything, and the majority of "inventions" include the use of earlier ideas, although perhaps in a new context. So the invention can either be a change or addition to someone else's idea or it can be a new and different application. So to describe someone as an inventor actually requires us to stipulate what was invented and what, if anything, was old.

The word *inventor* also has an emotional value. It is clearly associated with words like "superior", "the first" and "respect", and to describe someone as an inventor imbues them with positive emotional values.

Unfortunately, these emotional values may replace rational thought, and people can write in glowing terms about an inventor without properly considering the invention.

To *design* is defined in one dictionary as "to work out or create the form of something", but another states that it is "to conceive, invent, contrive". Although closely allied to *inventor*, *designer* lacks the emotional values of the former and is a more neutral term. It also more correctly describes both a person who creates a new application of an existing idea and a person who creates part, but not all, of a new design.

An obvious example is: Did Breguet invent the self-winding watch? The answer is "no", but the question is silly because there are a number of different designs. So we should ask: Did Breguet invent *a* self-winding watch? If we rely on extant watches, then we would say "yes" because some early watches are signed *Inventé et Perfectionné par Breguet à Paris* (Daniels, 1975, page 63). But, in contrast, Breguet himself stated that he only improved the design; that is, he invented only part of the mechanism.

In order to avoid the problems associated with the word *inventor*, we will use the word *designer* wherever possible.

Although it is obvious, we must stress that watch *makers* are not designers. Although they may vary a watch in minor ways, they do not create new designs. Of course, the majority of people we call watchmakers did not make watches; they simply bought and sold watches made by other people.

It is clear that the distinction between designer and maker is very important. To be pedantic, the designer of a watch need not have made it, and the maker of a watch need not be the designer. This creates a serious problem with the interpretation of artefacts, watches, because the signatures on them may or may not be significant.

#### 13: Methodology

Many of the important self-winding watches are not signed, and many of those that are signed probably carry the name of a retailer. In which case we can expect that three different people were involved in the creation of the watch, the designer of the mechanism, the maker and the seller.

### 13.4: Examples

To illustrate the process of historical research, we will examine a statement made by Jean-Claude Sabrier (Antiquorum, 2007, page 640). Although the authorship is not given in the catalogue, it has been confirmed by Lemenager (2010). Sabrier wrote:

In the late 1770s, [Hubert Sarton] made a trip to Le Locle, where he was able to examine self-winding watches made by Abraham-Louis Perrelet. Afterwards, upon his return to Paris, he filed a document with the Paris Académie des Sciences, dated December 23, 1778. It concerned self-winding watches with fusee and chain and verge escapement.

First, this statement cannot be correct because the evidence presented in Chapter 7, page 55, shows:

- (a) Sarton submitted a watch, not a report, to the Academy.
- (b) In July 1778, Sarton had several self-winding watches for sale, most likely of the same type.
- (c) Sarton did not live in Paris and he would have "returned" to Liège.

That is, this is clearly an hypothesis which must be rejected, and not a factual statement.

Second, the hypothesis does not state that it refers to a specific design, a self winding watch where the mechanism uses a rotor which can turn a full 360°.

However, it is possible to construct an alternative hypothesis that fits the evidence:

Before July 1778, Hubert Sarton made a trip to Le Locle, where he bought several self-winding watches made by Abram Louys Perrelet. In December, after his return to Liège, he submitted one of these watches to the Paris Académie des Sciences. It was a self-winding watch with rotor, fusee and chain, and verge escapement.

Before accepting this possibility, we should ask the question: What is the purpose of this hypothesis? It is, simply, to show that Abram Louys Perrelet designed the watch described in the report to the Academy, and to do so it is necessary to explain how such a watch could have gone from Le Locle to Paris via Liège. There are two consequences of this. First, and obviously, Perrelet must have designed the rotor mechanism. Second, Sarton must have lied, committing a fraud by submitting a watch to the Academy as if he was the designer. As a result, the hypothesis cannot be studied in isolation and, to determine its validity, we must examine these points as well. In particular, it is necessary to provide evidence that supports the view that Perrelet invented this particular design and that Sarton lied.

Of course several alternative hypotheses can be proposed:

(a) There is no evidence showing that Sarton visited Le Locle. Instead the transaction may have taken place using an intermediary or, although very unlikely, Perrelet

may have visited Sarton in Liège. These alternatives have no effect on the purpose of the hypothesis, and all such variants can be covered by deleting the words referring to Le Locle and Liège.

(b) Although there is evidence suggesting Perrelet had designed a self-winding watch, we will show later that there is no evidence that indicates that it was of the specific type submitted to the Academy, with the rotor mechanism. So an alternative hypothesis is that Sarton got Perrelet to make these watches for him to Sarton's design.

Thus we have two alternative hypotheses to consider:

Before July 1778, Hubert Sarton bought several self-winding watches made and designed by Abram Louys Perrelet. In December he submitted one of these watches to the Paris Académie des Sciences. It was a self-winding watch with rotor, fusee and chain, and verge escapement.

Before July 1778, Hubert Sarton had several self-winding watches made by Abram Louys Perrelet to Sarton's design. In December he submitted one of these watches to the Paris Académie des Sciences. It was a self-winding watch with rotor, fusee and chain, and verge escapement.

Both hypotheses have essential consequences.

The first requires us to find evidence that supports the view that Sarton was a liar, because such an accusation must be treated with great care.

The second must be expanded to include an answer to the following question: As the evidence indicates that Perrelet designed a self-winding watch and it was not the type described in the report, what mechanism did it have?

The above is just an example of analysis, and several other, significantly different hypotheses have been proposed. All of these aim to explain how Perrelet invented the rotor mechanism and yet Sarton submitted an apparently identical design to the Paris Académie des Sciences. And, in attempting to resolve this problem, all these hypotheses must be carefully examined and evaluated.

However, it is an unfortunate fact that most writers fail to use historical research methods. Two examples of poor historical method will illustrate this.

The web site Greenwich Mean Time (2010) has a translation of an article that was first published in 2004 for the Basel Watch Fair (Montres Perrelet, 2004). It fails because:

(a) Analysis. The article states the hypothesis *Perrelet invented the rotor mechanism* as though it is a fact and fails to analyse it and its consequences. In particular, the article goes on:

For reasons unknown, the Belgian [Sarton] patented a movement which resembles the Perrelet one. So: theft, usurpation?

Other than the accusation of theft there is no attempt to explain this event. (To be correct, the report of the Paris Académie des Sciences is not a patent and the movement was identical to those claimed to have been designed by Perrelet.)

#### 13: Methodology

- (b) Selectivity. No-where does the article mention Joseph Flores and his work, nor does it consider any of the doubts raised by him. Only evidence that supports Perrelet is included.
- (c) Impartiality. For example, it is stated that:

**Poor** Abraham-Louis Perrelet is no longer around to defend his **genial** invention against his detractors who **insinuate** that a certain Belgian watchmaker, Hubert Sarton, **completely unknown** to the battalion of technicians, researchers and other precision maniacs, ..." [my emphasis].

Thus there is a deliberate attempt to use emotional blackmail to detract from Sarton, who actually was and is known by many.

Strangely the article ends:

For some reason, Hubert Sarton has disappeared from the saga of the selfwinding watch!

That is obviously not true.

(d) Misuse of tertiary sources. The article presents secondary and tertiary sources as if they provide additional proof. In fact, all the tertiary sources merely repeat previous opinions uncritically and add nothing new. They most certainly do not represent new evidence.

I wonder if the author of this article is a disciple of Schopenhauer (1830)?

Although the Greenwich Mean Time report can be dismissed with disdain, the same cannot be said of the book *The Self-Winding Watch* by Jean-Claude Sabrier (Sabrier, 2012), the publication of which prompted me to produce this work. As has been pointed out (Flores 2012, Watkins, 2012), Sabrier is a highly regarded expert and his book is considered by some to be the first significant contribution since Chapuis and Jaquet's 1952 book.

The description on the back cover states: "This new book by Jean-Claude Sabrier exemplifies the increasingly scientific and methodical procedure adopted by researchers and historians since the 1960's." Unfortunately, it is nothing of the sort. The most obvious failing is that Sabrier does not mention Flores, despite his 17 years of study and copious publications. In particular, he makes only the vaguest of references to the 1778 report (see Section 7.2, page 56), which is absurd, especially as, in contrast, he uses several pages to reproduce Breguet's writings on self-winding watches. But this is just an obvious symptom. Sabrier is selective, presenting only some of the available evidence. And he is not impartial, making definitive statements even though there is no definitive evidence; that is, presenting hypotheses as if they were facts. Indeed, he is not "scientific" (whatever that means) in that he fails to analyse the hypotheses that he favours.

In the context of this section, we are not suggesting that the conclusions drawn by Greenwich Mean Time and Sabrier are necessarily wrong. However, their failure to use good historical research methods means that we cannot rely on their opinions. To decide if they are right or wrong requires us to undertake the historical research that they have failed to do. This includes describing and analysing the hypotheses implicit in these and other books, articles, and web sites.

## 14: The Perrelet Hypothesis

### 14.1: The Hypothesis

Although we have not seen this hypothesis stated succinctly, it is very simple:

Abram Louys Perrelet l'Ancien designed the rotor watch and made several of them.

This hypothesis has two specific requirements. First, it concerns one *particular person Abram Louys Perrelet l'Ancien*. And second, it concerns the *particular mechanism* described in Section 7.3, page 62, and so it must be compatible with the five known rotor watches.

The following sections will examine these points, and I will restrict the analysis to evidence relating to the rotor mechanism. (Other evidence and other mechanisms will be examined later.)

### **14.2: The Documents**

All known documents are provided in Sections 5.1 and 5.3. To summarise their content:

- (a) Two contemporary documents refer to a person with the name Perlet or Perelet, but the given names are not specified. (Figures 5-1 and 5-2, pages 33-35.)
- (b) One contemporary document refers to a person with the name Perrelet, but the given names are not specified. (Figure 5-5, page 37.)
- (c) The association with *Abram Louys Perrelet* was not made until 1859 (Andrié, page 156) and 1863 (Jeanneret and Bonhôte, volume 2, pages 193-195).
- (d) One of the three contemporary documents states Perrelet to be the *inventor* of a mechanism, but the other two state that he is the *maker*.
- (e) Both later documents state that Perrelet is the *inventor* of a mechanism.
- (f) None of these documents specify the type of mechanism.

As we have shown, there is very little doubt that the person referred to in (a) is a person named Perrelet. In addition, the reliability of the biography provided by Jeanneret and Bonhôte makes it very likely that all five documents refer to the one person *Abram Louys Perrelet l'Ancien*.

To suggest that we do not know the name of the person referred to in the contemporary documents, because he is not specifically identified, requires us to answer the question:

If it was not Abram Louys Perrelet l'Ancien, then who was it?

We have considered this possibility and we are unable to name anyone who might, *with more likelihood*, be the person. Unless compelling evidence contradicting this attribution

#### 14: The Perrelet Hypothesis

is found, Abram Louys Perrelet l'Ancien is the most likely person to be that mentioned by de Saussure and others.

Because none of the documents describe the mechanism, it *cannot* be assumed that it was the rotor mechanism.

Whether Perrelet designed a mechanism, or merely made watches using a mechanism, rests on Saussure's diary alone, and the later documents cannot be considered reliable in isolation. So we must ask:

#### Is it more likely than not, that Perrelet designed a mechanism?

Again, without new evidence we are obliged to conclude that Perrelet probably designed a mechanism.

With regard to designing, the Perrelet hypothesis has always been presented in isolation with no attempts to examine the relationship between Perrelet and other makers of selfwinding watches, except for Hubert Sarton. As we will show, the role of Sarton has been considered primarily in the context of deciding that the Perrelet hypothesis is true and that he designed the rotor mechanism. That is, a prejudiced approach has been taken based on the assumption that Perrelet designed the rotor mechanism, even though that cannot be justified by the documentation.

Not even one of the relevant documents, from 1777 to 1863, mentions the type of mechanism; indeed, the first document to associate the rotor mechanism with Perrelet is Chapuis & Jaquet (1952). To state the obvious, the mechanism used in the watches made by Perrelet could be any one of the five described above, or even another, unknown design.

### 14.3: The Leroy Watch

This watch, examined by Chapuis & Jaquet and described in Section 7.3, page 62, will be considered in detail later, but here we need to make a few points:

- (a) The movement is not signed, or marked in any way, and the name Abram Louys Perrelet l'Ancien can only be associated with the watch through other evidence. (The same is true of the other known rotor watches.)
- (b) The only evidence to show that the movement was made in the Principality of Neuchâtel is the mainspring, which is signed by the maker AFV, Antoine Friedrich Vincent.
- (c) The movement is not dated and cannot be dated accurately.
- (d) The case is stamped with the Principality of Neuchâtel hallmark which was adopted in 1754 and remained unchanged until 1881 (Chapuis & Jaquet, 1952, page 52; 1956, page 53). That is, the case cannot be dated accurately. However, see the discussion of the case hallmarks given below.

It is necessary to conclude that:

The Leroy watch cannot be used as evidence to support the Perrelet hypothesis.

Any evidence must clearly name the person and be definitely dated to 1777 or earlier. But the Leroy watch cannot be dated and could have been made by anyone in the Principality of Neuchâtel, including Jonas Perret Jeanneret or Moÿse Gevril (Chapter 6, page 53).

Indeed, the evidence is so weak that the movement could have been made elsewhere.

If we are to rely on the documentary evidence and the Leroy watch, then the Perrelet hypothesis cannot be accepted.

### 14.4: Inventing the Missing Link

As noted in Section 1.1, Chapuis and Jaquet were faced with the problem of having a rotor watch and documents referring to Perrelet, but there was nothing to link the two together. As documents cannot be changed, the only possibility was to find some evidence that linked the Leroy watch to Perrelet.

And Chapuis & Jaquet (1956, page 56) did this in a single sentence:

The assumption that the movement of the "Leroy" watch may probably be attributed to Perrelet, and its case to A.-L. Robert, seems to us justified therefore, **especially as the fine workmanship of the movement does very much resemble Perrelet's style of execution**." (Our emphasis.)

In the original edition (Chapuis & Jaquet, 1952, page 55) the statement is:

Cela paraît une quasi certitude, d'autant plus que la bienfacture du mécanisme correspond tout à fait à la manière de travailler de ancien Perrelet.

This seems a near certainty, especially as the craftsmanship of the mechanism is entirely consistent with the manner of working of old Perrelet.

This is the *only* "evidence" presented by Chapuis and Jaquet to link the watch to Perrelet. (But it is considerably more than Sabrier (2012) who provides no evidence at all.)

But what style of execution? What manner of working?

These questions are very important, because the Leroy watch is not signed and the only evidence for attributing it to Perrelet is Perrelet's "style of execution".

But in order to discuss the "style of execution" of a watchmaker, it is necessary to have *several signed watches* and to be able to describe features of them that clearly distinguish them from watches made by other people. For example, it is believed that all self-winding watches with a slot in the weight (for key winding) were made by DuBois & Fils, and this slot clearly distinguishes these watches from those of other makers; see Figure 5-17, page 49. Thus, an unsigned watch with this feature can be confidently attributed to DuBois & Fils. In contrast, distinctive features do not guarantee the origin of a watch. The obvious examples are copies of Breguet's watches, such as the souscription watch described by Piguet (2008). So an unsigned watch that exhibits the characteristics of a Breguet movement may have been made by someone else.

However, ten pages earlier Chapuis & Jaquet (1952, page 45; 1956, page 46) make a stunning admission:

It is probable that even Perrelet, a notoriously modest man, never signed one of his watches [n'en a peut-être signé aucun].

That is, *Chapuis and Jaquet admit they had not seen even one watch signed by Perrelet*, let alone enough to form an opinion on Perrelet's style. And we can be confident that they had

#### 14: The Perrelet Hypothesis

never seen the watch now in the MIH collection (see Figures 5-11 and 5-12, page 47). Indeed, two pages earlier they mention the only watch that they knew of, that *attributed* to Perrelet in the Maurice Robert collection (see Figures 5-13 to 5-15, page 48). But they do not illustrate or describe it!

We can only conclude that Chapuis & Jaquet lied. They knew that they had seen zero watches signed by Perrelet, but they pretended that they had seen several such watches, so that they could invent the missing link and associate the Leroy watch with Perrelet.

Despite an extensive search, we have been able to find only one watch with a signature that can be attributed to Abram-Louys Perrelet; see Figures 5-11 and 5-12, page 47.

This cylinder escapement movement cannot be described as good workmanship. As shown in Figure 14-1, the center wheel cock has been roughly cut away so that it does not touch the barrel. And the pivot hole for the fourth wheel has been moved; the wheel has been replanted. We accept that, at 96 years old, Perrelet may not have been able to produce his best work, and the movement appears to be unfinished, but there is nothing to indicate a superior watchmaker and nothing to indicate Perrelet's "style of execution". It is simply an ordinary watch, like many others produced by many makers.



Figure 14-1

The second watch, in the Maurice Robert collection, is best described as mysterious.

Originally I had to draw conclusions from the very bad drawing, Figure 5-13, page 48. The movement appears to be typical of English style watches circa 1840 or later; the top plate, and especially the balance cock, suggests a late English design. Further, Perrelet has not signed the movement and the inscription could have been added at any time. Until I had the photographs, I tentatively concluded that Perrelet could not have made it. And, although we will never know, I wondered if Chapuis & Jaquet (1952; 1956) did not include a photograph and information about this watch because they were aware that the inscription is likely to be a fake.

#### 14.4: Inventing the Missing Link

The photographs of the watch, Figures 5-14 and 5-15, page 48, show that it is wound through the dial, and this suggests a continental origin, contradicting the appearance of the top plate. But a Litherland rack lever? That escapement had a very short life in England, being overtaken by the Massey lever from about 1815 on. And so we must ask, why would Perrelet make a rack lever movement as late as 1823, and not use a conventional lever escapement? It seems very unlikely.

I also obtained a low resolution photograph of the inscriptions on the case, Figure 14-2, that provides two useful pieces of information:

(a) The inscription *T13* is probably a control mark specifying that the case is 13 lötigs, about 81.25% silver. Bachelin (1888, page 184) states that the December 13 1775 laws required goldsmiths to use "silver of thirteen loetigs, that is nine deniers eighteen grains, under penalty of the crime of forgery." The Neuchâtel chevrons are not punched into the case, but the specification of quality may have been regarded as sufficient.



Figure 14-2

(b) The initials are probably the case signature *DLI* with the *D* and *L* joined. The alternative, *D.I*, is unlikely, because none of the signatures listed in Appendix 2, page 231, include stops within them.

*DLI* may be the signature of David Louys Jacot or Daniel Jeanneret (see Appendix 2.4, page 244). But if the case was made by *DLI* then, based on the serial numbers given in the DuBois inventories, the number 8235 probably dates from about 1816; according to the serial numbers, *DLI* made about 13,000 cases in 13 years, indicating that he must have employed several people. Also, I do not know if there is a serial number or inscriptions on the plate under the dial. So, although it is likely, it is not possible to know if the movement was made for Philipe DuBois.

These deductions make sense. They indicate that the movement was made in Neuchâtel (probably Le Locle) for the English market, and the earlier date of 1816 (which invalidates the inscription) makes the use of a rack lever escapement more likely.

However, such speculation is irrelevant. What matters is that this movement is ordinary. It does not exhibit any *distinguishing features* that would enable other, unsigned watches to be attributed to the same maker. In particular, the Leroy watch has no characteristics in common with either of the two watches attributed to Perrelet.

Finally, attributing signed, let alone unsigned, watches to Abram Louys Perrelet is very dangerous. As we have noted in Section 5.2, page 37, there were at least two makers to whom unsigned watches could be attributed, Abram Louys Perrelet l'Ancien and Abram Louys Perrelet le Gros.

Although not directly relevant, we wonder what Chapuis and Jaquet would have written if the watch found by Leroy had been the one signed *Berthoud a Paris*, Figure 7-45, page 84. Would they have attributed the design to Ferdinand Berthoud?

### 14.5: The Leroy Watch Movement

Central to the argument presented by Chapuis & Jaquet is their conclusion that the Leroy watch movement was made in Neuchâtel.

However, the only evidence for the origin of the Leroy watch movement (as opposed to its case) is the signature on the mainspring, AFV, for Antoine Friedrich Vincent. Because Vincent lived and worked in the Principality of Neuchâtel (at Brenets in 1786-89) it is assumed the movement was made in the Principality of Neuchâtel. However, Flores (2009, page 41) illustrates a watch signed *Le Noir à Paris* that has a mainspring with the same signature. Either Vincent (perhaps through DuBois) sold springs to French makers, or the LeNoir movement was made in the Principality of Neuchâtel. Either way, this watch casts some doubt on the origin of the Leroy watch.

In both instances the mainspring signature consists of the initials AFV without a date. DuBois (1758-1824) used Vincent to make mainsprings and there are 11 entries in the books, dating from 1759 to 1789. Therefore the mainspring cannot be used to date the Leroy watch movement.

As noted in Section 7.7, page 84, three of the five known rotor watches have the serial numbers 3246, 3483 and 3616. As these strongly suggest établissage, the obvious question to ask is:

#### Were these movements made for or by Philipe DuBois?

Appendix 3, page 253, analyses the serial numbers used by DuBois. If these watches were made for Philipe DuBois then we know, from Table A3-1 in Appendix 3, that they must have been produced between 1772 and 1774 *or* in 1802 *or* in 1815. The latter dates are too late and only the early dates need be considered.

However, by good luck one of these numbers (3483 on the unsigned movement in the Goud'Zilver Klokkenmuseum) appears in the 1773 inventory, Figure 14-3 (DuBois 1758-1824, *Inventory Book 1*, page 180).

80	Montres -	T
21.0	11.3168 1 Monte Daryent ang ~ 4	8
		8
		2
	3489 1 Jour Dulle for 3.	4
1	3483 1 Joen Dela 1 3	3
and P		t.

Figure 14-3

It is clear that this watch, *montre d'argent anglois* is an ordinary silver watch made for the English market and cannot be a self-winding watch.

And so it is very unlikely that these rotor watches were made by or for DuBois.

I say *very unlikely* because only a fragment of the original account books and documents remain. And so it might be the case that DuBois recorded special orders in a separate

#### 14.5: The Leroy Watch Movement

account book and special order watches may have been given serial numbers unrelated to the sequence of serial numbers normally used by DuBois. This is possible because it is very unlikely that DuBois would make very expensive watches without at least some being pre-ordered. However, the argument is weak and it is much more likely that DuBois was not the maker.

Probably to support their missing link, Chapuis and Jaquet make two important statements regarding Perrelet and, indirectly, the Leroy watch.

First, commenting on Perrelet's career, they state:

Dans les archives de la Maison d'horlogerie Ph. DuBois, au Locle, nous trouvons de nombreuses mentions de livraisons de mouvements de montres par A.-L. Perrelet à partir de 1761: des finissages, des cadratures, des montres à répétition (1774). (Chapuis & Jaquet, 1952, page 43)

In the archives of the watchmaking house of Ph. DuBois, in Le Locle, we find many references to deliveries of watch movements by A.-L. Perrelet from 1761: finishing, dial-work [repeater work], repeater watches (1774).

The English translation contains a significant error (highlighted), where *finissage* is misinterpreted, and it omits the mention of dial-work:

Files in the archives of the Philipe DuBois watch factory, dating from 1761 onwards, contain several references to consignments of watch movements by A.-L. Perrelet: train wheel bridges, repeaters, etc. (Chapuis & Jaquet, 1956, page 45)

The obvious error in this is that the dial-work and repeaters were made by A. L. Perrelet the repeater work maker and not by A. L. Perrelet l'Ancien (see Section 12.4, page 137). With regard to watch making, the only concrete information in the books of DuBois (1758-1824) is that given in Section 12.4, page 137:

- (a) 1761-1763: Finished 10 movements.
- (b) 1767: 1 movement.
- (c) 1773: 6 movements.
- (d) 1774: 2 movements.

This is an insignificant amount of work on ordinary watches. However, as we have noted in Section 5.5, page 51, Perrelet probably only made about 800 movements in his entire life, and so we would expect the transactions with DuBois to be small.

Second, Chapuis & Jaquet (1956, page 62) state:

Perrelet, however, **as he says himself**, tried out several systems and must have finally come to the conclusion that the pedometer weight [rotor] did not secure sufficient winding for the pocket watch. It was for this reason that, **tireless researcher as he was**, he finally adopted the banked weight [side-weight] which Breguet and his emulator Recordon later adopted to the exclusion of all other systems. (Our emphasis.)

This statement is reinforced by Huguenin (Chapuis & Jaquet, 1952, pages 58-60; 1956, pages 60-61), who also believes Perrelet designed two mechanisms.

#### 14: The Perrelet Hypothesis

But we have no choice but to make another serious accusation:

This is obviously a fabrication because no documents written by Abram Louys Perrelet l'Ancien exist.

There is no evidence at all that Perrelet tested several systems, and if Chapuis & Jaquet are referring to Saussure's diary then they have deliberately misinterpreted it. There is no evidence that he was a tireless researcher. And there is no evidence that Perrelet designed both rotor and side-weight mechanisms. After all, Chapuis & Jaquet quote Mr Pierre Huguenin, who stated that:

This [rotor] self-winding system works well (Chapuis & Jaquet, 1952, page 50; 1956, page 51).

That statement and the analysis in Section 7.6, page 82, contradict the above statement and make it very unlikely that Perrelet would have discarded the rotor design.

Thus the statement is a figment of the imagination of the authors.

We must note that the above remark is not the result of poor translation, the original book stating:

Mais Perrelet qui essaya, **il le dit**, plusieurs systèmes, constata sans doute que celui qu'on appelle aujourd'hui "rotor" n'assurait pas alors, dans le gousset, un remontage suffisant. C'est pourquoi, **chercheur infatigable comme il l'était**, il en vint au système oscillant limité que Breguet et son émule Recordon, comme nous allons le voir, adoptèrent exclusivement. (Chapuis & Jaquet, 1952, page 61)

### 14.6: The Leroy Watch Case

With regard to the Leroy watch case, Chapuis and Jaquet make two claims. First:

[It] ... must have been made to measure for the movement ... Everything fits so perfectly to the very last detail that the most exacting expert must concede that both movement and case were made under the supervision of one man, by one master. (Chapuis & Jaquet, 1952, page 51; 1956, page 52)

That is, the existing case is the original case. Note that on one point, this statement must be wrong. Watch making and case making were entirely separate crafts. The supervisor, if he could be called that, would have been the établisseur who got the watch made for him, and he would not have been directly involved in making either component.

And second:

In the DuBois archives appeared the name Abraham-Louis Robert, mentioned during the years 1760-1794 as "master casemaker resident at Eplatures, near Locle"... The assumption that the movement of the "Leroy" watch may probably be attributed to Perrelet, and its case to A.-L. Robert, seems to us justified. (Chapuis & Jaquet, 1952, pages 54-55; 1956, pages 55-56)

This attribution comes from the initials of the case maker, Figure 14-4, which Chapuis and Jaquet decided were the initials of Abram Louys Robert.

#### 14.6: The Leroy Watch Case

In addition, they note:

[Robert] apparently supplied the firm of DuBois with a number of fairly luxurious cases, and during the years 1792-1794 many of gold (no less than 178 in the year 1793). (Chapuis & Jaquet, 1952, page 54; 1956, page 55)

It seems that they consider Abram Louys Robert to be an important case maker.

In order to assess these statements, we must examine the evidence relating to case makers and Abram Louys Robert in particular.

The inventories 1759 to 1798 and the account books to 1794 (DuBois, 1758-1824) include 211 references to people with the family name *Robert* and 15 people with related names, such as *Calame Robert*. Table 14-1 includes the most relevant entries, in order of date, either with no given names or with all or part of the given names *Abram Louys*.

Given Names	Date	Occupation	Location
Abram Louys	1760	Watch maker*	
	1761	Watch maker	Eplatures
Abram	1761	Finishing	haut du village
A	1765	Repeater maker?	
Abram	1765, 1767, 1769	Repeater maker	
Abram	1767, 1769, 1771, 1773, 1778, 1780		
Abram Louys	1767, 1769, 1771, 1773, 1774, 1776	File maker	Verger
	1769, 1774, 1777, 1780, 1782, 1794		
Ab	1771		
Abram Ls	1771		
Abr Ls	1776		
Abram Louys	1776		Verger
Ab Ls	1791	Case maker	
Abram Louys	1791, 1793, 1794	Case maker	Eplatures
Charles Fredrich	1774-1791 (10 entries)	Watchmaker	Eplatures
Jonas Simon	1761	Supplied cocks	Eplatures

I also append two other people with the same family name who lived in Eplatures.

\* 1760 entry: The occupation is not specified, but the transaction is for the supply of *3 montres en argent uni*.



Figure 14-4

#### 14: The Perrelet Hypothesis

It is clear from the table that the statement made by Chapuis & Jaquet, that Abram Louys Robert was

... mentioned during the years 1760-1794 as "master casemaker resident at Eplatures, near Locle"

is wrong. He was never listed as a *master* case maker and, more importantly, there is no specific mention of him before 1791.

We do not know if these errors are the result of very careless research or are another deliberate manipulation of the evidence.

What we might be able to deduce is that Abram Louys Robert the case maker could have been the son of Abram Louys Robert the watch maker. The 30-year difference between their earliest entries makes this possible.

Ignoring an inventory entry for 1791 (which provides no useful information) the remaining four entries for Abram Louys Robert are all in DuBois (1758-1824, Book 5, *Grand Livre A No 1*, pages 253, 271, 274 and 349). In date order these purchases are:

- (a) 1791: 59 gold cases.
- (b) 1792: 85 gold cases.
- (c) 1793: 174 gold cases.
- (d) 1794: 253 gold cases.

These 571 cases were valued at  $\pounds 37,922-14-4$  and the average price for each case was  $\pounds 64-8-4$ . There are variations in value from about  $\pounds 48$  to about  $\pounds 81$ . Gold cases listed in the 1791 inventory (DuBois, 1758-1824, *Inventory Book 2*, pages 135-171) vary in value between about  $\pounds 50$  and  $\pounds 75$ , the latter being cases specifically for repeaters. Obviously, the value of a case depends mainly on the amount of gold in it.

So it is apparent that Abram Louys Robert made ordinary gold cases and the *number of fairly luxurious cases* is probably very small; although we have not checked every entry, a quick inspection showed only three cases that might be luxurious, with values of  $\pounds$ 81 and  $\pounds$ 83.

Finally, it is not possible to suggest that Abram Louys Robert was an important case maker without seeing his work in context. For this purpose, Table A2-2 in Appendix 2, page 237, gives a complete list of case purchases by DuBois from 1758 to 1794. It is apparent that making 571 cases over four years is not exceptional. For example, Jeremie Parisse made 564 in 4 years; David François Baillod made 1,031 in 7 years; Daniel Fredrich Matthil made about 1,300 in just 3 years.

And so the implication that Abram Louys Robert might have been special is nonsense.

The attribution of the case to Abram Louys Robert has been cast into doubt by the existence of cases with different initials, for example Figure 14-5.

So:

Which set of initials belongs to Abram Louys Robert? And who is the other maker?



Figure 14-5

In Appendix 2, page 231, I have examined the case signatures given in DuBois (1758-1824). From this, it is very likely that the initials in Figure 14-5 with the joined A and L are the case signature of Abram Louys Robert, because he worked for DuBois and this signature is the only possible one listed by DuBois.

I have found only two possible makers for the other signature, Figure 14-4. Bourdin (2012) lists:

Leroy, Abram, Maitre monteur de boîtes en 1776.

Leroy Frères, Monteurs de boîtes au XVIIIe siècle.

The latter is very unlikely because Bourdin adds that the brothers were probably Jean Henry Leroy, Jean Jaques Leroy, and Pierre Adam Leroy.

However, the name *Leroy* was often written *Le Roy*. For example, Philipe DuBois used the Leroy Frères (who were at Crêt Vaillant in Le Locle) and usually wrote the name as *Le Roy*, but on one occasion he wrote *Leroy*.

And so the initials ALR shown in Figure 14-4 probably refer to Abram Le Roy.

We can take this argument further. Because it is likely that these movements were made for an établisseur, we can conclude that the établisseur employed both the movement

maker and the case maker. But, as Philipe DuBois did not make the movements, it is very unlikely that one of his case makers made the case. We admit this is a weak argument, but it does suggest that the case maker is more likely to be Abram Le Roy, because DuBois employed Abram Louys Robert and the volume of cases suggests he was probably working full time.

One final point needs to be made regarding the case initials in Figure 14-4.

As shown in Figure 14-6, it appears that the L has been modified from a D. First, an area to the right appears to have been scrubbed out. Second, the bottom of the L appears to be an over-punch. If so, the original signature was ADR. However, no case maker with these initials is listed in Bourdin (2012) and we do not know if this possible over-punching is significant.

As well as the initials of the case maker, the case has the Neuchâtel hallmark (chevrons) shown in Figure 14-7. Although badly punched, it appears that a border surrounds the chevrons.



Figure 14-6



Figure 14-7

#### 14: The Perrelet Hypothesis

Clerc (1993, page 31) provides the following information on the chevrons:

The regulation of 30 August actually came into force on 27 November 1820, it was realized after its publication that the new control system should correspond to a distinct legal guarantee. The punch with the simple chevrons was therefore replaced by a new punch with the chevrons surrounded by a border, used exclusively by the assay offices.



Figure 14-8

After 1820

Figure 14-8 (Clerc, 1993, page 59) shows these two styles.

Two examples illustrate the pre 1820 hallmark. Figure 14-5 above shows the case hallmarks for a DuBois & Fils repeater (Flores 2009, page 43). And Figure 14-9 shows the case hallmarks for a DuBois & Fils watch with calendar (Flores 2009, page 46).



After 1740?

Figure 14-9

In addition to case signatures (see Appendix 2), the DuBois inventories often include case serial numbers. If the attribution of the case signature to Abram Louys Robert is correct, then it is likely that these cases were made in 1802 and 1800 respectively.

It is apparent from Figure 14-7 that when it was hit, the punch was held at an angle to the case and not vertical. It could be suggested that the marks, which appear to be a border, were made by the body of the punch touching the case. We think this is unlikely.

In addition to the problem of the hallmark, the interior of the Leroy case was decorated with circular brushing, Figure 14-10.

We, and others, have not seen such decoration on early watch cases and we believe that it was not used in the 1770s. Either the case has a later date or the decoration was added; the latter is unlikely. Unfortunately this decoration no longer exists because the Patek Philippe Museum removed it and polished the case. We do not know if this was done to remove evidence that contradicted the desired 1770s dating.



Figure 14-10

The problems posed by the case are only important if we agree with Chapuis & Jaquet (1952, page 51; 1956, page 52) that the case is original and not a replacement made some 40 years after the movement was made. However, their argument is not credible.

The re-casing of movements in cases that do not fit perfectly (and are often of the wrong date) is a modern phenomenon. It has come about because interesting movements have often been found where the cases have been removed and scrapped for their gold value. Then substitute cases are found to preserve the movement.

However, this was not done two centuries ago. Instead, if a new case was required, it would be made to *fit perfectly* by a skilled case maker. And it would not be possible to determine if such a case was a replacement except by dating the case and the movement, and so discovering a discrepancy.

It is not credible to suggest that rotor watches were made over a period of more than 40 years and it is very likely that all such watches were made in a short period around 1778. Therefore it seems likely that the case is a replacement and not original. If so, my attribution of the case signature to Abram Leroy is probably wrong.

### 14.7: Conclusions

Before summarising my conclusions, one important point needs to be made.

Let us assume Chapuis and Jaquet did not lie. That is, they had examined several watches (about which we know nothing) made by Abram Louys Perrelet l'ancien, and found specific features (about which we know nothing) that linked these watches to that maker. And then they found that the Leroy watch exhibited exactly the same features, showing, without any doubt, that Perrelet had made the Leroy watch movement.

But we know nothing else.

We do *not* know who designed the mechanism. In particular, there is nothing in the evidence that prevents the designer from being Hubert Sarton, because he could have asked Perrelet, directly or indirectly, to make rotor watches for him.

And we do *not* know when the watch was made. Certainly it must have been made before 1826, when Perrelet died, and it was probably made in the 1770s. But we cannot specify the date.

That is, the missing link achieves nothing, because it does not help us determine the designer.


The only possible conclusion is that there is no evidence at all which supports the Perrelet hypothesis:

- (a) None of the documents specify the type of self-winding mechanism.
- (b) The Leroy watch movement cannot be attributed to Perrelet and, even if it could be, it does not indicate the designer.
- (c) The Leroy watch case is probably a replacement.

But also, there is no evidence at all which contradicts the Perrelet hypothesis. That is:

Without considering other, circumstantial evidence, it is impossible to decide if the Perrelet hypothesis is correct or not.

I will return to this point in Chapter 19, page 191.



## **15: The Sarton Hypothesis**

### **15.1: The Hypothesis**

The Sarton hypothesis is also very simple:

Hubert Sarton designed the rotor mechanism.

The most interesting aspect of the Sarton hypothesis is that it did not appear until 1993 (Flores, 1993), forty-one years after Chapuis & Jaquet (1952). It was only after Joseph's work became known that the Sarton hypothesis emerged.

Again, this hypothesis has two specific requirements. First, it concerns one *particular person Hubert Sarton*. And second, it concerns the *particular mechanism* described in Section 7.3, page 62, and so it must be compatible with the five known rotor watches.

### 15.2: Evidence

The Sarton hypothesis rests on two pieces of evidence:

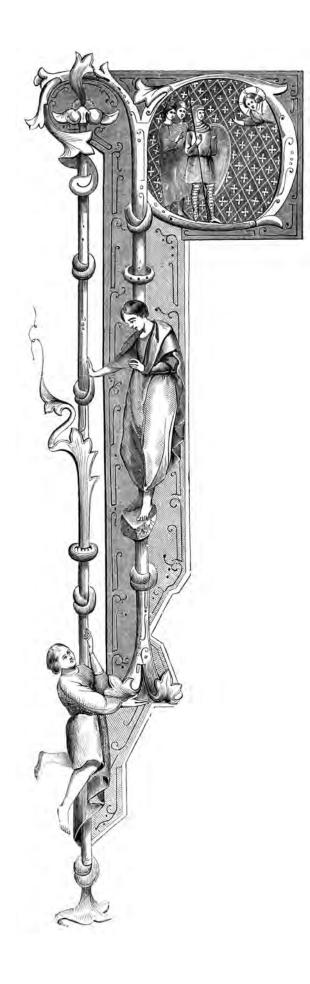
- (a) The 1778 report of the Paris Académie Royale des Sciences (Section 7.2, page 57) which describes a watch presented to the Academy by Mr Sarton, watchmaker of Liège.
- (b) A 1778 diagram of the mechanism (Figure 7-7, page 61), which was not discovered until 2009. This is inscribed *Montre de M. Sarton. 23 X 1778* (23 December), the same date as the report.

As we have shown, both unambiguously describe the rotor mechanism.

However, it is necessary to note here that this document does not explicitly state that Sarton was the designer of the watch. But the act of submitting a watch to the Academy implies Sarton created it.

As we know, none of the known rotor watches are signed by Sarton. But, because Sarton was primarily a clock maker and engineer, he may have had these watches made in Neuchâtel. Although Sarton was a customer of DuBois from October 1777 (Figure 12-17, page 140), we have shown that the rotor watches were probably not made by or for DuBois (Section 14.5, page 160), and the maker is unknown.

Finally, we have shown that there is no evidence at all which indicates that Abram Louys Perrelet designed the rotor mechanism. It is necessary to give preference to the hypothesis which is best supported by evidence, and so we must conclude that Sarton designed the rotor mechanism.



## 16: Responses To The Sarton Hypothesis

### **16.1: Introduction**

It seems the Sarton hypothesis infuriated the horological world, and the debate has been likened to a war, with the massed armies of Swiss and English horologists on one side fighting a lone Frenchman, Joseph Flores, on the other.

Like all wars, this disagreement is largely irrational, and very few (if any) of the participants have done more than blindly follow their leaders, Chapuis and Jaquet. Good examples are the Montres Perrelet 2004 article discussed in Chapter 13, page 153, and the statement by Sabrier (2012, page 50):

Perrelet solved this problem by using the complex differential wheel train described in detail to the Paris Académie des sciences by Hubert Sarton in 1778.

These writers and others have failed to analyse the available evidence, and they present assertions as though they were facts.

One important point is that:

The debate concerns only the invention of the rotor mechanism.

One consequence of this war is that the invention of the other four types of self-winding watches has been almost completely ignored. Certainly Chapuis & Jaquet and Sabrier provide photographs and diagrams of the center-weight, side-weight, barrel remontoir, and side-weight with fusee mechanisms, but, other than an excessive coverage of Breguet's later work, they make no attempt to explain the role of these mechanisms in the history of self-winding watches.

Because of this lack of balance, it is necessary to examine the rotor watch debate in detail before looking at other aspects of the early history of these watches, even though this requires me to present information out of chronological order.

In addition to the many superficial and unjustified statements of support for Perrelet, some people have presented alternative hypotheses to show that the Sarton hypothesis is incorrect, and we will examine these below. All these hypotheses have one point in common:

All alternative hypotheses assume Perrelet designed the rotor mechanism.

### **16.2: The Sarton Lied Hypothesis**

Put simply, this hypothesis states:

Hubert Sarton lied. He did not design the rotor mechanism, Perrelet designed it.

#### 16: Responses To The Sarton Hypothesis

However, this is too simplistic because the hypothesis only concerns Perrelet and Sarton, and no other persons or watch designs.

I examined this hypothesis in Chapter 13, page 152, where I concluded that it should be rewritten as:

Before July 1778, Hubert Sarton bought several self-winding watches made and designed by Abram-Louys Perrelet. In December he submitted one of these watches to the Paris Académie Royale des Sciences. It was a self-winding watch with rotor, fusee and chain, and verge escapement.

The first point is that it is impossible to prove, *absolutely*, that Sarton lied using the evidence available to us. And, of course, it is impossible to prove, *absolutely*, that Sarton did not lie! The best we can do is ask:

Is there any evidence which allows us to assess Sarton's character and integrity, or lack of it?

There are four arguments in favour of Sarton.

First, it is clear from his biography (Chapter 7, page 55) that Sarton was a well-respected, gifted clock maker and engineer, and there can be little doubt that his appointment as court mechanic to the Prince of Lorraine in 1772 was merited and not simply a meaningless honour. The two pamphlets by Sarton (1789; 2012) and Hognoul (1822; 2012) support this view. In these circumstances, it is unlikely that he would have risked his reputation by dishonesty.

Second, his training included watchmaking, and it is possible that some of the movements signed *Sarton* were made by him. That this training was not superficial is made clear by Hognoul (1822, page 30; 2012, page 15). In addition to noting his design of the rotor mechanism, this summary of Sarton's achievements includes "a new observation watch, invented by Mr Sarton", and the following:

In 1789, I made my chronometrographic watches for observations.

I will restrict myself here to say, in honour of this discovery, that they were required in our provinces and by foreigners to the point that, not being able to make enough by myself for the quantity of orders, I was obliged to employ foreigners to manufacture some for me; witnesses the following declaration transcribed literally:

We undersigned, declare that it is to Mr Hubert Sarton, of Liège, that we owe the discovery of chronometrographic watches, etc. and that it is according to the plan that he agreed to provide us, that we have made them. In Le Locle on February 8, 1789. Signed Philippe DUBOIS [SIC] et Fils.

Given this ability, it makes no sense to suggest that Sarton would lie about the rotor mechanism.

Unfortunately, the DuBois books are not helpful and the relevant entries (see Figure 12-18, page 141) refer to *marchandises* without specifying what the items were. And I do not know of any extant chronometrographic watches and cannot check for serial numbers. The only interesting fact is that February 8 corresponds to an order worth £218 and it is likely that the testimonial was sent with this consignment. But, unless there were special-order account books, we can probably assume that some of the 18 consignments in 1788 and 1789, totalling more than £31,990, included chronometrographic watches.

### 16.2: The Sarton Lied Hypothesis

Third, Sarton had nothing to gain from the 1778 report. This report was *not* a public document and it was *not* a patent. It was transcribed into the minutes of the Paris Académie Royale des Sciences and was *never* published. Indeed, the report remained unknown and unread for about 178 years and the accompanying diagram for 231 years! It served no useful purpose other than, perhaps, to be a claim for priority of invention. But even that was pointless as almost no one would have known about the claim. Certainly Sarton publicised the report, Sarton (1789, page 18; 2012, page 5) and Hognoul (1822, pages 12-13; 2012, page 7), but these "advertising" pamphlets probably had very few readers. And they do not describe the self-winding mechanism, so the readers would not know that it was a rotor mechanism.

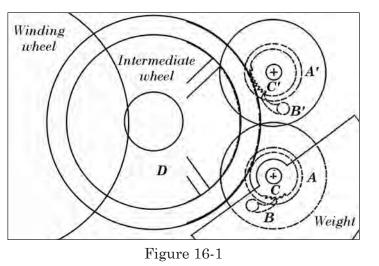
Unlike a patent, which is a public document, Sarton could not gain financially from the report by controlling manufacture. And, as only a few rotor watches were made, no useful income would have been possible.

Finally, we believe that if a person lies about something important, that person probably lies about other important things. So, are we to conclude that, despite the testimonial from DuBois, Sarton also lied about the observation and chronometrographic watches? It seems very unlikely.

There is one piece of evidence that suggests Sarton may have lied. As we have noted, the diagram accompanying the 1778 report (Figure 7-7, page 61) contains an error, because one click faces in the wrong direction. Figure 16-1 illustrates this.

When the weight rotates clockwise, click B, attached to the wheel A, slides over the ratchet C. At the same time, wheel A rotates wheel A'anti-clockwise, and its click B' also slides over the ratchet C'. So the intermediate wheel is not turned. (Of course it is free to turn, but in the wrong direction, unwinding the chain from the fusee.)

When the weight rotates anticlockwise, the click  $\boldsymbol{B}$  will rotate the ratchet  $\boldsymbol{C}$  anti-clockwise and



try turn the intermediate wheel *clockwise*. At the same time, wheel A rotates wheel A' clockwise, and its click B' will rotate the ratchet C' clockwise and try to turn the intermediate wheel *anti-clockwise*. This is, of course, impossible, and the weight cannot move.

Two points must be made:

- (a) We do not know who made the drawing and annotated it.
- (b) Diagrams with errors in unidirectional components are quite common. One example is Thiout's drunken fusee (see Section 7.4, page 76), and other examples will be found in Watkins (2011). Another drawing which appears to be incorrect is Figure 6/10 in Flores (2009, page 74), where everything rotates in the wrong

### 16: Responses To The Sarton Hypothesis

direction. However this figure is correct when we realise that it is a view from *underneath*, the dial side of the watch.

Although we admit that the error in this diagram creates some doubt, we do not think it is sufficient to accuse Sarton of dishonesty.

# 16.3: The Ordinary Watch Hypothesis

Attacking Sarton has proved to be unproductive. And so some people have tried to defend Perrelet by looking for evidence to support the Perrelet hypothesis. One argument that has been developed was promoted by the readers of the English translation of Chapuis & Jaquet (1956).

In that book, Saussure's description of his visit to Perrelet is translated as:

The device is fitted to an ordinary mechanism and the watch is sold at a price of fifteen to twenty louis." (Chapuis & Jaquet, 1956, page 41)

And:

The mechanism operates in conjunction with an ordinary movement. (Chapuis & Jaquet, 1956, page 60)

The ordinary movement of that time was one which had a fusee and verge escapement. Therefore, Perrelet's watch had a verge/fusee movement to which he added a self-winding mechanism. The only mechanism used with verge/fusee movements is the rotor mechanism, and so Perrelet must have invented the rotor mechanism.

Actually this argument can be changed to state that Perrelet invented the side-weight and fusee mechanism described in Recordon's patent, pages 90-94, which is also fitted to an ordinary movement. However, I am willing to ignore this possibility because the rotor mechanism is much more likely.

The only problem with this hypothesis is that it *cannot* be correct, because the quotations from the English edition of Chapuis & Jaquet are wrong. The diary (Figure 5-1, page 33) actually reads:

Le travail est double de celui d'un mécanisme ordinaire et il le vend 15 à 20 louis.

The work is double that of an ordinary mechanism and it sells for 15 to 20 louis.

There is no doubt at all. Saussure does not specify the type of movement to which the selfwinding mechanism was attached, and it could have been of any design. And so the whole argument in favour of Perrelet fails, because he could have invented anything, and it need not have been based on a verge-fusee movement. As with the Perrelet hypothesis, we have a proposal that is not supported by evidence and which cannot be assessed. It might be right, it might be wrong, but it is impossible to decide. And again we must give preference to the Sarton hypothesis because it is supported by evidence.

How did this dramatic change in meaning come about? Chapuis & Jaquet (1952, page 39) give an almost correct transcript of the diary in French:

Le travail est doublé de celui d'un mécanisme ordinaire et la vend 15 à 20 louis.

So somewhere between 1952 and 1956 this text was mistranslated.

If we compare the original French pages 39 and 58-61 with the English pages 41 and 59-61 we can find five discrepancies:

- (a) The French transcribes the diary entry incorrectly as Le travail est doublé de celui d'un mécanisme ordinaire when it actually reads Le travail est double ... (also see (e) below). The English reads The device it fitted to an ordinary mechanism ...
- (b) A statement that Saussure's diary is an authentic and dated document is changed to state that it provides a definite date (for the watch).
- (c) The work is double that of an ordinary mechanism is changed, as noted above, to The mechanism operates in conjunction with an ordinary movement.
- (d) The sentence:

[An] ordinary watch means unequivocally that there was at the watchmaker what we would call today "a calibre" preceding the innovation consisting of the watch examined by the scientist.

is changed to:

An "ordinary watch" can mean only one thing: a watch which requires to be wound by a key in the conventional manner.

(e) The French text has the strange sentence:

Work "is doubled" means, one dares to conjecture, that the movement of the mass wound the spring while both going and returning, while the original model would have used the swinging of the counterweight in only one direction.

The original, given above, uses the word *double* and not *doublé*, which changes the meaning completely, and the conjecture is pure fantasy. But the English is completely different:

We have noted that the weight winds the watch as it moves in either direction and not in one direction only as do some of the modern self-winding watches.

This is a cautionary tale:

*Historians must always use original documents and they must never rely solely on transcripts and translations.* 

## **16.4: The Maintaining Power Hypothesis**

This hypothesis can be seen as a compromise between the Perrelet and Sarton hypotheses:

At some time before 1777, Abram Louys Perrelet l'Ancien designed the rotor mechanism, but it did not have maintaining power. Later, Hubert Sarton modified the design to include maintaining power.

Although Jean-Claude Sabrier originally stated that Sarton had copied everything (see Section 13.4, page 152, and Section 16.2), I believe he later changed his mind and he now supports this hypothesis:

### 16: Responses To The Sarton Hypothesis

I will not change position on Hubert Sarton, who undoubtedly brought to the Academy a watch built on the model of Perrelet, but he only claimed the device for keeping the spring under tension during winding [the planetary gears], which was lacking in the Perrelet watch, which for this reason could not function properly.

In addition, the hypothesis has been extended by adding:

But Sarton lied because he did not admit that he copied the idea of planetary gears.

The origin of this hypothesis is the 1778 report, which includes the following:

This watch is not absolutely new. The late Prince de Conti whom one knows was interested in watchmaking, had one of this kind, so we have been assured. But Mr Sarton claims that all those which were made before his, did not have the property of running while being wound up, which much decreased their merit.

We are assuming Perrelet designed the rotor mechanism. In which case, the watch submitted by Sarton must have been made by Perrelet or a copy of a watch made by Perrelet. But this watch did not have maintaining power, which Sarton added. That is, when Sarton submitted the watch to the Paris Royal Academy, he only claimed the maintaining power, which he had copied.

There are two reasons for rejecting this hypothesis.

The first reason is that a self-winding watch without maintaining power cannot keep correct time, a problem that the writers of the 1778 report were aware of:

It is necessary not only that it is wound up by the effect of the weight of which we will speak, but that while winding the watch still continues to go, without which there would be too many delays in its running. (See Figure 7-4, page 58)

As we have noted in Section 7.3, page 63, during winding, when the fusee is turning in the opposite direction to that when the watch is running, no power is delivered to the first wheel of the train (mounted under the fusee) and the watch will stop. Winding with a key takes only a few seconds, during which time power is transmitted to the train intermittently. This will cause a small error of a few seconds that, in a verge watch, is not important.

However, even assuming there were periods when the wearer and the watch were at rest, the rotor mechanism must be active for a substantial part of the time when it is carried, probably several hours; see Section 7.6, page 82. But, as we know, a rotor mechanism is bidirectional and winds the watch with the weight moving either way. Consequently, for several hours no power would be delivered to the watch train and the watch would loose as many hours compared to the correct time.

In comparison, assume the watch is fully wound and the rotor mechanism is locked. Then the watch will run. But after a few minutes, the locking mechanism will disengage, winding will start again and the watch will loose time. If this keeps repeating all day, the watch will loose a considerable amount of time. That is, the watch is useless.

The second reason for rejecting this hypothesis is even more damning.

If the hypothesis is true, then Perrelet designed a rotor mechanism with a different fusee that did not contain planetary gears, the part that provides maintaining power. However, there must be a link between the fusee cone and arbor in order to wind the watch, and

### 16.5: The Shaking Watch Hypothesis

if we remove the planetary gears this can only be done by rigidly attaching the cone to the arbor. I have already considered this situation in Section 7.5, page 81, and I have shown that, with such a fusee, the watch cannot run because the fusee cone cannot turn in both directions; the watch can be wound, but the fusee cannot drive the train. The rotor mechanism will wind the watch until the rotor is locked, at which point the entire mechanism of the watch will be jammed.

It has been suggested that this problem can be overcome if the intermediate wheel pinion is loose and driven by a click mounted on the intermediate wheel; the same as the two drivers; see Figure 16-2.

However, this ignores an important point. When the watch is wound the intermediate wheel pinion is *driven* by the intermediate wheel and rotates clockwise. But when the watch runs the pinion is the *driver*, and its anti-clockwise motion will force the intermediate wheel to turn with it; which is impossible.

That is:

The rotor mechanism cannot work unless it is complete, and so Perrelet or Sarton must have designed the entire mechanism including the planetary gears.

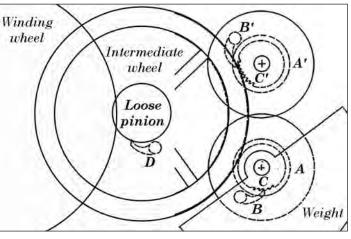


Figure 16-2

One consequence is that Sabrier changed his mind from a possible, if unlikely, hypothesis (Sarton lied) to an impossible hypothesis.

# 16.5: The Shaking Watch Hypothesis

The failure of the maintaining power hypothesis means that the words "those which were made before his, did not have the property of running while being wound up" remained unexplained, and another hypothesis was proposed to resolve this problem:

At some time before 1777, Abram Louys Perrelet l'Ancien designed the rotor mechanism, but with an ordinary fusee and no maintaining power.

Normally, when the watch was running, the self-winding mechanism was decoupled from the fusee, so that it did not prevent power reaching the watch train. To wind the watch, a button was pressed or a lever moved to engage the selfwinding mechanism and the watch was shaken. When it had been shaken enough and wound sufficiently, the button was released or the lever was returned to its original position, and the watch would run.

Later, Hubert Sarton modified the design to include maintaining power by changing the fusee to have planetary gears, but he lied because he did not admit that he copied the idea.

### 16: Responses To The Sarton Hypothesis

The obvious fault with this hypothesis is that the mechanism is not a self-winding mechanism, it is a *keyless mechanism*.

As we have stated in Section 1.3, page 6, a keyless mechanism requires the owner of the watch to make a decision to wind it and then to perform a specific task; that is, the winding is *not* automatic. This is exactly what the shaking watch hypothesis requires.

In addition, this design is very inefficient as a keyless mechanism. A watch can be wound with a key in a few seconds, about 14 seconds to turn a fusee 7 times. But we have seen that to wind a rotor watch by shaking requires 175 seconds, about 3 minutes (see Section 7.6, page 82). If the watch is wound every day, then only 2 turns of the fusee are required. That will take about 4 seconds using a key or 50 seconds of shaking.

Given a choice between an efficient key-wound watch and an inefficient, very expensive watch with a rotor mechanism, we have no doubt the former would be preferred. No one would buy rotor watches, and so no one would have made them.

As we have seen, hypotheses need to be mechanically correct. In this case, because there are no known watches using the shaking watch design, we must see if the rotor mechanism can be modified appropriately.

Decoupling requires disengaging one or more wheels, and in the rotor mechanism there are three possibilities: the winding wheel on the fusee; the two driving wheels, with their ratchets and clicks; and the intermediate wheel. The only practical way to move the wheels is to support them on or under a bar that pivots.

Figure 16-3 shows the actual positions of the barrel b, winding wheel w (under the plate), intermediate wheel and pinion i, and the two driving pinions d and d' with their clicks. These are the positions when winding the watch by shaking, and after winding one or more of w (and the fusee) d and d' (and the weight) or i must move. An important consideration is that the intermediate wheel i may rotate while this decoupling is happening.

(a) The intermediate wheel cannot rotate anti-clockwise. To do so it must rotate the fusee clockwise, the direction for running the watch, but the watch train prevents this. In addition it would try to rotate d




Figure 16-3

and d' clockwise, which is not possible because of the clicks.

(b) If the intermediate wheel tries to rotate clockwise then it will turn both the driving pinions d and d' anti-clockwise, which it can do. It may also turn the winding wheel w anti-clockwise, the direction for winding the watch. This is not possible if the watch is fully wound and the fusee chain cannot move further; but that can be avoided by making sure the stop-work is activated a little earlier.

Two of the options are not possible. Suspending the fusee or the weight and the drivers underneath a pivoting bar is not practical.

The third option is to mount the intermediate wheel on a pivoting bar so that it disengages from the two driving pinions. This might be done, Figure 16-4, by suspending the intermediate wheel from a bar s pivoting at the fusee arbor f. The outward movement, at the end of winding, will tend to rotate the wheel clockwise, which is possible.

However, this is not simple. The addition of the bar s means the weight has to be raised to pass over it. And, because the drivers dand d' (and their wheels) *cannot* be raised, dand its wheel must hang beneath the weight (compare with Figure 7-22, page 68). Or, the cock for the upper pivot of the fusee fcould be removed and the pivot planted in the plate. Then the bar s can be lowered.

A better method is to rotate the intermediate wheel and pinion i so that it disengages from the winding wheel w. This can be done, Figure 16-5, by removing the existing cock c(under the plate) and replacing it with a bar pivoting at s under the plate.

However, this may not work, because the intermediate wheel will need to rotate a little anti-clockwise, which cannot happen.

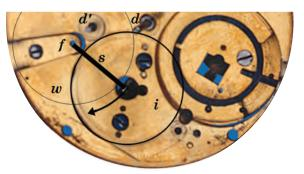


Figure 16-4




Figure 16-5

So, although theoretically possible, the shaking watch is probably not a practical idea.

Finally, there is one piece of evidence which shows that, irrespective of whether such a watch can or cannot be made, the shaking watch hypothesis cannot be correct. In his diary (see Section 5.1, page 33), de Saussure wrote:

Mr Perlet the inventor of the watches which are wound by the movement of the person who carries it ... He had to remake the first one because he had not put in a stop-work, and the winding always acting had broken the watch of a man who ran to the post office.

And, because this must be viewed in the context of the hypothesis, it can be re-expressed:

Perrelet had to remake the first **rotor watch** because he had not put in a stopwork, and the winding always acting had broken the watch of a man who ran to the post office.

It is perfectly clear that Perrelet's first self-winding watch was meant to wind while it was in use and going, and so it could not have been a shaking watch. And this is confirmed by the 1780 letter of Jacques-Louis Perrot (Figure 5-3, page 36):

The Perpetual pieces invented 2 or 3 years ago in our mountains ... [that] wind themselves as one carries them ...

Thus the shaking watch hypothesis must be rejected.

16: Responses To The Sarton Hypothesis

### **16.6: Two Consequences**

First, a necessary corollary to both the maintaining power and the shaking watch hypotheses is:

Hubert Sarton modified the design to include maintaining power by changing the fusee to have planetary gears, but he lied because he did not admit that he copied the idea.

It is likely that Sarton learned of planetary gearing from someone else. Sources we can reject are Huygens (Section 7.4, page 75), because his description was in a manuscript that was not published until 1934, and Arnold (Section 7.4, page 79), because he did not publish his use of planetary gears and it is very unlikely that Sarton would have known about his chronometers. But it is quite possible that Sarton had read Thiout's book, and even Massotéau's article. Also, it is possible that planetary gearing is described in other contemporary books, but not with regard to fusees. However, Sarton's application is in a new context and it is not reasonable to condemn him for his insight and a new application of an existing design.

Perhaps a better question to ask is: Why didn't Perrelet add maintaining power? He was, we are told, a tireless researcher (Chapuis & Jaquet, 1952, page 61; 1956, page 62) and surely we would expect him to be equally well educated and equally capable of realising the possibility of using planetary gears? Certainly, if he designed the rotor mechanism Perrelet must have had some ability. But then, why didn't he realise that his design without maintaining power, which must have been a shaking watch, was, at best, poor and, at worst, simply stupid?

The second and more serious consequence of the above analysis is that we do not have an explanation for the references to maintaining power in the 1778 report. Having previously noted:

It is necessary ... that while winding the watch still continues to go, without which there would be too many delays in its running.

Leroy and Defouchy state (Section 7.2, page 60):

Cette montre n'est pas absolument nouvelle, feu M. le Prince de Conti [Mort en 1776] qu'on sait qui était curieux d'horlogerie, en avait une dans ce genre à ce que l'on nous a assuré. Mais M. Sarton, prétend que toutes celles qui ont été faites avant la sienne, n'avaient pas la propriété d'aller pendant qu'elles se remontent, ce qui diminuait par là beaucoup de leur mérite.

This watch is not absolutely new. The late Prince de Conti whom one knows was interested in watchmaking, had one of this kind, so we have been assured. But Mr Sarton claims that all those which were made before his, did not have the property of running while being wound up, which much decreased their merit.

There are two other statements regarding maintaining power. The first is from "Extrait des registres de L'Académie des Sciences de Paris, le 23 décembre 1778" (Hognoul, 1822, page 12-13; 2012, page 7):

... qu'elles ne sont pas absolument nouvelles, y en ayant déjà eu de faites dans ce genre; que ces dernières ayant cependant l'inconvénient considérable de ne point aller pendant qu'elles se remontent, Mr Sarton a très bien remédié a cet inconvénient dans la sienne, par la construction qu'il lui a donnée ...

... they are not absolutely new, having already been made of this type; that these latter however have the considerable disadvantage not to run while they are wound, Mr Sarton has cured this disadvantage very well by his construction ...

The second is from Sarton (1789, page 18; 2012, page 5):

... l'Académie des Sciences de Paris (en 1778) qui a déclaré que l'auteur avait trèsbien remédié aux inconvénients et variations occasionnées dans les autres Montres de ce genre par le mécanisme du Remontoir ...

... Academy of Science of Paris (in 1778) which declared that the author had cured very well the disadvantages and variations caused in other watches of this kind by the winding mechanism ...

Because the precise wording is important, the original French has been provided. Leroy and Defouchy could not realise that some 230 years later their words would cause so many problems!

The common interpretation of these words assumes that Sarton is referring specifically to the rotor mechanism. Certainly the statements only make sense in the context of a fusee. If this is correct, then *all those that were made before his* must have been shaking watches, because we have shown that the maintaining power hypothesis is mechanically impossible. Which raises an interesting distinction:

A watch without maintaining power *cannot run while it is being wound*. In principle, it can be wound at any time, as is the case with ordinary fusee watches, but it will not run during winding. However, a shaking watch *cannot be wound while it is running*, and must be wound in a special way. This is an alternative expression of the fact that it is a keyless mechanism and not a self-winding mechanism.

Leroy and Defouchy make it clear that they had not seen other self-winding watches, and such a distinction would not mean anything to them. But Sarton must have seen shaking watches for him to make his claim. Indeed, we can suggest that Sarton bought or borrowed one, disassembled and examined it, and then designed his version, removing the pivoting bar and inserting planetary gears into the fusee. In which case he must have understood the distinction we have made. If so, surely he would have said:

But Mr Sarton claims that all those that were made before his, were useless, which much decreased their merit.

Or words to that effect.

Two other interpretations are possible:

(a) Prince de Conti's watch was *not* a rotor watch and *one of this kind* simply refers to a self-winding watch and not to a particular design. But the watch must have had a fusee and, unless there existed self-winding watches of some unknown design that no one has seen, it would have to be a shaking watch based on Recordon's fusee design. (If it used a small train as in Figure 8-5, page 90, it would be very easy to construct.)

### 16: Responses To The Sarton Hypothesis


(b) The wording is sufficiently ambiguous for us to suggest that Sarton was *not* referring to self-winding watches at all. Instead, he was simply stating the obvious: Watches *of this kind* are ordinary verge-fusee watches, which do not have maintaining power. And the confusion has been caused by Leroy and Defouchy misinterpreting Sarton's statement by relating two separate and independent remarks. Which is quite possible, as they had never seen a self-winding watch before.

This interpretation is supported by Joseph Tlustos (Figures 4-1 and 4-2, pages 20-21):

... the movement is not interrupted by the winding and thus is more correct than common watches

In which case Prince de Conti's watch could have had any type of self-winding mechanism.

Only the last interpretation seems likely, but the significance of the statements may never be fully understood.



# 17: The Origin of the Rotor Mechanism

# **17.1: Quantitative Comparison**

Unfortunately, we cannot go back in time and talk to Perrelet, Saussure, Sarton and the other people involved in the development of the rotor mechanism. Instead, we must rely on the incomplete evidence that has survived to this day.

The result is that we do not know, with *absolute certainty*, what happened in the 1770s. All we can do is study the evidence and decide, hopefully *beyond reasonable doubt*, what is most likely to have occurred.

In this situation, we can conclude the following:

- (a) The Perrelet hypothesis: There is no evidence. Therefore, *unless evidence is found*, the hypothesis cannot be assessed.
- (b) The Sarton hypothesis: There is documentary evidence that supports this hypothesis, but because there are some doubts it cannot be regarded as absolutely true. I consider that its probability is about 80%.
- (c) The Sarton lied hypothesis: There is evidence which suggests Sarton was honest. However, the error in the 1778 diagram (Section 16.2) could be interpreted to mean he lied. This hypothesis is the inverse of (b), and I consider that its probability is about 20%.
- (d) The ordinary watch hypothesis: This is the result of bad translation and its probability is 0%.
- (e) The maintaining power hypothesis: This has a probability of 0% because the required mechanism cannot work.
- (f) The shaking watch hypothesis: Although it might be possible to construct a working mechanism, the idea is not sensible. Further, in the context of Perrelet, it cannot have existed. So this hypothesis has a probability of 0%.

Only one conclusion can be drawn from the above analysis. Using Chapuis & Jaquet's words:

It is a near certainty that in 1777 Hubert Sarton designed the rotor mechanism.

### 17.2: Context

It is apparent that either Sarton designed the rotor watch or he lied, the other hypotheses being impossible. However, this creates a problem, because the Sarton lied hypothesis is independent of and unrelated to the Perrelet hypothesis (Chapter 14, page 155). There is no evidence linking the two hypotheses. Indeed, there is no evidence linking Perrelet to the rotor watch.

This is important because the argument:

Perrelet designed the rotor watch, therefore Sarton lied

is irrational. There is no link between the two assertions and other equally good, and equally irrational conclusions are possible:

Perrelet and Sarton independently designed the rotor watch.

Neither Perrelet not Sarton designed the rotor watch.

Perrelet and Sarton designed the rotor watch together.

Also, the conclusion that Sarton designed the rotor watch *cannot* be made in isolation.

First, we cannot reject the remarks made by Saussure in his diary. And so, if Sarton designed the rotor mechanism, then we must answer the question:

What type of self-winding mechanism did Abram Louys Perrelet design?

Second:

The rotor watch must be examined in context, and its relationship with the other four designs must be assessed. That is, Sarton and Perrelet cannot be considered in isolation.

In Chapters 14 to 16, I have deliberately followed the example set by other writers, and limited my study to just two people and a single mechanism. However, by doing this I have ignored other evidence which might have a significant impact on the conclusions.

For example, Sarton claimed that the watches made before his did not have the property of running while being wound up. But the September 1775 statement that Joseph Tlustos had made self-winding watches in which *the movement is not interrupted by the winding* contradicts this. This, and other problems, make it essential that we consider other questions; for example:

What did Perrelet know that led him to design a self-winding watch?

What did Sarton know that led him to design a self-winding watch?

Were there a number of entirely independent inventions, or were the various people interrelated in some way?

Without examining *every* aspect of the history between 1773 and 1779 it is not possible to draw any conclusions with confidence.

# 18: In the Beginning, 1773 to 1775

# **18.1: A Single Person?**

The earliest documents to mention self-winding watches are the three reports in 1773 and 1775.

First, in May 1773 there is the report of Joseph Tlustos inventing a self-winding watch. This report was published in Vienna; see Section 4.2, page 20.

Second, in August 1775 there is the report of Joseph Thustas inventing such a watch. This report, coming from Prague, was published in Leipzig; see Section 4.3, page 23.

Third, in September 1775 there is the report of Joseph Tlustos inventing a self-winding watch. This report, apparently coming from Vienna, was published in Munich; see Section 4.2, page 21.

Both Thustas and Tlustos are described as *imperial and royal court* mechanics, but it is not clear which courts they served.

Because of the similarity of the names, it is sensible to ask if Joseph Thustas and Joseph Tlustos were one and the same person. There are three reasons to believe this is true:

(a) A Google search on possible name variations yielded the results in Table 18-1.

Although all variants are rare, only Tlustos appears often.

(b) It must be remembered that books were typeset from hand written documents and typesetters, although competent with the language, had no special knowledge. As a consequence, errors almost never occur with normal text, but are likely to occur with strange words.

Name	Frequency	
Tlustos	19	
Tlustas	0	
Thustos	1	
Thustas	0	
Tlusios	0	

Table 18-1

Figures 18-1 (Mundschau, 2012-2013) and 18-2 (Wikipedia, 2013a) give examples of the two important names written in the German script Kurrent. Both are examples of "perfect" handwriting. But actual handwriting is often poor when compared with the ideal, and letters are frequently formed badly.

First, the difference between a and o is small, and these letters are easily confused. Second, the letter l is similar to the letter h, and if it was written carelessly, so that it protruded below the line, the two could be confused. Certainly a typesetter could interpret a very uncommon family name in any of the first four ways in Table 18-1. But he would never spell *Joseph* incorrectly. Thusios has been included

#### 18: In the Beginning, 1773 to 1775

in Table 18-1 because the name is listed by Abeler (2010) and Kaltenböck (1993, page 256).

Abeler (2010, page 356) also lists *Lustus* (*Tlustus*) Josef, Wein (von Budweis) erw. 1767, but it is not clear if the name is correct or an error.

(c) Most new developments involve only a very small number of people. It is only

Tlustos Tlustos Thustas Thustas

Figure 18-1 Figure 18-2

after new ideas have become well known that more people become involved, and these people usually create minor variations on the original designs. Their activity then prompts others to join in.

Casalonga (2013) provides an interesting example of this phenomenon. With regard to patents for repeaters, only about 6 patents were taken out between 1849 and 1884, but more than 100 patents were granted from then until about 1899. Then it seems people lost interest (perhaps they had run out of new possibilities?) and this burst of activity had ended completely by 1917.

In the case of self-winding watches, very few people showed interest in them until the advent of the wristwatch. Indeed, as I have indicated in Chapter 2, I believe three people (Perrelet, Sarton and Breguet) created the basic designs in just two years, from the beginning of 1776 to the end of 1777. After this, a few people made these watches, but there was never any great interest in them, and only a few patents were taken out in the 19th century.

Thus it seems unlikely that two people, Thustas and Tlustos, would have reported separate inventions within a month of each other.

(d) In October 1776 Joseph Gallmayr mentions an invention based on mercury (Figure 4-5, page 25):

It goes without saying this invention is not a so-called perpetuum mobile, and even those with only an average knowledge of mechanics must admit the great error of those who, in the news announced from Vienna, wanted to explain the movement of the mechanism by mercury or quicksilver being in the machine.

A similar statement was made in 1779 (page 30).

But the mercury invention was by Thustas and the report of it came from Prague and was published in Leipzig! It is the *first* and *third* reports referring to Tlustos that emanated from Vienna and one was published in Gallmayr's home town of Munich.

Was Gallmayr confused or did he know that Thustas and Tlustos were one and the same person? Clearly a contemporary report by someone with a great interest in the subject must be considered important and more reliable than later reports.

(e) Both Tlustos and Thustas are described as *Imperial and Royal Court Mechanics*, but which courts are not clear. Indeed, one person could describe himself as the court mechanic to two different courts if he had done some minor work for both, or even pretended to have been so appointed. The situation is similar to royal appointments in England. Appointments were sometimes granted for the slightest reason and the title was sometimes used even when the person had never been appointed. And bogus appointments, such as *Watchmaker to the Admiralty* (which never existed), were used. Mundschau (2012-2013) notes that the term *Hofuhrmacher* does not mean a real distinction. Every watchmaker who had repaired a clock for some noble gave himself this denomination. However, for the large courts an appointment was often (but not always) merited.

Consequently, there must be some doubt regarding the court referred to in the Prague report and its significance. Unfortunately, although ICON (2013) includes Czech Republic publications, a brief search did not find any references to Thustas.

The above argument is not very strong, especially because of the 1773 report, and there may have been two different people. For example, we can imagine that Tlustos had designed a self-winding watch, and the August report of the invention of Thustas forced him to republish his claim for a design. But in that case, why was the report published in Munich and not in the same Leipzig newspaper?

Thus it seems more likely that we a dealing with one person, and my estimate is that the probability of one person is about 60% and of two people about 40%. But the difference is small.

## **18.2: Perpetual Motion?**

The most important point in the August 1775 report (Figure 4-4, page 23) is the sentence:

The trick is, reportedly, mercury, which takes the place of the spring, and so prepared that it does not attack the metal.

It is clear that mercury is not used as a conventional weight to drive a self-winding mechanism; indeed, a mercury weight would have no advantages over a solid metal weight and many disadvantages. Thustas may be referring to a stable mercury amalgam of some sort, but this also would have no advantages over an ordinary metal weight.

But which spring is replaced? There are two possibilities:

(a) The mainspring: The first point to note is that the mainspring of a watch with a fusee cannot be wound directly; it must be wound by the fusee. And so this watch must be based on one with a going barrel. Second, the German is perfectly clear and welches die Stelle der Feder vertritt tells us that the mercury is not additional to the spring, but replaces it.

This suggests the barrel is replaced by a container of mercury. But although the momentum of the mercury might provide a force to the watch train, it would alternate with an opposite force, when the train would not be driven or would be driven in reverse! However, the statement "the watch no longer works when it remains still for a long time" is confusing and contradictory because, with a mercury "barrel", the watch would immediately stop when it ceases moving. The idea is impossible.

### 18: In the Beginning, 1773 to 1775

(b) The balance spring: It is possible to design a watch in which the balance not only regulates the speed, but also drives the mechanism; this approach has been used in electric clocks and a few watches, where the mainspring is replaced by a system to impulse the balance.

But once again this is not practical, because the mercury has to be kept in motion and the watch can never be left still.

It is apparent that this design has more in common with the perpetual motion idea described in Chapter 3, page 15, than a practical solution to self-winding, a point Gallmayr makes. And the unavoidable conclusion is that Thustas could not have made such a watch and the report describes a *perpetuum mobile*, a fantasy and not a reality.

The May 1773 and September 1775 reports, Figures 4-1 and 4-2, pages 20-21, are more difficult to interpret, and they appear show that Tlustos had developed a practical solution. In particular:

- (a) It is clearly stated that carrying the watch for one hour will wind it enough to run for three days. In contrast, Thustas stated that *the watch no longer works when it remains still for a long time since it must be shaken to make it run*. The two statements are consistent, but from different perspectives.
- (b) It runs while it is being wound. The statement by Thustas that his watches *run continuously when worn on the person and are so kept in motion* implies the same property.
- (c) The (fusee) chain cannot break. Sabrier wrote (Section 4.2, page 20) the elimination of the common problem of the chain breaking, which must be interpreted to mean the watch had a going barrel. But the two reports state die Kette nicht zu zersprengen, which is quite different, and it can be interpreted to mean that the watch did have a chain (and fusee) but the chain cannot break. However, all chains (and gut cords) are liable to break because of the force of a fully wound mainspring and the statement does not make sense. So it is likely that Sabrier's interpretation is correct.
- (d) A simple watch cost 100 ducats and a repeater cost 200 ducats. Thustas specified the same amounts.

And so the statements regarding Thustas and Tlustos are not incompatible, and they could be referring to the same mechanism.

## **18.3: Dissemination**

News of anything new in the world of watchmaking would have travelled swiftly to Switzerland.

Although some postal services may have existed, the main contact would have been through the networks of customers and bankers set up by the établisseurs and their travelling salesmen.

For example, Figure 18-3 shows most of the locations where Philipe DuBois had contacts, up to the end of 1775.



Figure 18-3 (Google map)

DuBois had no direct dealings with Munich and Prague, but although most of his activity was in the western parts of Germany, he did have some contact with Leipzig (1769 to 1777) and Vienna. And we can be sure that the different établisseurs, some of whom would have serviced these cities, shared information.

And so news of Thustas and Tlustos would probably have arrived in Switzerland at some time between the end of 1773 and the end of 1775.

# 18.4: But if there were two people?

Although the above argument is credible it is not strong, and we must consider the possibility that Tlustos and Thustas were two different people.

But this creates a serious problem. The reports in 1773 and 1775 (Figures 4-1 and 4-2, pages 20-21) have enough detail that they appear to describe a practical solution to the problem of self-winding. In which case Tlustos designed something about 3 years before Gallmayr and about 4 years before Perrelet. Although I will show that Gallmayr may not have made anything, the same cannot be said of Perrelet, and the 4-year gap is so large that we can be confident that the design of Tlustos must have been created before Perrelet designed a self-winding watch.

And so, unless new evidence is found Tlustos was the first person to make a practical selfwinding watch.

### 18: In the Beginning, 1773 to 1775

In support of this view are four, admittedly vague, statements given in Sections 3.2, page 17, and 4.1, page 19:

Ferdinand Berthoud (1802, volume 2, pages 172-173):

This remontoir watch, invented in Germany, was brought to France around 1780 ...

Moinet (1853, Volume 2, page 507):

This German invention, imitated in France ...

Chapuis & Jaquet (1952, page 24; 1956, page 26):

... a Nuremberg watchmaker had been the inventor of a perpetual watch ...

Dubois (1849, page 343):

... a French ecclesiastic and a watchmaker from Vienna disputed this invention ...

Except for the mention of Nuremberg, these statements are consistent with the 1773 and 1775 reports. And if they are taken literally, in particular the word *imitated*, then they suggest the watch had a side-weight. This is supported by the negative argument (see Section 19.3, pages 196-197) that the inventors of the other four designs can be allocated to particular people, and only the side-weight with going barrel remains a possibility.

I must also note that, although Gallmayr mentions mercury and hence Thustas (Section 18.1, page 186), the fact that he appears to ignore the two reports concerning Tlustos may indicate that he deliberately hid his knowledge of them, because they show that he was not the first inventor. And so he may have known that there were two different people.

It should be noted that the names Tlustos and Thustas appear from nowhere and are not mentioned again after the three reports were published. In contrast, we have several references, over a period of time, to nearly all other people who claim to have designed self-winding watches (Gallmayr, Perrelet, Sarton, Recordon and Breguet); the exception is Forrer. Of course, new documents may be discovered in the future. But at this point in time it is reasonable to decide that Tlustos/ Thustas were ignored for a reason, and that reason, I believe, is that the "invention" was not practical or simple did not exist.



# 19: Four Hectic Years, 1776 to 1779

### 19.1: Perrelet and the First Self-Winding Watch

Chapuis & Jaquet believe that Perrelet first made self-winding watches in about 1770, and Sabrier (2012, page 65) writes:

... the automatic winding system invented by Abraham Louis Perrelet around 1770

This and other frequent statements repeat this view. But the only evidence used to support these statement appears late Sabrier's book (page 182), where he adds that:

... the motto Non Plus Ultra ... is relatively common on the oldest self-winding watches, made in the Le Locle region around 1770-1775.

However, the phrase *Non Plus Ultra* was used later than 1775. Sabrier (2012, page 126, Figure 81) shows a watch dated circa 1790, and the watch in Figure 3-6 (page 17) is circa 1780 but probably later. Sabrier also illustrates watches with this inscription that are ascribed to Moÿse Gevril & Fils, but he does not date them. The few watches by them that we have seen are all dated circa 1780 and one is signed 1781. So, unless an accurately datable watch turns up, this inscription cannot be used to claim early manufacture. Thus Sabrier provides no evidence or argument to justify backdating Perrelet's work by five or six years, although, of course, the lack of evidence does not disprove his assertion.

This dating raises two other questions: Why are there no documents or artefacts relating to Perrelet in the long period 1770 to 1776? Is it likely that such a significant invention was ignored for this long? These questions do not disprove Sabrier's suggestion, but they do require us to take great care in interpreting what we know and what we are told, and to clearly recognise that such interpretations *cannot* be expressed as statements of fact.

Sabrier's decision to backdate Perrelet's design by five or six years raises another important point: When analysing evidence we must be *consistent*. As we have a document dated 1778 concerning Hubert Sarton, should we backdate his work to 1771? Perhaps more important is that we can no longer be sure which of the two takes precedence. In both cases we can only state that *at some time in the previous seven years* an event took place, but we do not know precise when, and so Sarton's watch may pre-date Perrelet's watch.

These considerations are critical. Ignoring the inconclusive evidence for a pre 1770 discovery, the development of self-winding watches occurred in the very short, seven-year period 1773 to 1779. Which means any doubt regarding dating can significantly change our interpretation.

There are six reasons to believe that the watch made by Perrelet was designed towards the end of 1775 or early 1776:

#### 19: Four Hectic Years, 1776 to 1779

(a) Although Saussure's diary entry of Thursday 5 June 1777 (Figure 5-1, page 33) makes no mention of the type of mechanism used by Perrelet, he felt it necessary to mention Perrelet's first watch, which did not work. That is, Perrelet must have *deliberately* told Saussure about this first watch, which he made without stop-work, and the need to redesign it. However, if he had been making these watches for up to seven years, there would be no reason to mention a single failure that had occurred a long time ago, and which had been followed by a number of successful watches. Even if Saussure had asked Perrelet "Are these watches difficult to make?" it is unlikely that he would mention a single early failure that had been corrected.

Thus we must conclude that the original watch had been made only a short time before Saussure visited Perrelet.

(b) Neither Saussure nor the Société des Arts suggest that Perrelet had already made many of these watches, and the wording of both imply that he had just started making them. Certainly Saussure describes Perrelet as the inventor of the *watches*, indicating more than one, but the words are ambiguous and cannot be taken to mean *many* watches. Also, the Société des Arts in Geneva (Figure 5-2, page 34) states that *Mr Perelet en a déjà une forte commission*. That is, a *single* commission for several watches. If he had been making these watches for several years we would expect him to have several separate orders.

In addition, a commission suggests an order from an établisseur. The obvious possibility is that this was Philipe DuBois, but there is nothing in the existing records to support this suggestion.

(c) When commenting on the letter written by Perrot in 1780 (Figure 5-3, page 36), Chapuis & Jaquet (1952, page 30; 1956, page 32) state:

It seems very probable, therefore, that the invention of the "perpetual" watch by Perrelet can be attributed to the period 1770-1775, or even earlier.

However, Perrot's letter states the *Perpetual pieces invented 2 or 3 years ago* ... which puts the date at 1777-78.

(d) Commenting on the manufacture of perpetual watches in Geneva, Chapuis & Jaquet (1952, page 40; 1956, page 42) write:

It is evident that if this "perpetual" watch was so widely known and apparently sold in fairly large quantities, its inventor must have been working on it a fairly long time, and it is not an exaggeration to say this creation must have originated a few years previously, perhaps in 1772, if not earlier.

However, they note that the enterprise in Geneva was launched *a few years later* than the report to the Société des Arts in Geneva (Figure 5-2, page 34); that is, *about 1780*. In which case *a few years previously* would be about 1775-1777 and not 1772.

(e) The Nouveau Journal Helvétique (Figure 8-21, page 99) states that:

... it is more than three years since pieces of this kind have been manufactured in our mountains, which have already spread into Russia, Germany, Spain and France. That is, these watches were made about 1775-1776.

(f) Jeanneret and Bonhôte (1863, volume 2, pages 193-195) state:

The first of the [self-winding] watches that he made were bought by Breguet and by Louis Recordon in London.

Recordon was born in 1756 and, more importantly, moved to London at the end of 1778 or the beginning of 1779 (Figure 8-21, page 99). Even though he and Breguet cannot have bought the very first watches, Perrelet must have started making them only a short time before.

Clearly there is no evidence to support the 1770-1774 dating, and Perrelet's design dates from not long before Saussure visited him.

But why did Perrelet, a virtually unknown Swiss watchmaker, design a self-winding watch?

Events very rarely, if ever, occur independently, but it is common for events to have precursors and form part of a chain of events. And, if I am right that Thustas and Tlustos are one person, then I can suggest such a chain of events.

It is commonly believed that the idea of perpetual motion was "in the air", an idea that appeared regularly because of its appeal and the fame which would come to someone who succeeded it creating a perpetual motion machine. So it is possible that Tlustos was one person who was interested, and it led him to propose a watch based on mercury.

Although the idea was first publicised (very vaguely) in 1773, it is likely that the report was ignored. Which is not to say that it did not reach Switzerland, but rather that no one was interested at that time. Certainly, it is unlikely that Perrelet knew about it. He probably got news from Philipe DuBois, but DuBois had no contact with Vienna from 1772 to 1780 and may not have heard of the 1773 report from that city. However, he could have known of the 1775 report from Leipzig; see Section 18.3, page 188. Certainly, the report of August 1775 would have aroused a response, if only of mirth, and it was sufficiently absurd to be worth repeating. Perrelet probably heard of it but, being a watchmaker, it would have been obvious to him that a watch based on mercury was a fantasy. However, within the idea was something potentially sensible, the use of a weight that moved. Although a liquid weight replacing the spring did not make sense, a moving weight could wind a spring, and Thustas had, accidentally, suggested something feasible. In contrast, the idea of *De. co.* (Section 3.1, page 15), which is equally absurd, is a dead end, having nothing in it that could be interpreted as a moving weight and so lead to a more sensible idea.

If this view is correct, then it confirms my conclusion that Perrelet designed (and probably made) a self-winding watch at the end of 1775 or at the beginning of 1776. And he was the first person to create a working, practical mechanism.

But what did Perrelet design? It is my opinion that:

About the end of 1775 Abram Louys Perrelet designed and made a side-weight watch with a going barrel and, probably, a cylinder escapement. After that, a small number were produced and tested over the next year or more. They became known to a few people, and in 1776 Perrelet received an order for a number of them.

### 19: Four Hectic Years, 1776 to 1779

The evidence for a side-weight mechanism with a going barrel is circumstantial because no documents exist which specify the type of mechanism made by Perrelet.

First, as we have noted (Section 5.3, page 40), in 1766 Osterwald (1766, pages 72-73; 2008, page 20) stated that:

### His son Abraham Louis [Perrelet] makes watches with ratchet and with cylinder.

Irrespective of the meaning of *ratchet*, it is clear that Perrelet had been making cylinder escapement watches for about ten years prior to making a self-winding watch. The important feature of the cylinder escapement is that it does not require a fusee, and it is reasonable to assume some or all of Perrelet's watches had going barrels.

That Perrelet made cylinder escapement watches is very important, because a self-winding watch with a going barrel is much simpler than one with a verge-fusee mechanism, and the problems of maintaining power and decoupling do not occur. Given a choice between the two, I am sure Perrelet would have used the former.

Although cylinder escapement watches were rare compared to verge-fusee watches, they were not uncommon. One example is in the 1769 inventory (DuBois, 1758-1824, *Inventory Book 1*, page 78), where four cylinder escapement watches are listed, Figure 19-1.

6.1 Montes afil 1 Jaca

Figure 19-1

Second, the watches made at that time in the Mountains, the Neuchâtel region, are described as à saccade (Figure 5-4, page 36) and à secousse (Figure 12-9, page 136). There can be no doubt that both words are used in the sense of *jerk*, a sudden, sharp movement.

The 1781 letter of Abbé Desprades (Figure 5-4, page 36) is especially important, because he is quite explicit, writing:

Several people ... were soon frightened by the jerky movement felt while walking [with] this new type of weight added to the watch ...

Unfortunately, *cette espèce de nouveau balancier* is ambiguous, but in this context it must mean *this new type of pendulum* or weight.

It is obvious that the side-weight design, with a very heavy weight pivoting at the edge of the movement, will cause the whole movement and case to jerk in response to the weight hitting the case or the banking springs. Banking springs would reduce the effect, but not eliminate it. In contrast, a rotor watch will not jerk. Certainly there might be some sympathetic movement, but it would be small.

In addition, Jeanneret and Bonhôte (1863, volume 2, pages 193-195) state: *It was he* [Perrelet] *who invented perpetual or jerking* [à secousse] *watches*.

And Dubois (1849, page 343) notes:

C'est à lui que nous devons les montres à masse, qui se remontent d'elles-mêmes par l'effet des petites secousses qu'elles éprouvent en les portant.

To [Breguet] we owe the watches with weights, which wind themselves by the effect of the small jerks they experience while carrying them.

As Breguet is supposed to have got his idea from Perrelet (via Recordon), the latter's watches must also have been  $\dot{a}$  secousses.

Third, the inscription on the DuBois & Fils watch in Figures 5-16 to 5-18 (page 49) links Perrelet to the side-weight mechanism with going barrel.

It has been possible to date this watch accurately. The inscriptions on the case, Figure 19-2, are the Neuchâtel chevrons with a border, the case maker *PHMD*, with the *M* and *D* joined, and the case serial number 1490.



Figure 19-2

Although the name of this case maker is not known, he supplied cased to Philipe DuBois and he appears in three inventories, Table 19-1 and Figures 19-3 to 19-6.

Inventory	High Serial Number	
30 January 1819	37	Figure 19-3
4 January 1821	403	Figures 19-4, 19-5
11 January 1823	1001	Figure 19-6



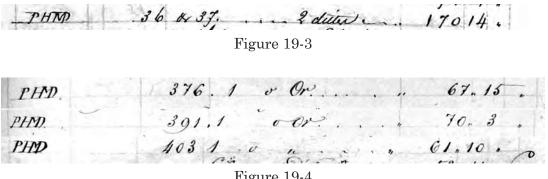


Figure 19-4

THM	191	· · · · · · · · · · · · · · · · · · ·	000	26. 11
	192 .		· · · · · · · · · · · · · · · · · · ·	89. 5 "
PHAD	1.0		200	82 . 1 .
			011	
	.327 .	1	00	81 . 10
PIM	333	1	er.	47 1

Figure 19-5

THD	934.1 boite
"	944 à 949. 6 0 2 (mottes 202.12 "
-	996 a 1001 . 6 suvettes
PHO	967 a 979. 6 boils ar 2 and and 2 297.15
	Figure 19-6

We can deduce that *PHMD* started making cases at the end of 1818. In the two years 1819 and 1820 he averaged 200 cases per year, and in the two years 1820-1822 he averaged 300 cases per year. Extrapolating these figures indicate that case 1490 was made in the second half of 1824.

Abram Louys Perrelet was alive when this watch was made (he died in 1826). And many people in Le Locle, including DuBois & Fils, would have known of Perrelet's involvement with self-winding watches. So the case inscription *Systeme Abram-Louis Perrelet au Locle* can be regarded as primary evidence.

The case inscriptions have been used to date the watch because there is no visible serial number on the movement, although it might be punched on the inside of a plate. Not all of the watches in Figures 12-6 to 12-9 (pages 135-136) are listed with serial numbers. This again raises the possibility that some special watches were made without serial numbers.

Although not directly relevant, I should note that Jeanneret and Bonhôte (1863, volume 2, pages 193-195) state that Perrelet

adapted a device to them which made it possible to wind them with a key when they were not carried.

Perhaps this indicates that Perrelet designed these self-winding watches made by DuBois.

Finally, it is said that Louis Recordon got his design from Perrelet and, from his patent and the documents presented in Section 8.5 (page 97) it is clear that this was a sideweight mechanism.

Therefore we can be confident that the watches made by Perrelet used a side-weight mechanism with going barrel.

Another approach to this question is possible. At the moment only five different designs are known and, ignoring minor variants, it is unlikely that there are any others. So which designs could be attributed to Perrelet? Although I have not yet discussed the origins of all designs, the origins of four are:

- (a) Rotor: Hubert Sarton.
- (b) Barrel remontoir: Abraham-Louis Breguet.
- (c) Verge-fusee in Recordon's patent: Probably Breguet.
- (d) Center-weight: This is almost certainly derived from the rotor and side-weight designs and so is a later development.

These attributions are likely. In which case the only design that Perrelet could have created, if he did not copy someone else, is the side-weight with going barrel.

By the end of 1776, Perrelet could have made at most eight self-winding watches (at one per month), but probably much less; see Section 5.5, page 51. The purchasers would have been royalty and the very wealthy, who travelled around Europe reasonably frequently, except when wars and other problems intervened. So news of Perrelet's work would have become known quite quickly.

### **19.2: Gallmayr the Fretter**

Unlike Sarton, who was a competent watch and clock maker, Joseph Gallmayr appears to have been the opposite.

His biography (Section 4.4, page 24) indicates that his education did not include clock and watchmaking, and he was described as a *Fretter*. Mundschau (2012-2013) notes that today this German word means a bad teacher or miser, but in the context of Gallmayr, in the 18th century, it meant that he was somebody without any education. Abeler (2010, page 172) and Stahl (2000) state that his contemporaries described him as a *Pfuscher* (a botcher, blunderer or bungler) and a *Brotabzwacker* (an insult, literally a bread extortionist who hindered real clockmakers from earning their living). Mundschau states, in slightly different words, that Gallmayr was someone who pretended to be what he was not, a confidence trickster, and he was never accepted by his colleagues.

The list of 29 inventions (Munich, 1779, pages 273-276) is interesting; it is given in Figures 19-8 to 19-13, with a modernised transcript, at the end of this section. Nowhere does Gallmayr include his name, but it is clear that he wrote it.

I will comment on five of these 29 items:

- (a) Item 1: The Apostle clock. If König (1982) is correct (it must be remembered that she does not provide sources) then he did not make it, he just repaired it. The date, 1741, is interesting. It appears that he did not repair the Apostle clock until he was 28 years old, and so he probably arrived in Munich when he was 26 or 27 years old.
- (b) Item 2: In the year 1746, for the highness, the Elector, I have made a pair of shoes. In one heel a watch, and in the second a carillon with seven bells. (See Figure 3-5, page 15)

These creations are irrational and would probably be beyond the ability of even the greatest watchmakers:

First, in order to determine the time, the Elector would have to remove one of his shoes!

#### 19: Four Hectic Years, 1776 to 1779

Second, at every step a weight of about 70 kg would be put on the heel and this force would be transmitted to the winding mechanism and the stop work. Even if there was some gearing, which would probably be external to the watch, the likelihood of the watch surviving more than a few steps is negligible. The same problem occurs with the music box in the other heel. And the forces would be too great even if the watch was mounted vertically in the side of a very high heel.

Third, in order to wind the watch the heel must be able to move relative to the watch in it, which means there must be a gap somewhere. But, unless the Elector avoided all water, the watch would soon become wet and rust.

Fourth, the watch could not face outwards, because walking on any rough surface would break the glass, hands and dial. (This would be inevitable even if there was a hunter cover.) It could face inwards if it was protected from the heel of the Elector; otherwise his weight would cause the same damage. As above, it could have been placed in the side of the heel, which would avoid most of this problem.

Fifth, Gallmayr was not a watchmaker.

We must conclude that Gallmayr had a fantasy and probably lied. This is not surprising, because König (1982, page 64) notes that:

*He tortured himself with the fashionable craze of the time regarding perpetual motion.* 

(c) Item 3: In 1747. A machine with musicians, two of them playing violins, the third sitting on a canopic jar [playing another string instrument], beneath their feet are a pair of dressed figures who dance neatly. These statues naturally grip with their fingers, and use the violin bow as does a living man.

This should be compared with other automata, such as "The Writer" by Pierre Jaquet-Droz, Figure 19-7, and the "Draughtsman-Writer" by Henri Maillardet (Franklin Institute, 2013).

The Jaquet-Droz mechanism has about 6,000 parts and moves one arm so that it can write a sequence of letters:

The text is coded on a wheel (at the bottom) where characters are selected one by one. He uses a goose feather to write, which he inks from time to time, including a shake of the wrist to prevent ink from spilling. His eyes follow the text being written, and the head moves when he takes some ink" (Wikipedia, 2013c).

But Gallmayr's automaton is vastly more complex, requiring three coordinated mechanisms and each must move both arms and the fingers on one hand. It is much more complex than the automata of Jaquet-Droz, Maillardet and Jacques de Vaucanson (a flute player and a digesting duck that no longer exist).



Figure 19-7

That is, after little education, no experience, and at the start of his career, Gallmayr was the greatest automata maker of the time. It is not credible.

If this automaton existed, and it probably did not, then most likely it was very simple, with the figures crudely mimicking the movements and the music generated by a separate music box.

(d) Item 7: A Turkish flute player. This is also not credible. As well as the complexity of the mechanism, we are told that:

... and when I asked him if he starts to play soon, like a person he gave me the answer, yes! and then played four pieces.

Either the automaton could detect sound, impossible with 18th century technology, or it was a fraud with a human dressed as and behaving like a statue, as was the famous "automaton" of a chess player (Wikipedia, 2013d).

(e) Item 17: A self-propelled carriage. Gallmayr admits that this carriage was a fraud, stating that it was moved by a person hidden in it. And, as he was not a carriage builder or a wheelwright, his only involvement would have been its design. It is surprising that this rather trivial idea is included in the list, especially as a single person moving a carriage with people in it would soon become exhausted.

From these examples I can only conclude that Gallmayr was indeed a *fretter* and a fraud.

This consistently negative view of Gallmayr raises an important question:

What is the significance of the October 1776 report in which Gallmayr claims to have made a self-winding watch? (See Figure 4-5, page 25)

Five aspects of this report are significant:

(a) It begins with the statement:

Joseph Gallmeyr, the current Court mechanic of his Highness the Elector, has just brought a new invention to an unsurpassed perfection ...

Although vague, this suggests that Gallmayr did not invent a self-winding watch, but improved an existing design.

(b) The report notes that:

This invention was announced some months ago in various gazettes in Vienna. However, we have reliable information that neither the invention nor the inventor can be called into question ...

... those who, in the news announced from Vienna, wanted to explain the movement of the mechanism by mercury or quicksilver being in the machine.

Searches of the Wienerisches Diarium and Gothaische gelehrte Zeitung using ANNO (2013) found no mention of Gallmayr, and only two relevant articles were found: Tlustos (Figure 4-1, page 20), dated 1773, and Magellan (Figure 8-22, page 101), dated 1780. The search covered 1768-1780 and a number of spelling variations for Gallmayr were tried. Also, other searches used the words sackuhr, sack uhr, sack uhren and uhren. That is, the only possible report was three years earlier and not some months earlier. And the only contemporary report (Figure 4-2, page 21) was published in Munich and not Vienna.

### 19: Four Hectic Years, 1776 to 1779

It is clear that Gallmayr was referring to Tlustos and accusing him of stealing his invention. But as we have been told that he had "just brought a new invention to an unsurpassed perfection" he cannot be referring to the 1773 report and he probably did not know that it existed.

(c) The information given in the 1773 and 1775 reports (Figures 4-1 and 4-2, pages 20-21) is the same as that in the 1776 report, with one exception. Tlustos states that his watch will run for 3 days, whereas Gallmayr suggests his will run for only 30 hours:

Should one leave the watch lying for more than 30 hours until it stops, ...

So is the 1776 report repeating the 1773 and 1775 reports? That is, did Tlustos steal the idea from Gallmayr, or did Gallmayr steal it from Tlustos?

(d) The report states that:

He has made hundreds of tests and models, for which he can provide evidence, before arriving at his successful idea.

To have made so many tests and so many models indicates that Gallmayr had been working on the idea for many years, which is very unlikely. But the only earlier references are to Tlustos and Thustas. This also suggests that Gallmayr "borrowed" the idea.

(e) The report ends:

Now the watch is perfected and complete, the inventor will be delighted to disclose his secret, as soon as he receives the richly deserved reward for his troublesome labours.

This refusal to disclose the design is strange.

So the evidence suggests two possibilities. Either Gallmayr lied and the report is a fabrication, or Gallmayr obtained a watch from someone else and claimed it to be his invention.

Although the former is more likely, we should consider the latter and answer the question: *Who made the watch that Gallmayr described?* The only possibility is Perrelet, because only he had successfully made a self-winding watch early enough for Gallmayr to buy one.



Nachricht folgende Anzeige hierher bringen. 1) Im Jahre 1744. Das Erste, was ich in der Mechanik probiert, und mit meinem heiligen Schutzengel zu stand gebracht habe, ist, mich des Holzes zur Bewegung zu bedienen, das nicht, wie das Metall mit Öl einzuschmieren braucht: (allerlei Versuche werden ohnehin erst durch die Erfahrung zum Resultat gebracht, welches den Mechanikum weiters belehrt). Eine Uhr von Holzte welche die Planeten Zeigt, wie die zwölf Apostel die Stunde schlagen, der Engel unter wehrender vier Viertelstunde zu der Mutter Gottes herauskommt, und der heilige Geist aus der Wolken sich auf die Mutter Gottes herunter lässt, und wie der himmlische Vater mit der Zepter in der Hand die Benediktion gibt.

sind; wollen wie zum Beweise, und der Nachwelt zur

2) Im Jahre 1746. Sr. Churfl. Durchl. hab ich ein paar Schuhe gemacht, in einem Schuhsteckel eine Uhr, in dem zwenten eine Carilion, wo sich 7 Glocken in dem zwenten Steckel befunden, und alle 15 Tritt von sich selbst auf den Glocken ein Stückl gemacht, und auch die Uhr im ersten Steckl mit 15 Tritt sich selbst aufgezohen, welche 24 Stund gegangen.

3) Im Jahre 1747. Eine Maschine v.z Musikanten, von denen 2 die Violine geigen, der Dritte mit dein Pass auf einem Kanope sitzend; unter ihren Füssen sind ein paar gekleidete Figuren, welche ordentlich tanzen. Diese Statuen haben in Natura ihre Griff mit den Fingern, und ihre Strich mit den Geigen-Bogen gemacht, wie es ein lebender Mensch macht.

4) Im Jahre 1748. Ein Globus caelestis, den das Werk treibt; die Sonne, welche alle Täge in ihren Grad steigt, und in einem Jahre alle 12 Himmelszeichen durchgegangen hat, so den Wachstum oder Abnahm Artic. VIII. Meue Erfindungen, und Bucher-Ungeigen. Daß es in unfem Baterlande Baiern auch Rünftler gebe, bie ju neuen Erfindungen aufgelegt find; wollen wir jum Beweife, und ber Rachwelt jur Rachricht folgende Anjeige bieber bringen.

"1) Jin Jahre 1744. Das Erfte, was ich in ber Mechanid probiet, und mit meinem heilis gen Schugengel ju ftand gebracht habe, ift, mich

bes holges que Bewegung ju bebienen, bas niche, wie bas Metal mit Del einzuschmiren braucht : (allerley Berfuche werben ohnehin erst burch die Erfahrung jum Resultat gebracht, welches ben Mechanikun weiters belehrt) Eine iller von Solf, welche die Planeren Zeigt, wie die zwelf 2400stiel die Grunde fchlagen, der Engel unter wehrenber vier Biertiftunde ju ber MutterGottes berandefommt, und ber heilige Geist aus der Molfen jich auf die Mutter Gottes berunter lählt, und wie ber himmlische Bater mit dem Scepter im ber hand die Benediction gibt.

bet sand die Benediction gibt. 2) 3m Jahre 1746. Ge. Churft. Durcht. had ich ein paar Schube gemacht, in einem Schuhftedel eine Uhr, in dem zweyten eine Carilion, wo sich 7 Bloden in dem zweyten Stedel befunden, und alle 15 Leitt von sich felbst auf den Gloden ein Stückt gemacht, und auch die Uhr im ersten Stedt mit 15 Tritt sich selbst aufgezohen, welche 24 Stund gegangen.

gezohen, welche 24 Stund gegangen. 3) Jin Jahre 1747. Eine Maschine v. 3Mußtanten, von denen 2 die Biolin geigen, der Dritte mit bein Paß auf einem Kanape sigend ; unter ihren Füßen sind ein paar gekleidete Figuren, welche ordentlich tanzen. Diese Statuen haben in Natura ihre Griff mit den Fingern, und ihre Strick mit den Beigen Bogen gemacht, wie es ein sebender Mensch macht.

4) (Im Jahre 1748. Ein Globus cæleftis, den das Mert treibt; die Sonne, welche alle Låge in ihren Grad fteigt, und in einem Jahre alle 12 hümmelszeichen durchgegangen hat, so den Wachsthum oder Ubnahm des Tages verurfachet; die Sonn muß alle Tage um 12 lihe unter den Meridian son, der Sternlauf aber muß alle Tag um einen Grad weiter gehen: und in einem Jahr muß das primum mobile um einmal mehr als die Sonne herungehen.

5) Im Jahre 1749. Habe ich inventiert, baft bey U. 2. Frau Stift ber hahn auf ber Uhr frahet, wenn wan ihn aufzieht. Eine Maffers Ubr, auf der sich ein Schiffer in einem Echiffel befindt, und mit einem Angel die Stunden auf den Ziffern weifet, nämlich mit magnetischer Kraft: er fahrt um das Ufer herum ; wenn man ihn herausninmt, und wieder hineimvirft, so fahrt er Berirweise herun ; endlich aber tonunt er wieberum auf feine gehörige Stund.

Figure 19-8

des Tages verursachet; die Sonn muss alle Tage um 12 Uhr unter den Meridian sehn, der Sternlauf aber muss alle Tag um einen Grad weiter gehen: und in einem Jahr muss das primum mobile um einmal mehr als die Sonne herumgehen.

5) Im Jahre 1749. Habe ich inventiert, dass bei U. L. Frau Stift der Hahn auf der Uhr krähet, wenn man ihn aufzieht. Eine Wasser-Uhr, auf der sich ein Schiffer in einem Schiffel befindet, und mit einem Angel die Stunden auf den Ziffern weiset, nämlich mit magnetischer Kraft: er fährt um das Ufer herum; wenn man ihn herausnimmt, und wieder hineinwirst, so fährt er Vexirweise herum, endlich aber kommt er wiederum auf seine gehörige Stund.

6) Im Jahre 1750. Einen Kanarienvogel, welcher in seinem Käfig von einem Spreißel zum andern hüpft, und unterschiedliche Stücken zu pfeifen anfängt.

7) Im Jahre 1751. Ein türkisch gekleideter Flauto-Traversist in Mannsgrösse, der die Flauto-Travers wie ein lebend gelernter Mensch bläst, mit Vorschläg und Mantren, und mit dem Fuße den Takt giebt; wenn ich ihn fragte, ob er bald zu blasen anfängt, gab er mir wie ein Mensch zur Antwort, ja! und blies sodann vier Stücke.

8) Im Jahre 1752. Ein Moperhund, der auf einen Prif aus seinem Häusgen herausspaziert, wie ein lebender Hund bellet, und solang fortgeht, bis er endlich Wasser machen muss; wenn er fertig ist, geht er wieder fort: bis ihn endlich die Hauptnotdurst angreist, als dann hockt er nieder auf die hintern 2 Füße, und macht etliche drockne weisse Pölleln von Stopselholz, die man wieder zusamklauben, und dem Hund eingeben muss: dieses mechanische Knuppückgen hat ein grosser Prinz bestellt, für die Kunpkammer.

9) Eine Organistin Cäcilia [saint Cecilia] genannt mit einer schön gezierten Orgel. Diese schlagt mit ihren Finger und Füssen das Pedal so vortreplich, dass der Organist, ein Franziskaner P. Ehrnsogonus genannt, der die Stücke selbst komponiert hat, gesagt: er wär nicht im Stande diese Stücke besser zu schlagen, als es diese von Wachs poussierte Cäcilia gemacht, welche Figur Se. Königliche Hoheit der Prinz Carl in Brüssl, wie auch den türkische gekleideten Flauto-Traversisten bekommen, und gekauft hat. 6) Jin Jahre 1750. Einen Ranarienvogel, welcher in feinem Reig von einem Sprifl gum andern hupft, und unterschiedliche Studgen gu pfeifen anfängt.

7) Im Jahre 1751. Ein turtifch geflet. deter Flauto . Traverfut in Mannsgröße, ber bie Flauto . Travers wie ein lebend gelernter Menfch blakt, mit Borfchläg und Maniren, und mit bem Fuße ben Ladt giebt ; wenn ich ihn fragte, ob er balb in blafen anfängt , gab er mir wie ein Menfch sur Antwort , ja ! und bließ fobann vier Stude.

8) Im Jabre 1752. Ein Moperhund , ber auf einen Diff aus feinem Sausgen herausfpagiert , wie ein lebender hund bellet , und folang fortgebt , bis er endlich Maffer machen muß; werm er fertig ift, geht er wieder fort : bis ibn endlich die Sauptnothdurft angreift, alsdann boctt er nieder auf die hintern 2 Fuße , und macht ets liche brochne weiße Pollelu von Stopfelhols, die man wieder zufamtlauben , und dem Jund eingeben muß : diefes mechanische Annunutichen, bat ein großer Prinz bestellt, für die Annutammer,

9) Eine Organistim Cacilia genannt mit einer schön gezierten Orgl. Diese schlagt mit ihren Finger und Füßen das Pedal so vortrestich, daß der Organist, ein Francistaner P. Chrysogonus genannt, der die Stücke selbst componirr bat, gesagt: er wär nicht im Stande diese Stüde beser zu schlagen, als es diese von Wachs ponsierte Cacilia gemacht, welche Figur Se. Schnigliche Hohheit der Prinz Carl in Brußt, wie auch den türtlich getleideten Flauto. Traversüften befommen, und getauft hat.

10) Jin Jahre 1756. Aus höchster An. befehlung Gr. Churft. Durchl. von Köln habe ich zu Bonn in der neu- erbauten Capuciner-Rirche einen Labernakel verfertiget, an dem sich die Thur felbst eröfner, und in prey Theile wieder verschliteßt : aus diefem Labernackel tommen auf beeden Seiten zwenen Engel auf einem Gewölle mit brinvenden Lergen heraus , und stellen alsdann die Rerzen auf die Seite : indeffen fommt die Monftranze hervor, die sich felbst wehrendem Heraus. tommen mit Stralen beleuchtet : vor dieser sind zween Steren Miederbengen die größte Edefunct bezeuget: obenanf sieht ein Peltfan mit feinen Jungen, der die Jingel langsam bewegt , woden sich die Jungen bewegen.

Figure 19-9

10) Im Jahre 1756. Aus höchster Anbefehlung Sr. Churfl. Durchl. von Kölln habe ich zu Bonn in der neu - erbauten Capuciner-Kirche einen Tabernakel verfertiget, an dem sich die Thür selbst eröffnet, und in zwei Theile wieder verschließt: aus diesem Tabernakel kommen auf beeden Seiten zween Engel auf einem Gewölfe mit brinnenden Kerzen heraus, und stellen alsdann die Kerzen auf die Seite: indessen kommt die Monstranze hervor, die sich selbst wehrendem Herauskommen mit Stralen beleuchtet: vor dieser sind zween Cherubim in Mannsgrösse, diese fallen langsam auf ihre Knie nieder, von denen jeder wehrendem Riederbengen die grösste Ehrfurcht bezeuget: obenauf seht ein Pelikan mit seinen Jungen, der die Flügel langsam bewegt, woben sich die Jungen bewegen.

11) Im Jahre 1761. Eine perpetuierliche Optik; wenn man mit einem Perspektiv hineinsteht, jederzeit eine andere Vorstellung von terminierten Kupfer vorkommt: üben diesen befindet sich eine Schubladen in dieser Schatulle, welche, wenn man sie herauszieht, ein Gartenbeet formiert, und in selben ein merkurialische Springbrunnen sich befindet, der 4 bis 5 Minuten springt: nach diesem darf man die Schubladen nur hineinschieben, und wieder heraus, so springt er wieder wie vor: neben diesem befinden sich zwen andere Schubladen mit etlichen Rumern; tut man diese Rumern in der unteren verändern wie man will, so werden doch in der Obern Schubladen allzeit eben diese Rumern sehn, obenher befinden sich etliche illuminierte Figuren, zieht man oben eine heraus, ist unten die nämliche vor einem Fensterl; steckt man diese oben wieder hinein, und nimmt eine andere heraus, kommt eben diese unten wieder vor, die man von der Obern herausgenommen: diese Schatul ist bei hiesiger Akademie. (Die Einleger ins Lotto könnten manchen Estrate da gewiss machen.)

12) Im Jahre 1762. Ein Lämsetzl, den ich zu Ehren Sr. Churfl. Durchl. Geburtstag gemacht habe: wenn man sich auf diesen fetzt, dass er allzeit ein Stückgen hören lässt, als wenn drei die Flauto-Travers blieben. Kann niemals aufgezohen werden, sondern durch das Riedersitzen zieht es sich selbst wieder auf, soviel als es ein Stück nötig hat; es macht 6 bis 8 Stücke, und auf jedes Riedersitzen ein Stück, man mag hernach sitzen bleiben, oder aufstehen, so macht es doch sein Stuck aus.

13) Im Jahre 1762. Eine Schatulle mit 5 Schubladen: wenn man in jede einen baieris.

11) 3m Jahre 1761. Eine perpetuitliche Optif; wenn man mit einem Perspectio bineins ficht , jederzeit eine andere Borftellung von illes minterten Rupfer portommt : neben biefen brims bet fich eine Cchubladen in Diefer Ochatule , mels che , wenn man fie berauszieht , ein Bartenbeet formiert, und in felben ein merfurialifcher Oprings brunnen fich benndet , ber 4 . bis 5 Minuten fpringt : nach biefem barf man bie Schublaben nur hineinfchieben , und wieber beraus, fo fpringt er wieber wie vor: neben biejem befinden fich groey andere Schubladen mit etlichen Rumern ; thut man biefe Rumern in ber unteren beranbern wie man will , fo werben boch in ber obern Schub. laden allzeit eben dieje Dumern feyn , obenber befinden fich etlich illuminirte Figuren, sieht man oben eine beraus, ift unten bie namliche bor eis nem Fenfterl ; ftedt man biefe oben wieber bins ein , und nimmt eine andere beraus , fommt eben Diefe unten wieder vor , bie man von ber obern berausgenommen : biefe Schatul ift bey biefiger Afademie.

Die Ginleger ins Lotto tonnten manchen Eftrate

ba gewiß machen. 12) Im Jahre 1762. Ein Läinfefi, ben ich ju Ebren Gr. Churfi. Durchl. Geburtstag gemacht habe : wenn man fich auf Diefen fest, baß er allzeit ein Studgen boren laft, als wenn brey Die Flauto, Travers bliefen. Rann niemals aufgejohen werben, fonbern burch bas Dieberfie sen giebt es fich felbit wieder auf, foviel als es ein Stud nothig bat; es macht 6 bis 8 Stu-de , und auf jedes Dieberfigen ein Stud , man mag hernach figen bleiben , ober aufitehen , fo macht es boch fein Stuck aus. 13) Im Jahre 1762. Eine Schatule mit

Eine Schatule mit Schubladen : wenn man in jebe einen balertf. Thaler hineinlegt , und fperrt felbe su, fo ift alles Beld, wenn man wieber bineinficht , verfchwuns ben, und niemand findet baffelbe mieber ; außer inan mußte , ber ben Bortheil nicht weiß, bas gange "Wert gerbrechen , biefe Schatul ift fleiner als ein Truchel , auf welchen man bie Bogel abe richtet.

14) Jui Jahre 1763. Eine Felbichlange aus Sols gebrehet, mit Defing überzohen. Diefe wird mit Bind und eifenen Karbatfchenfuglu ge. aben : tiefes Stud murbe Gr. Churfl. Durchl. ju Rymphenburg ao. 1763. vorgezeigt, welches ausgestedtes Biel gereicht , und burch bas febr bide Brett mit einer Rarbetfchentuget burchge. Diefes Windpud wurde in bas biefchlagen. fige Beughaus orbiniert.

Figure 19-10

Thaler hineinlegt, und sperrt selbe zu, so ist alles Geld, wenn man wieder hineinsieht, verschwunden, und niemand findet dasselbe wieder; außer man müsste, der den Vorteil nicht weiß, das ganze Werk zerbrechen, diese Schatulle ist kleiner als ein Trüchel, auf welchen man die Vögel abrichtet.

14) Im Jahre 1763. Eine Feldschlange aus Holz gedreht, mit Messing überzohen. Diese wird mit Wind und eisenen Kardätschenkugln geladen: diese Stück wurde Sr. Churfl. Durchl. zu Rymphenburg ao. 1763 vorgezeigt, welches über 200 Schritte auf ein jenseits des Wassers ausgestecktes Ziel gereicht, und durch das sehr dicke Brett mit einer Kardetschenkugel durchgeschlagen. Dieses Windstück wurde in das hiesige Zeughaus ordiniert.

#### 19: Four Hectic Years, 1776 to 1779

15) Eine Große Säe und Bau Maschine mit zwei Räder, eine Truhe darauf, in welche das Getreide geschüttet wird, nebenbei obgemalte Truhen mit einem Register versehen ist, wann der Boden gut oder schlecht, dass man viel oder wenig zusamm lassen kann: in der Are befindet sich eine verborgene Walze, die eben wieder ihre verborgenen Einfähle zusammen hält, und auf keinen Pifing mehr, oder weniger fallen kann, darnach das Register gezohen wird, kann man viel oder wenig zusamm lassen. Hinter dieser Truhe gehen zwei aneinanderhängende Egen mit 3 oder 4 Walzen auf spanische Relterart gemacht, die alle ihre Spitze in die Erde hinein stecken, damit der Saame hinein gedruckt wird, oder selbst nachfallet: hinter diesen spanischen Reitern sind 2 oder 3 Gänge ordinäre Egen mit Nägel, wie sonst die gewöhnlichen Egen sind, damit es gleich wird, der Saame unter die Erde kommt, und nicht so viel in die Furche fällt, dass ihn die Vögel auffressen können, und vom Wasser nicht so sehr ertränkt und erstickt wird, sondern alles mit Rutzen und in Ordnung aufgehen kann.

16) Ein Gaukler, der von 12 Staffeln herunter gaukelt, und sodann auf dem Boden stehen bleibt: ist mit Merkur inventiert.

17) Ein Wagen, der von sich selbst geht, in dessen Kraften aber ein Mann verborgen sehn muss; wie dieser Mann in dem Kraften geht, eben so geht der Wagen, lauft er, lauft der Wagen ebenfalls.

Zeither, weiters folgende Stücke.

18) Ein Schreiber, welcher, wenn man ihm einen Namen angibt, den man will, die Feder eindünkt, selbe ausschwingt, und den Namen

15) Eine große Cae und Bau . Dafchine mit gwey Maber , eine Trube barauf , in welche bas Getreib geschuttet wird, nebenben obgemeb te Truben mit einem Regifter verfeben ift, wann ber Boben gut ober fchlecht , baß man viel ober wenig jufammlaffen fann : in ber Ure befindet fich eine verborgene Dalje , bie eben wieder ihre perborgenen Einfahle gufammen balt , und auf teinen Pifing mehr , oder weniger fallen tann, barnach bas Regifter gejoben wird , tann man Diel ober wenig jufamm laffen. Sinter Diefer Trube geben gwey aneinanderhangende Egen mit 3. ober 4 2Balgen auf fpanifche Relterart gemacht, Die alle ihre Opige in Die Erbe binein fteden, bannit ber Caame hinein gebrudt wird , ober felbft nachfallet : hinter diefen fpanifchen Reitern find 2. ober 3 Gange orbinaire Egen mit Magel, wie fonft bie gewöhnblichen Egen find, bamit es gleich wird , ber Gaame unter bie Erbe fommt, und nicht fo viel in die Furche fallt, bag ihn bie Bibgel auffreffen tonnen , und vom 2Daffer nicht fo febr ertrantt und erflictt wird, fondern alles unt Rugen und in Dronung aufgeben fann.

16) Ein Gaufler, ber von 12 Staffeln berunter gautelt , und fobann auf dem Boden fteben bleibt : ift mit Mertur inventiert.

17) Ein Wagen, ber von fich felbit gebt, in beffen Kaften aber ein Mann verborgen feyn nuf; wie diefer Mann in bem Kaften gebt, eben fo gebt ber Bagen, lauft er, lauft ber Wagen ebenfalls.

Seither , weiters folgenbe Stude.

18) Ein Schreiber, welcher, wenn man ihm einen Ramen angibt, ben man will, die Feber eindunkt, felbe ausschwingt, und den Ramen also schreibt. Der ihm aber die Hand führen muß, diesen sieht man nicht, und ist weit von der Figur entfernet, boch muß dieser verborgene Mann den Ramen horen, ben man der Statue angibt. Reben dieser Figur sigt ein Hundgen, welches, wem man ihm den Efet zeigt, eben wie ein fleines lebendes hundarn beller.

nes lebendes hündgen bellet. 19) Ein Wafferwert, auf Gr. Churft. Durchteucht Ratnensfeste, fo barch einen Rieb 6 verschiedene Oprünge macht, neben diefen Gr. Churft. Durcht. Ratne M. L. Ein Luft. Mafferwert, welches unt 60 Maaf Baffer, und der übrige Raum mit Luft angefüllt ist, viele Stunden fpringt, bergleichen eines hr. Graf Leoni von mir bat. Item eine Danbe, wenn mans aufgezogen bat, ist fir aus ber hand, und ackerlang weit gestogen.

#### Figure 19-11

also Schreibt. Der ihm aber die Hand führen muss, diesen sieht man nicht, und ist weit von der Figur entfernet, doch muss dieser verborgene Mann den Namen hören, den man der Statue angibt. Neben dieser Figur sitzt ein Hündgen, welches, wenn man ihm den Esel zeigt, eben wie ein kleines lebendes Hündgen bellet.

19) Ein Wasserwerk, auf Sr. Churfl. Durchleucht Namensfeste, so durch einen Reib 6 verschiedene Sprünge macht, neben diesen Sr. Churfl. Durchl. Name M. I. Ein Luft-Wasserwerk, welches mit 60 Maaß Wasser, und der übrige Raum mit Luft angefüllt ist, viele Stunden springt, der gleichen eines Hr. Graf Leoni von mir hat. Item eine Daube, wenn mans aufgezogen hat, ist sie aus der Hand, und ackerlang weit geflogen. 20) Einen Maller, der die hohen Fürstenpersonen mallt, und mit seiner Magnetischen Kunst vorstellt.

21) Einer Mannsperson, welche durch die Krankheit die ganze Rase vom Gesichte weckgefressen worden, dass selbe nur mit harter Mühe essen und trinken, keineswegs aber reden konnte, habe eine andere Rase gemacht, wodurch dieselbe nicht nur allein zur vollkommenen Sprache gelanget, sondern auch im Essen und Trinken nicht die mindeste Hindernis verspüret hat.

22) Uhren, die keine Auferziehung vonnöten, sondern sich selbst aufziehen.

23) Item hab ich einer Militär-Person der, der dicke Schenkel zur Hälfte abgenommen werden müsste, einen andern gemacht, dass er mit meiner ihm angebrachten Maschine, wie andere Männer wieder gehen konnte, ohne sonderbare Kenntnis, das der andere Fuß nur Holz und gemachtes Gelenke am Knie sehe.

24) Ein Schießstadt ohne Uhrwerk, sondern alles durch verborgene Luft getrieben wird. Erstens kommt ein Jäger mit der Flinte aus seiner Hütte heraus, und schiest auf die Scheibe, nach diesem folgt der Zieler, ist es schwarz geschossen, das Ziel getroffen auf der Scheibe, bückt er sich nieder, und zeigt den Hintern her, und geht wieder fort. Nachdem zeigt sich auf einen Zug ein ganzer Wald, aus welchem ein Hirsch springt, auf den der Jäger schießt, dass er samt dem Pfeil in die Grube fällt, und zwei Hunde an selben hangen, die ein anderer Jäger beim Halsband nimmt, und zurückzieht, bis der Luft ausgegangen.

20) Einen Maller , ber bie boben Furftenperjonen mallt, und mit feiner Dagnetifchen Runft porftellt.

21) Einer Mannsperfon , welche burch bie Rrantheit bie gange Dafe vom Befichte wedge. freffen worben , baß felbe nur mit barter Muhr effen und trinken , teineswegs aber reben konnte, habe eine andere Rafe gemacht , woburch biefelbe nicht nur allein jur vollfommenen Oprache gelanget , fondern auch im Effen und Erinten nicht. Die mindefte Sinderniß verspubret bat.

22) Uhren , bie feine Huferziehung vonnos then , fondern fich felbit aufziehen.

23) Item hab ich einer Militair-Perfon . ber,ber bide Schentel jur Selfte abgenommen werben mußte , einen andern geinacht , baß er mit meiner ihm angebrachten Machine , wie andere Manner wieder geben tonnte , ohne fonderbare Renntnif , daß ber andere Jug nur Sol; und geutachtes Gelente am Rnte feye.

24) Eine Schiefftabt ohne Uhrmert, fonbern alles durch verborgene Luft getrieben wird. Er-ftens tommt ein Idger mit der Flinte aus fei-ner hutte heraus , und fchieft auf die Scheibe , nach diefem folgt der Bieler, ift es schwarz ge-schoffen , das Ziehl getrofen auf der Scheibe, budt er sich nieder, und zeigt den Hintern ber, Dachdem jeigt fich auf und gebt wieder fort. einen Bug ein ganger Balb , aus welchem ein Surfch fpringt , auf ben ber Jager fchieft , bag er fammt bein Pfeil in die Grube fallt , und zwey hunde an felben hangen , bie ein anderer Jager beym Saleband nimuit, und jurudgiebt, bis ber Luft ausgegangen.

25) Eine Figur , welche einen Schuhe boch gewefen, und mit electrifcher Lift verfertiget, welche in einer Spand eine Gloden , in ber anbern einen Sammer bat : man muß 4 ober 5 Schritte pon biefer entfernt fteben , und bie fleine Retten pon bicfer Figne halten , und von felber begeh, ren, wie viel es ichlagen folle, fo wird fie es thun. 26) Ein Rlavier mit Pfeifen , in welchem ber Bind felbft burch bas Schlagen in bie Pfei-

fen tommt , und ihre orbentliche Lone gibt, und man fortichlagen tann, fo lang man will,

27) Eine Gad , ober Lafchen . Mafchin , miber bie Diebe , fo ben Leuten in Die Cade greifen , burch welche Mafchine fich diefe Diebe felhit fangen : ba fie aber ansreisen wollen, die Sand jamerlich jurichten, wann fie fich nicht auss lefen laffen : biefes haben von mir felbit fchon biele erfahren, und ich habe es auch vor etlich Jah-ren ben hofe producieren muffen.

Figure 19-12

25) Eine Figur, welche einen Schuhe hoch gewesen,

und mit elektrischer Lift verfertiget, welche in einer Hand eine Glocken, in der andern einen Hammer hat: man muss 4 oder 5 Schritte von dieser entfernt stehen, und die kleine Ketten von dieser Figur halten, und von selber begehren, wie viel es schlagen solle, so wird sie es tun.

26) Ein Klavier mit Pfeifen, in welchem der Wind selbst durch das Schlagen in die Pfeifen kommt, und ihre ordentliche Töne gibt, und man fortschlagen kann, so lang man will.

27) Eine Sack, oder Taschen Maschine, wider die Diebe, so den Leuten in die Säcke greifen, durch welche Maschine sich diese Diebe selbst fangen: da sie aber ausreißen wollen, die Hand jämmerlich zurichten, wann sie sich nicht auslesen lassen: dieses haben von mir selbst schon viele erfahren, und ich habe es auch vor etliche Jahren bei Hofe produzieren müssen.

### 19: Four Hectic Years, 1776 to 1779

28) Einen Hut, den man unter dem Arm tragen muss, und wenn es regnet, statt eines Regendaches brauchen kann.

29) Dermalen arbeite ich an einer Maschine, mittels welcher ein ganzes Moos ohne menschliche Hilfe ausgetrocknet, und das Wasser abgeführte werden kann. Wenn diese zu Stande kommt, und für tauglich befunden wird: so verhoffe ich, dem Vaterlande in Ansehung des Ackerbaues und der Kultur ersprießliche Dienste zu leisten. 28) Einen hut, ben man unter bein Urm tragen muß, und wenn es regnet , fatt eines Regenbaches brauchen tann.

29) Dermaleu arbeite ich an einer Dafchine, mittels welcher ein ganges Moof ohne menfchlicher Stilfe ausgetrochnet , und bas Maffer ab. geführet werben fann. Wenn biefe ju Stande Bunnt, und für tauglich befunden wird : fo verhoffe ich , dem Baterlande in Anfehung des Alderbaues und der Eultur erfpriefliche Dienfte ju leiften.

Figure 9-13

### 19.3: The Prince de Conti

The 1778 report to the Paris Academy, Figure 7-6, page 60, includes the interesting statement:

This watch is not absolutely new. The late Prince de Conti, whom one knows was interested in watchmaking, had one of this kind, so we have been assured.

As I have noted, the Prince de Conti is Louis François de Bourbon, born 13 August 1717, died 2 August 1776. That is, the Prince may have had a self-winding watch some time before August 1776.

So, from whom did he get it?

There are three possibilities:

- (a) Tlustos: But I have shown that Tlustos and Thustas were probably one and the same person and the invention was a fantasy.
- (b) Perrelet: It would seem that, by about the middle of 1776, Perrelet was the only person who had made a successful self-winding watch. And so we must conclude that the Prince de Conti's watch probably came from Perrelet.
- (c) Gallmayr: It is very unlikely that Gallmayr could have made a self-winding watch, but he might have sold a watch made by Perrelet to the Prince.

This assumes that the Prince had such a watch, but this may not be true. Leroy & Defouchy had not seen it and simply report a vague, third-hand statement that someone said he has one.

But one piece of evidence appears to contradict this. On 8 April 1777 the Prince de Conti's effects were sold (Remy, 1777) and pages 396 to 403 list the clocks and watches. There are 19 clocks, 11 gold watches and one silver watch, but none of the watches are self-winding. It could be argued that there was a self-winding watch and a member of the family retained it as a keepsake. But other watches in the sale were far more interesting, both for their appearance and their makers, and it does not seem credible that these would have been passed over and a less notable watch chosen.

It is interesting to compare this sale with the sale of the effects of Duc Charles de Lorraine (Bruxelles, 1781) only four years later. That catalogue (pages 31-34) lists over 100 clocks

and 52 watches, of which two are self-winding. (Given the link to Sarton, these were probably rotor watches.) It is apparent that the Duc Charles de Lorraine was a collector, but the Prince de Conti was not.

So I think it is somewhat more likely that de Conti never owned a self-winding watch and the third-hand report was wrong.

### 19.4: Breguet and the Barrel Remontoir Watch

Breguet himself said that he "perfected" the self-winding watch about 1780 (Section 9.2, page 104), a date confirmed by his grandson in 1832 (Salomons, 1921, page 72; Chapuis & Jaquet, 1952, page 67; Chapuis & Jaquet, 1956, page 72).

However, Emmanuel Breguet (1997, page 36) states:

In a first survey of his inventions, drawn up in 1796, Breguet dated the start of his studies and 'meditations' on the subject [of perpetual watches] back to about 1771 ... taking credit merely for the invention of a system that was reliable and effective: an oscillating weight 'à secousses' [with shakes or with jerks] ... In the absence of any documentation, it is impossible to date this invention precisely. 1778? 1779? Or perhaps as early as 1775?

Emmanuel Breguet (2013) has confirmed the date 1771, noting that in the survey of inventions Breguet speaks about the result of "25 years of meditation".

Backdating the invention only to 1775 or later, four or more years after Breguet's date is interesting.

Relevant to this is Breguet's circumstances. In 1775, being newly married and having just set up in business (Section 9-1, page 103), his main concern must have been putting food on the table for his wife and sister. In addition, although he may have been introduced to the Court earlier, without a reputation and without a wealthy clientele he would not find a market for the idiosyncratic and very expensive watches which were to become his hallmark. And so we can expect that during the early years Breguet would have depended on selling ordinary watches, to give him the income and time to start developing his style. Which means that at least some of the ordinary verge watches that are signed *Breguet* a *Paris* probably came from his shop. Such watches are generally ignored by Breguet's biographers and are usually considered fakes, but Chapuis & Jaquet (1952, page 68; 1956, page 73-74) note that "Breguet's earliest watches were fitted with [the verge] escapement". Also, the study of Breguet's watches begins about 1780 and earlier watches, if any, are ignored.

There are two consequences. First, the self-winding watches of 1780 were the first, successful complicated watches made by Breguet. It is these watches that caused royalty and the rich to become interested in him, and they formed the basis for his later work. This is probably the reason why Breguet stated that his work on self-winding watches dated from about 1780 and not 1771. Second, it is likely that before 1780 all his watches were simple (although including some repeaters) and used the verge escapement. That is, at that time Breguet had little or no knowledge and experience with cylinder, lever and other escapements.

### 19: Four Hectic Years, 1776 to 1779

The barrel remontoir mechanism, described in Section 9.3 (page 105), is relevant to this view of Breguet's early work.

Because the mechanism is very complex and extremely sophisticated, it is unlikely that a completely unknown person could have designed this watch. To do so, he would have to be a master whose creativity would be on a par with that of Abraham Louis Breguet, and it is very unlikely that someone with such skills would be completely forgotten. So it is reasonable to attribute these watches to Breguet.

But, unless Breguet was a masochist he would not have developed this design if he already had experience with the cylinder and other escapements, and going barrels. There can be no doubt that he would not have used the verge escapement and he would not have created a beautiful, very expensive dinosaur.

However, by about 1780 Breguet was making self-winding watches using a far simpler mechanism based on an ordinary going barrel coupled with a cylinder escapement, effectively identical to that described in Recordon's patent (Section 8.2, page 87). In these circumstances, we can be sure that these barrel remontoir movements were made some time before 1780.

But why did Abraham Louis Breguet, as Emmanuel Breguet (1997, page 36) states, start thinking of self-winding watches about 1771? Was he interested in the myth of perpetual motion? Or did he see a report at least two years earlier than any document we know about? Or did the idea just materialise from nowhere? Or was his memory faulty in 1796?

That he did nothing from 1771 to 1775 is not surprising. During this time he worked for someone else and he would not have had the opportunity to do anything, even if he had thought of a practical design. And even when he set up in business, in 1775, he probably did nothing. Although it might be reasonable to date the barrel remontoir watch to 1775 we must ask: If that is the case, what did he do for the next four or five years? Although very complex and very expensive to make, the barrel remontoir mechanism works, and perhaps there should be more of them in existence today if he had several years in which to make them? So it is likely that he "meditated" for a while and the forgot about the idea.

Until late 1776 or early 1777, because at this time it very likely that Breguet heard about Perrelet's success. Perhaps the Prince de Conti did have a self-winding watch and showed it to Breguet?

But again, we can be sure he did not examine a watch made by Perrelet; if he had, he would have used a going barrel from the start. But knowing of an a secousse watch with a weight would have rekindled his interest and provided the basis on which he could design and make a self-winding watch himself.

In these circumstances it is most likely that the barrel remontoir watches were designed and made about 1777, just before he learnt of the much superior design using a going barrel with a cylinder or virgule escapement.

Of course, it can be argued that Breguet heard of the reports referring to Tlustos (Section 4.2, page 20). But this would backdate the Barrel remontoir design and that, as I have indicated, is unlikely.

### **19.5: Hubert Sarton**

At about the same time, but quite independently, Hubert Sarton designed the rotor watch (Chapter 17, page 183).

Dating this design is easier. The earliest report is the July 1778 advertisement (Figure 7-2, page 56) and, allowing enough time to design the mechanism and make several watches, we can reasonably date this development to 1777.

It is likely that Sarton's involvement parallels that of Breguet. Like Breguet, Sarton probably heard of Perrelet's success and, being a very creative person, he also set himself the task of designing a self-winding watch. Like Breguet, but because he was primarily a clock maker, he used the escapement he was familiar with, the verge escapement. And like Breguet, he had to devise a way to overcome the problem of decoupling. But at this point, the watchmaker and the clock maker took two different approaches.

Breguet's design is the product of a creative genius. Sarton's design has an elegant simplicity. But neither design had a future, both being overtaken by the side-weight mechanism with a going barrel.

One important question remains: Why did Sarton send a watch to the Paris Académie Royale des Sciences in December 1778, more than a year after he had designed it, and nearly six months after he started selling them? Why didn't he send it to the Imperial and Royal Academy of Brussels?

The answer is probably the obvious explanation. Near the end of 1778, Sarton heard of or saw a self-winding watch made by Breguet. And so he decided to make his design known in Paris, not for financial gain, but simply to show what he had done.

### 19.6: Recordon, Perrelet and Breguet

It has not been possible to examine earlier events by considering each person in isolation. And it is not surprising that we must consider Perrelet, Recordon and Breguet together.

The role of Louis Recordon in this history is explained by the letter in the *Nouveau Journal Helvétique* dated September 1 1780 (Figure 8-21, page 99). Unfortunately, this letter is ambiguous because of the punctuation and the use of the word "he" to refer to two people, Recordon and the master he worked with. However, it is not difficult to clarify the meaning:

It has been nearly two years since ...

That is, the writer is referring to events that occurred about October or November 1778.

... a young man, working in watchmaking with one of our best Masters ...

That is, Recordon was working with a watchmaker in the Principality of Neuchâtel.

... who ... arrived, through research, at the [self-winding] mechanism which makes the merit of this work.

This clearly refers to the master and not Recordon and, because it implies the inventor, the master was probably Abram Louys Perrelet. In addition, the statement of Jeanneret and Bonhôte (page 41), that Recordon bought self-winding watches from Perrelet, supports this interpretation.

#### 19: Four Hectic Years, 1776 to 1779

This young man ... found the means to remove the secret and withdrew himself to London, where he currently works.

The writer is inferring that Recordon stole the design, but this is unlikely. There would have been no reason for Perrelet not to freely give the design to Recordon.

When he left our mountains, the invention was still in its cradle; he consequently improved it so much ...

The first "he" refers to Recordon. But whether Recordon or Perrelet improved the design is not clear. Recordon's patent suggests that he did not improve the design and so it is tempting to conclude that the writer is referring to Perrelet. But either way the sentence is dubious. Certainly by the end of 1778, Perrelet (and possibly others) had been making side-weight watches for about three years, and the design was not "in its cradle".

We may assume that Recordon left Geneva not long before these events, with the intention of going to London. So we must ask: Why did he stay in Le Locle and work there? There are two possible explanations:

- (a) Recordon was only 22 years old and it is likely that he had very little money. In which case, he may have worked to pay for his trip, stopping in different places to see if he could sell his skills. So it may have been accidental, and very good luck, that he found employment with Perrelet and could see self-winding watches.
- (b) While in Geneva, Recordon heard of the self-winding watches being made in Le Locle, and he deliberately went there to find out about them.

Of course, both explanations might be true in part.

It is likely that Recordon had very little money. If he had plenty of money then he would not have needed to work for Perrelet. And, when he arrived in London in late 1778 or early 1779, he would have manufactured self-winding watches himself, instead of getting Spencer & Perkins to make them on his behalf.

Also, lack of money could explain the delay in applying for a patent. At the time, taking out a patent cost a very large amount of money. Earnshaw (1808, pages 4-10) explains why Thomas Wright took out the patent for his spring-detent chronometer escapement. Expressed simply, it cost £100 to take out the patent and Earnshaw could not afford it. So Wright paid for the patent (and put it in his own name!) on condition that each watch made was stamped Wright's Patent and he was paid £1.

As we have no indication that the young Louis Recordon was well off, he may have made a similar sort of arrangement with Spencer & Perkins, granting them the right to make watches to his specification.

In which case, it is unlikely that Recordon could afford to buy self-winding watches from Perrelet (assuming he had any to sell), and he probably took drawings with him to London. This is supported by the statement that he "found the means to remove the secret". It is not sensible to suggest that he stole two watches. Recordon next went to Paris.

According to Chapuis & Jaquet (Section 8.1, page 87), Breguet and Recordon knew each other as early as 1775, although it is more likely that the 28 years old Breguet had a relationship with the family and not the 19 years old Louis in particular. But it is to be expected that at the end of 1778 Louis continued his journey, arrived in Paris, and visited Breguet. It is even possible that he worked with Breguet for a while, to help pay for the rest of his journey.

As Chapuis & Jaquet (1952, page 131; 1956, page 140) put it:

... it was due to Recordon that Breguet's attention was drawn to Perrelet's watches, which he admired and improved upon by adopting a more perfected system of pedometer winding. ... Breguet himself, as he never denied, was inspired by one or several earlier systems of self-winding and certainly by Perrelet's invention.

As noted in Chapter 8 (page 87) Edward Brown stated that Recordon acted as Breguet's agent from 1780.

At the time Breguet had nothing to sell, because he had not yet started making notable watches. And Recordon was not established in London and would have to create a business and contacts from scratch.

So why did Breguet make a 23 or 24 years old person his agent in London?

The most likely explanation is that each person had something to offer the other. Recordon offered Breguet the design of a self-winding watch that was vastly superior to his barrel remontoir system. And in exchange, Breguet offered Recordon the exclusive rights to sell his watches. So they struck a mutually beneficial deal.

In addition, I believe Breguet gave Recordon another design, the verge-fusee design that appears in Recordon's patent. There is no evidence that Recordon was a creative person, and he probably was not interested in watch making. Rather he was a business man aiming to establish a profitable shop in London. This is supported by the fact that, except for his patent and the watches made by Spencer & Perkins, he disappeared from view. Certainly the most important part of his patent was (without much doubt) given to him by Perrelet. But we must note that the patent also included two other mechanisms (Section 8.2, page 87). Whether he invented these or was given them by Breguet or someone else is not clear. Indeed, it is possible that Breguet asked Recordon to take out a patent in order to protect Breguet's, and not Recordon's market.

Whether this is correct or not, one consequence cannot be denied. Breguet, realising the advantages of the side-weight design with a going barrel, immediately gave up the barrel remontoir design and started developing his side-weight mechanism.

These events probably happened at the beginning of 1779. Of course it would take some time for Breguet to design and manufacture watches for the London market, probably until late 1780. So Recordon astutely filled the gap. When he arrived in London he made a temporary arrangement with Spencer & Perkins to make self-winding watches to "his" design while he was waiting for Breguet to send him watches. And this contract would have been terminated when Breguet became his supplier.

### **19.7: Forrer**

Forrer is even more mysterious than Tlustos and Thustas. We do not know his given name, but he also lived in Vienna. We do not know what kind of mechanism he used, and we do not know when he made self-winding watches. Meusel's report (Figure 4-10, page 30) is ambiguous, stating:

But I can tell you nevertheless, that here there are watches of this kind that are still working after three years, ...

Does this mean that Forrer started making self-winding watches in 1777? Or does it mean that other people had been making them and Forrer joined in about 1780?

The 1777 date is possible. Forrer, like Breguet and Sarton, could have heard of Perrelet's success and designed a watch himself, based on what he had heard.

Mundschau (2012-2013) notes that in 1779 (Figure 4-9, page 28) Gallmayr stated:

But now, by matter of his engraved documentation every approach is possible. ... one may by the post or otherwise send 2 florins and 24 crowns to the house of Mr Gallmayr: after which the inventor will provide the promised instructions, and therefore he gives his guarantee.

And he believes that:

The old, blind and poor Gallmayr tried to sell a paper copying the plans of Forrer. The text in the Münchner Intelligenzblatt corresponds to the functions we know from Forrer. And Gallmayr, the villain, tried to sell his knowledge!

This is credible, because it is likely that Gallmayr did not make self-winding watches. However, Gallmayer could have copied the design of someone else.

### 19.8: The Mystery of the Center-Weight Watch

Forrer is the first, and least important of two mysteries.

With regard to the center-weight design (Chapter 11, page 123):

We do not know *who* designed the mechanism.

We do not know *when* the mechanism was designed.

And we do not know who *made* the existing watches, remembering that the designer and makers could be different people.

It is sensible to draw one conclusion: It is very likely that the center-weight mechanism was derived from the rotor and side-weight designs. Someone who had examined both rotor and side-weight watches realised that a better design could be created by using the best features of both:

- (a) A weight supported by an equilibrium spring winding a going barrel.
- (b) A weight mounted in the center of the movement, and so having a much larger motion (about 120° rather than only about 40°), coupled with bidirectional winding.

If this is correct, then the center-weight design probably dates from after the middle of 1778, but how much later is unknown. Because I believe the development of the selfwinding watch occurred in a short period of time, I think this design was created before the end of 1779. But this is admittedly a guess.

It is tempting to suggest that Perrelet created this design. It is possible that someone (Philipe DuBois?) asked Perrelet to make some rotor watches to Sarton's design. And, having already made side-weight watches, he would have been in the position to create center-weight watches.

But there is no evidence, and this is pure speculation. Other people (including, Perret-Jeanneret, Meuron and Sarton) could be responsible for this design.





# **20: Postscript**

## **20.1: From Innovation to Manufacture**

It seems that by the end of 1779 all five known designs of self-winding watches had been developed.

Two obvious designs are missing:

- (a) There are no early rotor watches with going barrels, and the earliest reference to this design appears to be the 1893 patent of Coviot (see Appendix 4, page 263). However, Sarton's watch did not have a future. Its description was hidden in the minutes of the Paris Académie Royale des Sciences, not to be read for about 178 years. And very few of these watches were made.
- (b) There are no center-weight watches with fusees. But if this design was derived from the other mechanisms, why would anyone bother creating an unsatisfactory variant?

And so it is not surprising that innovation stopped after these five mechanisms had been created.

At this point the focus changed from innovation to manufacture. Of course the boundary is blurred, but 1780 is a sensible date. By the beginning of that year:

- (a) Several Swiss people had started making side-weight mechanisms.
- (b) Breguet had begun making his version of the side-weight watch.
- (c) And Recordon had arranged for Spencer & Perkins to make these watches in England.

By this date Breguet's barrel remontoir and Sarton's rotor design had passed into history. And, for reasons that I do not understand, the center-weight watch had appeared, only to be ignored.

Just one design, the side-weight with going barrel, remained. And it dominated from 1780 to the advent of the wrist watch. If *dominated* is the right word. At no time were large numbers of these watches made. They were always a minor part of watch making supplying a few wealthy people intrigued by the idea of an automatic watch.

### **20.2: The Perrelet Myth**

The analysis and interpretation of evidence given in this book has one important feature.

As I have suggested, interpreting evidence can be viewed as the problem of fitting together an incomplete, ambiguous jigsaw puzzle. The history I have presented here has created a coherent picture in which all the pieces fit together: The events, their dates and the people all relate to each other in a credible, satisfying manner.

#### 20: Postscript

However, this book is definitely not the last word on the subject:

- (a) Other interpretations, other pictures may be possible. Indeed, some people may passionately desire a different view.
- (b) New evidence may be found that could agree with or contradict my interpretation of events.
- (c) And new books, new tertiary sources, will be written that make some mention of self-winding watches. Some of these will continue to blindly repeat the errors of earlier authors, and some will provide a more realistic view.

But in an ideal world there should be one change. Having presented a rational history here, it should not be possible for people to just state an opinion, a belief. From now on they should justify their views and explain why the evidence supports their version of history as well or better than mine.

The creation of a myth is a simple process.

One or two people, regarded as authorities, reach an incorrect conclusion. Perhaps this is because they did not have access to sufficient evidence. Perhaps it is because they express their beliefs without adequate analysis. Or, as in this history, perhaps it is the result of deliberate fabrication.

Then other writers copy these sources, repeating these conclusions as though they are facts.

And a myth is born. It exists because readers make a fundamental mistake. They assume that if a statement is repeated often enough then it must be true, and frequency replaces logic.

The Perrelet myth is a good example. In 1952 Chapuis & Jaquet made an *almost certain* statement based on a fallacy. And since then many writers have repeated this statement as though it was a fact. But almost no one, including Sabrier, bothered to check the validity of the original statement and reassess the evidence. And so a myth was created, the myth that Perrelet invented the rotor watch.


One of the fascinating aspects of this myth is its complete dominance; nearly every writer who mentions self-winding watches comments on the Perrelet myth and nothing else. Even more surprising is that the "expert" books on the subject (by Chapuis & Jaquet and Sabrier) are also satisfied with this one myth and fail to study the other designs and people adequately. Indeed, the book you are reading is the first attempt to create a coherent history.

Unfortunately, I expect many people will ignore my views.

Like most myths, the Perrelet myth will endure. People writing general books on watches and watch making will continue to rely on "experts" and other books for their information, and the overwhelming majority of these sources repeat the Perrelet myth. And so it will be reproduced time and time again.

But at least the discerning reader now has an alternative view.






# Appendix 1: Documentation

# A1.1: Map of the Main Locations



Figure A1-1



### A1.2: References

Abeler, J, 2010, Meister der Uhrmacherkunst, Wuppertal: J Abeler.

- Academy of Sciences, 1778, *Procès-verbaux Académie royale des sciences*, volume 97, 1778. (Available from http://gallica.bnf.fr/ark:/12148/bpt6k55773b.r=Procès-verbaux+ Académie+royale+des+sciences.langEN)
- Aghib, Edward, 1972, "Hubert Sarton of Liège", Antiquarian Horology, December 1972, pages 42-54.
- Andrié, J.-F.-D., 1859, *Lectures pour les Enfants de Six a Douze Ans*, Cinquième édition, Neuchatel: L. Meyer & Comp.
- ANNO, 2013, Austrian newspapers online, http://anno.onb.ac.at/ (site accessed July 2013).
- Antiquorum, 1993, L'Art de l'Horlogerie en France du XVIe au XXe Siècle, Switzerland: Antiquorum.
- Antiquorum, 2001, Art of Breguet, Switzerland: Antiquorum.
- Antiquorum, 2007, Important Collectors' Wristwatches, Pocket Watches, Clocks & Horological Tools, Saturday 12 & Sunday 13 May 2007, Geneva: Antiquorum Auctioneers.
- Bachelin, A., 1888, L'Horlogerie Neuchateloise, Neuchatel: Attinger Frères.
- Bavarica, 2013, http://bavarica.digitale-sammlungen.de/ (site accessed June 2013).
- Berthoud, Ferdinand, 1802, *Histoire de la Mesure du Temps par les Horloges*, Paris: Imprimerie de la Republique.
- Berthoud, Ferdinand and Auch, Jacob, 2007, *How to Make a Verge Watch*, Australia: Richard Watkins.
- Bouillon, 1777, Supplément pour les Journaux Politiques ou Gazettes des Gazettes, Juillet, Août & Septembre 1777, A. Bouillon.
- Bourdin, Jean-Paul, 2012. Fabricants et Horlogers Loclois, Marques et Branches Annexes, Le Locle: Editions G d'Encre.
- Breguet, C, ca 1964, A.L. Breguet horologer, England: E.L. Lee.
- Breguet, Emmanuel, 1997, Breguet, Watchmakers Since 1775, Paris: Alain de Gourcuff.
- Breguet, Emmanuel, 2013, Private communications.
- Britten, F. J., 1922, Old Clocks and Watches & Their Makers, fifth edition, London: E. & F. N. Spon.
- Bruxelles, 1777, *L'Esprit des Journaux*, Tome I, Janvier 1777, Bruxelles: Imprimerie du Journal. (This book is identical to Paris, 1777.)
- Bruxelles, 1781, Catalogue des Effets Précieux de Feue Son Altesse Royale le Duc Charles de Lorraine et de Bar, Bruxelles: J. L. de Boubers.

- Busch, Gabriel Christoph Benjamin, 1821, *Handbook der Erfindungen*, volume 11, Eisenach: Johann Friedrich Bärecke.
- Camerer Cuss, Terence, 2009, *The English Watch*, 1585-1970, England: Antique Collectors' Club.
- Camus, C.E.L. and Hawkins, J.I., 1837, A Treatise on the Teeth of Wheels, London: J. Hodson, J. Weale & G. Herbert.
- Casalonga, Jean-Jerome, 2013, Brevets montres à sonnerie, France: Origami.
- Cassis, Youssef; Cottrell, Philip L., 2009, *The World of Private Banking*, USA: Ashgate Publishing.
- Chapuis, A, 1942, A Travers les Collections d'Horlogerie, Gens et Choses, Neuchatel: La Baconnière.
- Chapuis, A, 1957, *DuBois 1785, Histoire de la Plus Ancienne Fabrique Suisse d'Horlogerie*, Le Locle: Ph. DuBois & Fils.
- Chapuis, A and Jaquet, E, 1952: La Montre Automatique Ancienne, un Siècle et Demi d'Histoire 1770-1931, Neuchatel: Editions du Griffon.
- Chapuis, A and Jaquet, E, 1956: *The History of the Self-winding Watch 1770-1931*, London: B. T. Batsford.
- Clerc, Caroline Junier et al, 1993, L'Orfevrerie Neuchateloise du XVIIe au XXe Siecle, Neuchatel: Musee d'art et d'histoire de Neuchatel
- Crott, Dr., 2011, Auktion 84, November 2011, Manheim: Dr. Crott.
- Daniels, George, 1975, The Art of Breguet, London: Sotheby Parke Bernet.
- Daniels, George and Markarian, O, 1980, Watches and Clocks of the Sir David Salomons Collection, London: Sotheby.
- David, Jacques, 1992, Rapport a la Société Intercontonale des Industries du Jura sur la Fabrication de l'Horlogerie aux Etats-Unis, 1876, Saint-Imier: Longines Francillon SA.
- David, Jacques, 2003, American and Swiss Watchmaking in 1876, Australia: Richard Watkins. (Translation of the above.)
- Delvenne, Père, 1829, *Biographie du Royaume des Pays-Bas, Ancienne et Moderne*, Volume 2, Liège: J. Desoer.
- DHS, 2012, "Perrelet, Louis Frédéric", *Dictionnaire Historique de la Suisse*, http://www. hls-dhs-dss.ch/textes/f/F46265.php (site accessed 2012).
- DuBois, Philipe, 1758-1824, unpublished account books and inventories.
- Dubois, Pierre, 1849, *Histoire de l'Horlogerie depuis son Origine jusqu'a nos jours*, Paris: Administration du Moyen Age et la Renaissance.
- Earnshaw, Thomas, 1808, Longitude, an Appeal to the Public Stating Mr Thomas Earnshaw's Claim to the Original Invention of Improvements in his Timekeepers, London: Thomas Earnshaw.

#### Appendix 1: Documentation

- Encyclopédie Méthodique, 1784, Encyclopédie Méthodique, Arts et Métiers Mécaniques, volume 3, Paris: Panckoucke, Liége: Plomteux.
- Flores, Joseph, 1993, "Une page importante ajoutée à l'histoire de la montre automatique", *Horlogerie Ancienne*, N° 33, pages 109-131.
- Flores, Joseph, 1995, "A Very Important Chapter Added to the History of the Self-winding Watch", *Antiquarian Horology*, Autumn 1995, pages 214-229.
- Flores, Joseph, 2000, "Une Huit Jours à Fusee Renversée de Dieudonné Sarton à Liège", Horlogerie Ancienne, N° 47, pages 27-39.
- Flores, Joseph, 2003, "Un brevet significatif", Horlogerie Ancienne, N° 54, pages 49-78.
- Flores, Joseph, 2008, "La Maison Ph. Dubois et Fils SA du Locle, Suisse et Ses Archives", Horlogerie Ancienne, N° 63, pages 47-60.
- Flores, Joseph, 2009, Perpetuelles a Roue de Rencontre ou Montres Automatiques, une Nouvelle Page d'Histoire, France: AFAHA. (Second edition.)
- Flores, Joseph, 2010, "L'ancien calibre 630 et les brevets sur les montres automatiques Rolex". Available from http://www.ancienne-horlogerie.com/index.html (site accessed 2013).
- Flores, Joseph, 2012a, "Les Pieds dans le Plat, ou Histoire de l'Histoire", *Horlogerie Ancienne*, n° 61, pages 109-121. Also available from http://www.ancienne-horlogerie. com/index.html (site accessed August 2012).
- Flores, Joseph, 2012b, "Réactions Automatiques", Horlogerie Ancienne, n° 71, pages 87-106. Also available from http://www.ancienne-horlogerie.com/ (site accessed November 2012).
- Flores, Joseph, 2012c, "Book Reviews", Antiquarian Horology, Volume 33, No. 5, September 2012.
- Flores, Joseph, 2013, "Coviot : un brevet très peu connu". Available from http://www. ancienne-horlogerie.com/ (site accessed March 2013).
- Flores, Joseph and Thiry, André, 2012, *Hubert Dieudonné Sarton, Horloger Mécanicien Inventeur 1748 1828*, unpublished manuscript.
- Fraiture, E, 2009, Belgische Uurwerken en Hun, Makers A-Z, Horloges et Horlegers Belges A-Z, Belgium: Uitgeverij Peeters.
- Franklin Institute, 2013, *Maillardet's Automaton*, http://www.fi.edu/learn/sci-tech/automaton/automaton.php?cts=instrumentation (site accessed October 2013).
- Gentleman's Magazine, 1748, *The Gentleman's Magazine and Historical Chronicle, Volume XVIII*, London: Sylvanus Urban.
- Gentleman's Magazine, 1749, *The Gentleman's Magazine and Historical Chronicle, Volume XIX*, London: Sylvanus Urban.
- Grebe, K.-H., 1953, "Antike Automatic-Uhr mit Schlagwerk", *Die Uhr*, Nr. 6/1953, page 12.

- Greenwich mean time, nd, Louis-Abraham Perrelet the Undisputed Father of the 'Perpetual' Watch, wwp.greenwichmeantime.com/clocks-n-watches/watch/watches/ perrelet/history-of-the-perpetual-watch.htm (site accessed November 2012).
- Haute Horlogerie, 2012, *Louis-Frédéric Perrelet*, http://www.hautehorlogerie.org/en/encyclopaedia/famous-watchmakers/s/louisfrederic-perrelet/ (Site accessed 2013.)
- Hognoul, 1822, Hommage de Hubert Sarton, Liège: J.A. Latour.
- Hognoul, 2012, *Tribute to Hubert Sarton*, Australia: Richard Watkins. (Translation of the above, available from www.watkinsr.id.au.)
- Huygens, Christiaan, 1934, Oeuvres Complètes de Christiaan Huygens, Vol. 18, pages 621-622, The Hague: Martinus Nijhoff. (This is an extract from Manuscrit F, 1683, page 175.)
- ICON, 2013, International Coalition on Newspapers, http://icon.crl.edu/digitization.htm#A (site accessed July 2013).
- Imhof, Andreas Lazarus von, 1782, *Neu-eröffneten Historischen Bilder Saals*, volume 17, Nürnberg: Jacob Geissischen. (From the original in the Bavarian Sate Library.)
- Jaquet, E. and Chapuis, A, 1953, *Technique and History of the Swiss Watch*, Switzerland: Urs Graf-Verlag.
- Jeanneret, F.A.M., 1862, Etrennes Neuchâteloise, Le Locle: E. Courvoisier.
- Jeanneret, F.A.M. and Bonhôte, J.H., 1863, *Biographies Neuchâteloise*, Le Locle: E. Courvoisier.
- Kaltenböck, Frederick, 1993, Viennese timepieces, Vienna a centre of clock and watchmaking in the 18th and 19th century, Munich: Nicolaus Gunther.
- König, Hannes, 1982, Josef Gallmayer. Der Hofmechanikus des Kurfürsten Max III. Joseph. Eine Erzählung aus Alt-München, Munich: Verlag Wilhelm Unverhau.
- Landes, David S., 1983, *Revolution in Time, Clocks and the Making of the Modern World*, USA: Belknap Press Harvard University.
- Landes, David S., 2000, *Revolution in Time, Clocks and the Making of the Modern World*, USA: Belknap Press Harvard University.
- Leipzig, 1775, *Leipziger Zeitungen*, Septembre 1775. (From the original in the Staatsbibliothek zu Berlin).
- Lemenager, Etienne, 2010, private communication from Antiquorum.
- Leroy, Léon, 1949, "Une Découverte Extraordinaire, Une Montre A Remontage Automatique Datant de Deux Siècles." *Journal des Bijoutiers Horlogers*, No. 103, May 1949, pages 110-113.
- Leroy, Léon and Huguenin, Pierre, 1949, "Une Découverte Extraordinaire, Une Montre A Remontage Automatique Datant de Deux Siècles et possédant une masse circulaire sans butées remontant dans les deux sens.", *La Suisse Horlogère*, Number 51, December 1949, pages 873-877.

#### Appendix 1: Documentation

- Liège, 1777, Journal Encyclopédique ou Universal, Tome 1, Part 1, Liège: Imprimerie du Journal.
- Lipowsky, Felix Joseph, 1810, *Baierisches Künstler Lexikon*, Volume 2, Munich: E. A, Fleischmann.
- Live Strong, 2009, *Who First Invented the Pedometer?*, http://www.livestrong.com/article/16166-first-invented-pedometer/ (Site accessed November 2010.)
- Magellan, J.H. de, 1779. Description Et Usages Des Nouveaux Barometres, London: W. Richardson. (Google Book)
- Matthay, GA et al, ca 1979, *Horamatic, montres à remontage automatique de 1770 à 1978*, Le Locle: Musée d'Horlogerie, Château des Monts.
- Mercer, Vaudrey, 1972, John Arnold & Son, Chronometer Makers 1762-1843, London: Antiquarian Horological Society.
- Mercer, Vaudrey, 1977, *The Life and Letters of Edward John Dent*, London: The Antiquarian Horological Society.
- Meusel, Johan Georg, 1781, *Miscellaneen Artistischen Innhalts*, Sechster Heft, Erfurt: Verlag der Renserschen Buchhandlung.
- Moinet, ca 1853, *Nouveau Traite General, Elementaire, Pratique et Theorique d'Horlogerie,* second edition, Paris: Dutertre.
- Montres Perrelet, 2004, *Communique de Presse*. (Originally available from www.perrelet. com/basel2004/communiquedepresse.pdf, but it is no longer available.)
- Mundschau, Heinz, 2012, "Ein Uhrmacher namens Forrer im Spiegel der Zitate. Ein Beitrag zur Entwicklung der Taschenuhr mit Selbstaufzug.", *Deutsche Gesellschaft Für Chronometrie*, Mitteilungen Nr 132.
- Mundschau, Heinz, 2012-2013, Private communications.
- Munich, 1775, *Churbaierische Intelligenzblatt*, Munich: Churfürstl. Intelligenz und Address Comtoir. (From the original in the Baierische StaatsBibliothek.)
- Munich, 1776, *Churbaierische Intelligenzblatt*, Munich: Churfürstl. Intelligenz und Address Comtoir. (From the original in the Baierische StaatsBibliothek.)
- Munich, 1779, *Münchner Intelligenzblätter*, Munich: Churfürstl. Intelligenz und Address Comtoir. (From the original in the Baierische StaatsBibliothek.)
- NAWCC, 2011, Early Perrelet Automatic Repeater Insight Needed, http://mb.nawcc.org/showthread.php?78672-Early-Perrelet-Automatic-Repeater-Insight-Needed
- Neuchâtel, 1780a, *Nouveau Journal Helvétique ou Journal Littéraire et Politique*, Juillet 1780, Neuchâtel: l'imprimerie de la Société Typographique. (Google Book)
- Neuchâtel, 1780b, *Nouveau Journal Helvétique ou Journal Littéraire et Politique*, Aout 1780, Neuchâtel: l'imprimerie de la Société Typographique. (Google Book)

- Nicolet, J.-C., 1996, "Regarding a Self-winding Watch", *Europa Star*, N° 218-4, pages 165-169.
- Nicolet, J.-C., 2006, *Miettes de Vie, Souvenirs d'un Maître-Horloger*, Switzerland: Editions Mon Village.
- Osterwald, F.S., 1764, Description Abrègée des Montagnes et des Vallees qui font Partie de la Principaute de Neuchatel et Valangin, Journal Helvetique, December 1764, pages 597-650.
- Osterwald, F.S., 1766, Description des Montagnes, qui font Partie de la Principaute de Neuchatel, Neuchatel: Samuel Fauche.
- Osterwald, F.S., 2008, *Description of the Mountains and Valleys of Neuchatel and Valangin*, Australia: Richard Watkins (English translation of Osterwald, 1766, available from www.watkinsr.id.au.)
- Paris, 1742, Memoires pour l'Histoire des Sciences & des Beaux Arts, Volume XLII, Paris: Chaubert.
- Paris, 1777, *L'Espirit des Journaux François et Étrangers*, Tome I, Janvier 1777, Paris: Valade, Liège: Jean-Jacques Tutot. (This book is identical to Bruxelles, 1777.)
- Paris, 1895, Bulletin des lois de la République française, Volume 49, Paris Imprimerie Impériale.
- Patents for Inventions, 1979, Patents for Inventions, Abridgements of Specifications Class 139 Watches, Clocks and Other Timepieces, Seattle: Odmark.
- Patrizzi, Osvaldo, 1998, Dictionnaire des Horlogers Genevois, Switzerland: Antiquorum.
- Perrelet, Anthony, 2012, Genealogical Tree, unpublished.
- Piguet, Jean-Michel, 2008, "Une Montre de Souscription Particulière", *Chronométrophilia*, No. 64, pages 155-157.
- Piguet, Jean-Michel, 2012, Private communications.
- Poniz, Philip, 2012, Private communications.
- Pons, Grégory, 2012a, "Histoire Horlogère: Un manuscrit inédit de Breguet livre le nom du Jésuite qui a inventé le premier mouvement automatique", *Business Montres*, 1 avril 2012.
- Pons, Grégory, 2012b, "Pierre Thuelle", http://fr.wikipedia.org/wiki/Pierre\_Thuelle.
- Recordon, Louis, 1780, Recordon's Specification, Patent no. 1249, March 18, 1780.
- Remy, L, 1777, Catalogue des Tableaux, Desseins, Terres-cuites, Marbres, Bronzes, Pierres gravées, Médailles, et autres objets précieux après le decès de S. A. S. Monseigneur Le Prince de Conty, Paris: Musier Pere, Pierre Remy.
- Rolex Watch Co, ca 1950, The Anatomy of Time, Geneva: Rolex Watch Company.
- Rozier, Abbé, Mongez, J.A., 1780, *Observations Sur La Physique*, Volume XVI, July 1780, Paris: Bureau du Journal de Physique.

(From http://www.biodiversitylibrary.org/item/29166)

#### Appendix 1: Documentation

- Sabrier, Jean Claude, 1996, "Perrelet or Not Perrelet", *Europa Star*, N° 218-4, pages 170-171.
- Sabrier, Jean Claude, 2006, *Frédéric Houriet, the Father of Swiss Chronometry*, Switzerland: Editions Simonin.
- Sabrier, Jean Claude, 2012, *The Self-Winding Watch*, 18th 21st Century, Paris: Editions Cercle d'Art. (Copyright 2011.)
- Sabrier, Jean Claude and Imbert, André, 1974, "A Propos d'Une Montre Automatique Ancienne", Bulletin de l'Association Nationale des Collectionneurs et Amateurs d'Horlogerie Ancienne, No. 13, November 1974.
- Salomons, D. L., 1921, Breguet (1747-1823), London: The Author.
- Sarton, Hubert, 1789, Description Abrégée de Plusieurs Pieces d'Horlogerie, Liège: J.A. Latour.
- Sarton, Hubert, 2012, *Abridged Description of Several Pieces of Horology*, Australia: Richard Watkins. (Translation of the above, available from www.watkinsr.id.au.)
- Schopenhauer, Arthur, circa 1830, *Die Kunst, Recht zu behalten (The Art of Being Right)*, http://en.wikisource.org/wiki/The\_Art\_of\_Being\_Right (in four separate parts).
- Sngenealogie, 2012, "Jonas Perret-Jeanneret", http://www.sngenealogie.ch/webtree/individual.php?pid=239820I&ged=FAVRE (site accessed 2012.)
- Stadl, Josef M, 2000 (revised 2003), *Münchner Uhrmacher aus fünf Jahrhunderten*, http:// www.uhrenhanse.de/sammlerecke/regionale/muenchen/Muc-Uhrmacher-Verz\_V13\_ Lektorenversion\_20030127.pdf (site accessed August 2013).
- Tarasov, S. V., 1964, *Technology of Watch Production*, Jerusalem: Israel Program for Scientific Translations.
- Tardy, 1972, Dictionnaire des Horlogers Français, Paris: Tardy.
- Thiout, Antoine, 1741, *Traite de l'Horlogerie Mécanique et Pratique*, Paris: Charles Moette, Pere Prault, Hyppolite-Louis Guerin, Pierre Clement, Pierre-Andre Debats, Louis Dupuis and Charles-Antoine Jombert.
- Thompson, David, 2008, *The History of Watches*, New York: Abbeville Press, London: British Museum Press.
- Vienna, 1773, *Wienerisches Diarium*, 8 Mai (May) 1773. (From the original in Austrian newspapers online.)
- Vienna, 1775, *Wienerisches Diarium*, 1 Wintermonat (Nov) 1775. (From the original in Austrian newspapers online.)
- Vienna, 1780, *Gothaische gelehrte Zeitung*, 30 Sept 1780. (From the original in Austrian newspapers online.)

- Vigniaux, 1802, *Horlogerie Pratique*, Toulouse: The author and Imprimeur-Libraire Bellegarrigue. (Parts 1 to 4 of 5 were published in 1788.)
- Vigniaux, 2011, *Practical Watchmaking*, Australia: Richard Watkins. (Translation of the above book, available from www.watkinsr.id.au).
- Watkins, Richard, 2007, "Confabulations A Humorous Look at Complications", NAWCC Bulletin No. 367 (April 2007): pages 163-172. (Also available from www.watkinsr.id.au/ Artconf.pdf)
- Watkins, Richard, 2009, *Watchmaking and the American System of Manufacturing*, Australia: Richard Watkins. (Available from www.watkinsr.id.au).
- Watkins, Richard, 2011, *The Repeater*, Australia: Richard Watkins. (Available from www. watkinsr.id.au).
- Watkins, Richard, 2012, *Review: Sabrier "The Self-Winding Watch"*. (Available from http://www.watkinsr.id.au/sabrier.html).
- Watkins, Richard, 2013a, *Searching for Tlusios*. (Available from http://www.watkinsr.id. au/tlusios.html).
- Watkins, Richard, 2013b, "Les montres automatiques et le plus ancien document important?", *Horlogerie Ancienne*, December 2013, pages 144-149. (Translation of "Searching for Tlusios".)
- Weiß, Ralf, 2012, "1775 Altester Dokumentierter Hinweis auf eine Automatik-Taschenuhr?", *Deutsche Gesellschaft für Chronometrie*, Nr. 131, Herbst 2012.
- Wikipedia, 2010, *Historical Method*, http://en.wikipedia.org/wiki/Historical\_method (site accessed November 2010).
- Wikipedia, 2012a, *Abraham Louis Perrelet*, http://de.wikipedia.org/w/index.php?title=Datei:Abraham-Louis\_Perrelet.jpg
- Wikipedia, 2012b, *Charles Frédéric Perlet*, http://fr.wikipedia.org/wiki/Charles\_Frédéric\_Perlet (site accessed November 2012).
- Wikipedia, 2013a, Kurrent, http://en.wikipedia.org/wiki/Kurrent (site accessed June 2013).
- Wikipedia, 2013b, *Russell's Teapot*, http://en.wikipedia.org/wiki/Russell%27s\_teapot (site accessed March 2013).
- Wikipedia, 2013c, *Jaquet-Droz automata*, http://en.wikipedia.org/wiki/Jaquet-Droz\_automata (site accessed September 2013).
- Wikipedia, 2013c, *The Turk*, https://en.wikipedia.org/wiki/The\_Turk (site accessed November 2013).
- Wood, E.J., 1866, *Curiosities of Clocks and Watches From the Earliest Times*, London: Richard Bentley.

#### Appendix 1: Documentation

### **A1.3: Tertiary Sources**

The following books and web sites have been examined, but none add anything useful. Some books that have short, uninformative notes have been omitted.

Balfour, M, 1989, The Classic Watch - the Great Watches and Their Makers, London: Quantum.

"Invented by Abraham-Louis Perrelet in the 18th century."

- Bertele, H, 1964, *The Book of Old Clocks and Watches*, London: George Allen & Unwin. Illustration of a rotor watch "by Perrelet". He also states: "Abraham-Louis Perrelet, Le Locle 1729/1826, to whom Breguet was apprenticed" which is wrong.
- Brunner, G, 2006, *Eterna, Pioneers in Watchmaking Since 1856*, Germany: Ebner Verlag. "There were other automatic pocket watches in those days. They originated with ... Hubert Sarton and his Parisian colleague Berthoud. More specific details about this product, however, are not known. ... A certain Egidius Link of Augsburg also supposedly came up with a perpetuelle." Brunner also mentions Saussure's 1777 report and quotes a bit of "Voyage a Neuchatel", but does not provide references. He illustrates a rotor watch with the caption "Abraham-Louis Perrelet's self-winding movement (ca. 1770)."
- Camerer Cuss, TP, 1976, *The Camerer Cuss Book of Antique Watches*, Suffolk: Antique Collectors Club.

"A.L. Perrelet, of Le Locle, invented the self-winding watch in about 1770." "Breguet produced a number of self-winding watches after 1777 ..."

- Clutton, Cecil, 1965, Watches, London: B. T. Batsford.
  "It is now fairly well established that the self-winding watch was invented in about 1780, but by Abraham-Louis Perrelet, in Switzerland." "In La montre automatique ancienne it is proved pretty conclusively, that the self-winding watch was invented by Abraham-Louis Perrelet."
- Clutton, Cecil, 1979, Watches, a Complete History of the Technical and Decorative Development of the Watch, London: B. T. Batsford."The first practical realisation of the self-winding watch is attributed to A. L. Perrelet in the 1770s."
- Daniels, George, 1967, *English and American Watches*, London: Abelard-Schuman. "The invention of the automatic watch is attributed to Abram Louis Perrelet... in 1775."

Dean, J, 1956, Self-winding Watches, Florida: Dean Company.

"According to most writers, the self-winding watch was invented by Abraham Louis Perrelet ... about 1770." "In the December, 1952, issue of the Swiss publication, 'Journal Suisee D'Horlogerie' we read the following on page 371: In the last few years, Monseur Leon Leroy ... had the good fortune to discover a self-winding watch which the expert antiquarians date between 1750 and 1760. There is no maker's name on the above watch, but from the description that follows, it seems the watch found by Leroy was one made by Perrelet."

Hampel, H, 1992, Automatic Wristwatches from Switzerland, USA: Schiffer.

Haute Horlogerie, nd, Abraham Louis Perrelet,

http://www.hautehorlogerie.org/history/watchmakers/XVIII/ (site accessed November 2010).

(The site has changed to http://www.hautehorlogerie.org/en/encyclopaedia/famous-watchmakers/s/abraham-louis-perrelet/)

- Humbert, B, 1960, Swiss Self-winding Watches, Lausanne: Journal Suisse d'Horlogerie."Abraham-Louis Perrelet ... is generally considered to have made this invention in about 1770".
- Meis, Reinhard, 1987, Pocket Watches From the Pendant Watch to the Tourbillon, USA: Schiffer Publishing

"In the second half of the Eighteenth Century, three watchmakers in particular worked intensively with ... automatic winding in pocket watches: Perrelet, Breguet and Recordon. ... the first automatic watches were also called 'buffer watches', and in France 'shaking watches'

Paris, 1949, Catalogue du Musée Section JB Horlogerie, Paris: Conservatoire National des Arts et Métiers.

"It was invented in the eighteenth century, not by Breguet as is often said, but by the Swiss watchmaker Abraham-Louis Perrelet, about 1770."

Pipe, RW, 1952, The Automatic Watch, London: Heywood.

Reymondin, CA et al, *The Theory of Horology*, Neuchatel: Swiss Federation of Technical Colleges.

"The first self-winding watches were made in 1770. This invention is attributed to Abraham-Louis Perrelet ..."

- Rolex Watch Co, 1946, *Jubilee Vade Mecum*, Geneva: Rolex Watch Co. Said to have been written by Chapuis and Jaquet. Quotes Jeanneret & Bonhôte (1863).
- Rolex Watch Co, ca. 1950, *The Anatomy of Time*, Geneva: Rolex Watch Co. Mentions a 1712 patent application by Hutchinson in London. "... it was in the eighteenth century that the montre à secousses, or jerk-winding watch, made its appearance. ... in recent years, evidence has pointed to Abraham-Louis Perrelet ... as the most probable begetter." Said to have been written by Chapuis and Jaquet. Quotes Jeanneret & Bonhôte (1863).
- Suisse Horlogerie, nd, *Les Origins de la Montre Automatique*, http://www.horlogeriesuisse.com/Complications/Chap1.htm (site accessed November 2010). States that Sarton invented the first self-winding watch.
- Suisse Horlogerie, nd, *Historique de la Montre à Remontage Automatique (1946)*, Archives of the Journal suisse de l'horlogerie, http://www.horlogerie-suisse.com/journal-suisse-horlogerie/histoire/histoire-montre-remontage\_automatique-241207.html (site accessed November 2010).
- Tolke, HF, 1987, *IWC International Watch Co, Schaffhausen*, Zurich: Verlag Ineichen. "... approximately 1770 with the 'montres perpétuelles', also named "montres à secousse', made by Abraham-Louis Perrelet." "A. L. Perret (sic) is considered the inventor not only of the automatic winding with centrally situated rotor ... but also of the construction with a winding weight positioned at the side of the movement."

- Wikipedia, 2010, *Automatic\_watch*, http://en.wikipedia.org/wiki/Automatic\_watch (site accessed November 2010).
- World Tempus, 2010, *Abraham-Louis Perrelet Inventeur de la Montre Automatique*, http:// www.worldtempus.com/fr/marques/marques-partenaires/perrelet/histoire/abrahamlouis-perrelet-inventeur-de-la-montre-automatique/ (site accessed November 2010).



# A2.1: Available Evidence

The focus of this appendix is on *case signatures*. These signatures are letters, stamped into the cases, which identify the case maker.

As we have pointed out, only a small fragment of the company records remain (DuBois, 1758-1824), and only a few provide information on case making. Although some names of case makers appear elsewhere, the main entries form three distinct groups:

1758 to 1777: Grand Livre D'horlogerie pour sour Philipe DuBois & Soeur Du Locle and No. 1 Grand Livre Pour Philipe DuBois (Books 1 and 2) include case purchases. These entries often include case signatures as well as names, as in Figure A2-1 (DuBois 1758-1824, Book 1, page 21).

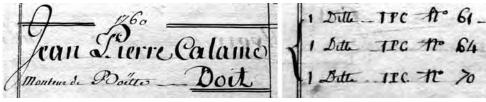
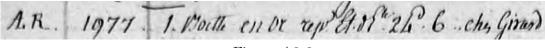


Figure A2-1

1785 to about 1794: Grande Livre A No 1 Pour Philipe DuBois et Fils (Book 5) is one of the most valuable, because it contains many purchases of cases. However, only names are given, and there are no case signatures.

*Inventories: 1798 to 1823*: With one exception (1812) these inventories have many entries giving case signatures without names. These entries are for cases in the houses of workers, who are often named, as in Figure A2-2 (DuBois 1758-1824, Inventory 1798, page 64). It is most likely that they are performing additional work, probably engine turning (guillochage), engraving and piercing (for repeaters). However, there may be other reasons, and we believe at least one of these people was probably a watch maker.





In the above example, the case maker's signature is ALR with the A and L joined, and 1977 is the serial number of the case. It is a gold case for a repeater, weighing 24d 6 (24 deniers, 6 grains) which is in the house of Girard (probably Othenin Girard). The letters *Et d*'... probably refer to an *etuy* (an outer case) of some material.

We believe these letters are case signatures for four reasons:

- (a) They are always associated with entries for cases.
- (b) The style in which they are written is different from the normal handwriting used in the books and inventories.
- (c) Joined letters, such as *ALR* above, only appear in this context.
- (d) Three entries, *IPN*, *JPN* and *PHMI*, are written on two lines. Although this may have been done because of a lack of space in the case of *PHMI*, the other two appear to have been written deliberately in this form.

In addition, the 1807, 1809, 1816 and 1819 inventories give signatures instead of names for the workers; for example, Figure A2-3 (DuBois 1758-1824, Inventory 1807, page 109).

Figure A2-3

In this instance, the worker *CFM* has 6 cases made by *ALI* (with the A and L joined) in his house. These cases, with serial numbers 6522 to 6527, are silver, English style cases. We know that *CFM* is a *chez* (in the house of) *signature* because the column is headed *chez*.

Most of these entries are for cases, and so it is possible these workers are also case makers and the letters are their case signatures. However there are other entries where the worker has gold dials or case domes (cuvettes), and one strange entry for *CHW*, see Figure A2-4 (DuBois 1758-1824, Inventory 1819, page 46). Elsewhere on the same page, *CHW* is listed as having 24 cases made by *JPN* in his house, so why did he also have 11 cylinder escapements?

Chy CHW 11 Echapent Gla 2 Ecsnfs ...

Figure A2-4

So, although we will examine these signatures, they must be treated with care.

Unfortunately, the books covering 1795 to 1824 contain almost no purchases and include very few names of case makers. Of the 210 entries which specify *monteur de boette*, only 10 are dated 1795 or later, and these specify only seven different names, of which three may be irrelevant because they lived too far from Le Locle.

This creates a serious problem, because nearly all the signatures date from 1798 to 1823 when we have no information on case makers.

To fill in part of the following tables, we have included information from Bourdin (2012), marking it with (B) and using a different style where necessary. All other information comes from DuBois (1758-1824). Apparently Bourdin did not use the DuBois archives and many names in the following lists do not appear in his book. Indeed, we found only two or three additional names.

# A2.2: Case Makers 1758-1824

Table A2-1 lists all case makers mentioned in the DuBois books between 1758 and 1824. Some names are duplicated when there is doubt or a change of location.

Name	Location	Dates
Baillod, David François	Le Locle	1788-1794
Baillod, Leonard	Anvers	1788-1891
Bernier, François	Neuchatel	1782-1794
Bock, Fredrick	Le Locle	1788-1789
Boillad, Isaac	Le Locle	1793-1794
Boyard, Isaac		1791-1793
Brandt, David	Le Locle	1764-1788
Brandt, Dl Louys		1798
Brandt, Jacob		1785-1787
Brandt, Pierre Louys		1767-1774
Calame	Venise	1801
Calame, Abram	Le Locle (B)	1774-1778
Calame, Jean Pierre		1760-1764
Christin, Louys	Yverdun	1796
Comtesse, David Henry	Le Locle	1786-1793
Constantin	Le Locle (sur le Mont)	1759-61
Courvoisier, Abram Louys		1790
Courvoisier Clement, Jonas	Le Locle (B)	1759-1760
Desrogis	Geneve	1791-1793
Didet		1765
Diedey, Jean	Le Locle	1785-1788
Diedey, Jean	Jaluza	1788-1791
Diedey, Jean	La Cler	1791-1793
Droz, Abram Louys		1778-1785
Droz dit Busset, Abram Louys	Jeanerets	1781
DuBois		1758-1773
DuBois, Abram Louys	Le Locle	1786-1793
DuBois, Abram Louys	Anvers	1788-1790
DuBois, Charles Fredrich		1793-1794

Name	Location	Dates
DuBois, David	Le Locle (B)	1773
DuBois, Jean Charles	Le Locle	1785-1794
DuBois, Pierre	Le Locle (sur le Mont)	1784-1790
DuBois, Samuel	Le Locle	1785-1789
Favre Bulle		1769
Favre Bulle, Charles Fredrich	Le Locle (sur le Mont)	1785-1794
Favre Bulle, Daniel	Le Locle (sur le Mont)	1785-1786
Favre Bulle, Jean Fredrich	Le Locle (sur le Mont)	1773-1789
Gentil, David Guillaume	Replates	1785-1791
Gros Claude, Olivier	Verges	1794
Gros Claude, Samuel	Le Locle	1793-1794
Guinand, Abram Louys	Sernilles Girard	1790-1793
Guinand, Moÿse	Tartelles	1790-1794
Guyot, Daniel	Verges	1771-1791
Hugnin		1769
Hugnin, Abram	Fernayes	1761
Hugnin, Daniel		1764-1765
Hugnin, Les Freres	Jaluza	1759-1761
Hugnin Wirchaux, Abram Louys		1759-1771
Huguenin, Louys	Jaluza	1787-1789
Huguenin, Louys	Anvers	1792-1794
Humberd, B	Auvernies	1790
Jacot, Blaise		1767
Jacot, David Fredrich		1778-1782
Jacot, David Louys		1774-1782
Jacot, Jeanjaques		1767
Jacot des Combes, David Louys	Le Locle (B)	1785-1787
Jeanneret, Daniel		1788-1789
Jeanneret Gris, Abram		1776
Jeanneret Gris, Charles Henry		1789
Jeanneret Gris, Jean Pierre	Le Locle (B)	1776
Jeanneret Gris, Jeanjaques		1790-1793
Jeanneret Gris, Pierre (Fredrich (B))		1759-1764

Name	Location	Dates
Jeanneret Grosjean, Abram Louys	Renand	1789-1792
Jeanrenaud	La Chaux-de-Fonds	1794
Kniber		1767
L'Huillier Fils	Le Locle (Billodes)	1789-1794
L'Huillier, François	Geneve	1792-1794
Le Roy, Les freres	Le Locle (Cret Vaillant)	1786-1787
Le Sage, Andres	Geneve	1777-1794
Matthey		1769-1771
Matthey, Auguste		1794
Matthey, Daniel	Le Locle (Le Comun)	1793-1794
Matthey, David Fredrich	Le Locle (Cret Vaillant)	1793-1794
Matthey, Jonas Daniel		1794-1795
Matthey & Comtesse	Le Locle	1786-1792
Matthey d'Heuret		1758-1762
Matthey Doret, Charles Philipe		1791-1792
Matthey Doret, Jn Dl		1794
Matthil, Daniel Fredrich	Verges	1785-1794
Matthil, Daniel Fredrich	Le Locle	1798
Matthil, Henry Louys	Le Locle	1791-1793
Oltramare, Jaques	Geneve	1791-1793
Othenin Girard, David Louys	Le Locle (B)	1786
Othenin Girard, Moÿse		1767
Parisse, Jeremie	Le Locle	1785-1788
Perrelet, Abram Louys	Le Locle (Le Comun)	1773-1791
Perrelet, Josue	Le Locle (B)	1773
Perrelet, Samuel		1790-1791
Perrenod		1789
Perrenod & Jacot	Le Locle (sur le Mont)	1787-1789
Perret, Charles Fredrich		1785
Perret, Charles Henry	Eplatures	1801-1803
Perret, Jeanjaques	Eplatures	1790-1793
Perret Gentil, Charles Fredrich		1786-1789
Perret Gentil, Jacob	Renfort	1760-1765

Name	Location	Dates	
Perret Jeanneret, Jacob	Le Locle	1774-1794	
Petit Pierre, Jonas Pierre	Le Locle (B)	1759-61	
Petit Pierre, Jonas Pierre	Verges	1786	
Quartier, Jean David	Brenets	1791-1794	
Renand, Jean		1794	
Robert, Abram Louys	Eplatures	1791-1794	
Robert, Esaye		1759	
Roulet, Samuel	La Chaux-de-Fonds	1801-1803	
Sabon, Daniel	Geneve	1787	
Schraid, Jean Louys	La Chaux-de-Fonds	1787	
Spingler	Le Locle	1792-1793	
Tissot Daguette (carosse case)		1765	
Vincent, Ph Andres	Geneve	1788-1791	
Vuagneux, Henry François	Le Locle	1791-1794	
Wagneux	Amsterdam	1809-1814	

Table A2-1 d



# A2.3: Case Production 1758-1794

Table A2-2 lists all known case purchases by Philipe DuBois between 1758 and 1794; there is no information after that date. It is sorted by the first date recorded for each person. Names in this list that do not appear in Table A2-1 may not be case makers.

Explanatory notes are at the end of the table.

Dates	Name	Туре	Number
1758-59	Matthey d'Heuret	Sim	15
1759-61	DuBois, Freres		140
1759-61	Constantin	Etuys, 1 case	45 + 1
1759-60	Courvoisier Clement, Jonas	Gold, Silv	9
1759-61	Hugnin, Les Freres		24
1759-61	Hugnin Wirchaux, Abram Louys		13
1759-64	Jeanneret Gris, Pierre	Gold, Rep	14
1759-61	Petit Pierre, Jonas Pierre		39
1759	Robert, Esaye		3
1760	Calame, Jean Pierre		4 + 14 (a)
1760-65	Perret Gentil, Jacob	Gold, Silv	28
1761	Ador	Gold	2
1761	Calame, Jean Pierre	Etuy	1
1761	Hugnin, Abram		1
1765	Calame	Silv	10
1765	Didet		21
1765	Didet	Etuy	5
1770-76	Bonnet, George		33
1774-77	Marre, Marc & Fils	Etuy	342
1774-77	Marre, Marc & Fils		53
1775-90	Le Sage, Andres	Sim	321 + 746 (a)
1782-94	Bernier, François	Etuy	41 + 1013 (a)
1785-88	Brand(t), David	Gold	705
1785-87	Brandt, Jacob	Etuy	417 +174 (a)
1785-88	Diedey, Jean	Etuy?	1137 (a)
1785-94	DuBois, Jean Charles	Silv	1077 + 1788 (a)
1785-87	DuBois, Samuel	Gold	148

Dates	Name	Туре	Number
1785-91	Gentil, David Guillaume	Silv	23
1785	Jacot, David Louys	Gold	1
1785	Matthil, Les Freres	Gold	13
1785-88	Parisse, Jeremie	Gold	564
1786-90	DuBois, Abram Louys	Silv	13
1786-90	Favre Bulle, Jean Fredrich	Silv	6 (b)
1786	Favre Bulle, Daniel		3
1786-87	Guyot, Daniel		17
1786-91	Perrelet, Abram Louys		109
1787-93	Comtesse, David Henry (e)	Gold	90
1787-88	Favre Bulle, Charles Fredrich		16
1787-89	Huguenin, Louys	Gold	68
1787	Le Roy, Les freres	Gold	3
1787-89	Perrenod & Jacot	Gold	311
1787-89	Perret Gentil, Charles Fredrich	Gold	5
1787	Sabon, Daniel	Silv	13
1787	Schraid, Jean Louys	Silv?	26
1788-94	Baillod, David François	Gold	840 + 191 (a)
1788-90	Baillod, Leonard	Gold	323
1788-89	Bock, Fredrick	Gold	43
1788-91	Diedey, Jean		(f)
1788-90	DuBois, Abram Louys	Gold	345
1788-89	Jeanneret, Daniel	Gold	17
1788-91	Vincent, Ph Andres		767 + 137 (a)
1789	Jeanneret Gris, Charles Henry	Gold	113
1789	Jeanneret Grosjean, Abram Louys		394 (a)
1790-92	DuBois, Abram Louys	Gold	363
1790	Courvoisier, Abram Louys	Silv?	61
1790-92	Desrogis		59 + 670 (a)
1790-93	Guinand, Abram Louys	Silv	27
1790-94	Guinand, Moÿse		68
1790	Humberd, B	Gold	22
1790-93	Jeanneret Gris, Jeanjaques		(c)

Dates	Name	Туре	Number
1790-94	L'Huillier	Etuy	2615 (a) (d)
1790-91	Perrelet, Samuel		81
1790-93	Perret, Jeanjaques	Silv	47
1791	Boignard		1 (a)
1791-93	Boyard, Isaac		156
1791-93	Diedey, Jean	Silv?	2642 (a)
1791-92	Matthey Doret, Charles Philipe	Gold	50
1791-93	Matthil, Henry Louys		505
1791-93	Oltramare, Jaques	Sim	135 + 409 (a)
1791-94	Quartier, Jean David		1992 (a)
1791-92	Raisin, Jean Louys	Sim	109
1791-94	Robert, Abram Louis	Gold	571
1791-94	Vuagneux, Henry François	Gold	393
1792-94	L'Huillier, François		115 (a)
1792-94	Matthil, Daniel Fredrich	Gold	912 + 406 (a)
1792	Spingler	Silv	4 (a)
1793-94	Boillad, Isaac	Gold?	174
1793-94	Diedey, Jean	Etuy	853 (a)
1793-94	DuBois, Charles Fredrich		18
1793-94	Gros Claude, Samuel	Gold	402
1793-94	Matthey, David Fredrich		190
1794	Gros Claude, Olivier	Gold?	40
1794	Matthey, Auguste	Gold	41
1794	Matthey, Daniel	Gold	42
1794	Perret Jeanneret, Jacob	Gold	161

Table A2-2 c

Notes for Table A2-2:

- (a) Estimated from values using average prices of cases. Because case prices vary significantly, these numbers are only indicative of the magnitude of the work.
- (b) façons de boettes en or.
- (c) *Pour ouvrages*, to the value of £242-4-7 (probably engine turning, guillochage).
- (d) Plus *Pour ouvrages*, to the value of £11,770-5-0. The type of work is not known.
- (e) Originally Matthey & Comtesse.
- (f) *Pour ouvrages*, to the value of £15,782-11-7. The type of work is not known.

(g) Type of work:

Eng: Engine turning (guillochage).

Etuy: Outer protective case.

Rep: Case for repeater.

Sim: Similord (imitation gold) cases including Pinchbeck.

Silv: Silver cases.

The above table lists about 27,179 cases. By 1794 DuBois had produced about 55,600 watches (see Appendix 3). Either half the watches were purchased as complete with cases or, quite likely, many case purchases appeared in books that have been destroyed.

## A2.4: Case Signatures

As noted above, the DuBois archives include many entries giving case signatures, and almost all are without names; nearly every name is earlier than 1795 and nearly every signature is after 1795.

These signatures are given in two tables.

Table A2-3 lists signatures and names that are correct, because both name and signature appear in purchases. All of these purchases were made before 1771.

A number of problems should be noted:

- (a) Three signatures, *AH*, *IPG and PIG*, appear in the books more than 40 years after the purchase records which link the signatures to the names. It is not clear if the late entries refer to the same person. Bourdin (2012) does not list anyone with the name Hugnin and uses the spelling Huguenin. He lists Abram Huguenin as shown in the table.
- (b) Of the 13 cases sold by Abram Louys Hugnin Wirchaux, the 12 sold in 1759 have the signature ALHV, but the single case sold in 1761 is listed with the signature ALH. This might be a mistake.
- (a) The signature *IPIG* does not match the name. It may be that DuBois omitted one given name as Bourdin (2012) lists Jean Pierre Jeanneret-Gris. However, DuBois lists Pierre Jeanneret-Gris (1758-1780) and Jean Pierre Jeanneret-Gris (1767-1776), both case makers, and they may be two different people.

To add to the confusion, in 1759 DuBois bought 9 cases signed *PIG* from Pierre Jeanneret-Gris, and in 1764 he bought 5 cases signed *IPIG*, apparently from the same Pierre Jeanneret-Gris. But there are no records of case purchases from Jean Pierre Jeanneret-Gris.

(a) The signatures *DLH* and *SDB* do not match the names, and they are probably those of Daniel Hugnin and Samuel DuBois. It appears that, as in England, signatures must be of individual people and not companies.

Signature	Initials	Name	Dates
AH	AH	Abram Hugnin. <i>Abram Huguenin 1769</i> ( <i>B</i> )	1761, 1802, 1809
ALH AH	ALHV	Abram Louys Hugnin Wirchaux. <i>Huguenin-Virchaux (B</i> )	1759, 1771
⊅в	DB	David Brandt	1764-65
D.H	DLH	Les Freres Hugnin (Daniel Hugnin?)	1759-61
ER	ER	Esaye Robert	1759
ICC	ICC	Jonas Courvoisier Clement	1759-60
tte.	IIC	Constantin	1759-61, 1771
JPC	IPC	Jean Pierre Calame	1760-61
1PG	IPG	Jacob Perret Genti <i>l (B</i> )	1760-61, 1807
JPIG	IPIG	(Jean) Pierre Jeanneret Gris	1764-65
TFFF	IPPP	Jonas Pierre Petit Pierre	1759-61, 1771
PIG-	PIG	Pierre Jeanneret Gris	1759, 1802
SDB	SDB	Les Freres DuBois (Samuel DuBois?)	1758-61

Table A2-3




Table A2-4 lists all other case signatures in the DuBois books and inventories between 1758 and 1823. It is sorted by the case initials. By 1823 DuBois had produced over 305,000 watches, about 250,000 of these between 1795 and 1823. Thus there must have been considerable purchases for which we have no evidence, which probably included new case makers not used before, and our only information comes from these signatures.

In addition to providing the signatures, we have attempted to attribute names to them. With regard to these names, Table A2-4 has two types of entries:

- (a) Bold text: These names are probably correct, because we have found only one name with appropriately dates, which could be allocated to the signature. These names come from Tables A2-1 and A2-5, and Bourdin (2012).
- (b) Normal text: These names are probably correct, because we have found only one name that could be allocated to the signature, but at different (although possible) dates. These names come from Table A2-1 and Bourdin (2012)

Signature	Initials	Name	Dates
AC	AC	Abram Calame <i>(B)</i>	1804-1807
ADV	ADV		1771
Ac	AeC		1804
AG	AG		1823
A. Ht	AH	Abram Hugnin (see Table A2-3)	1802-1809
A1	AI		1771
AIG	AIG	Abram Jeanneret Gris	1761, 1771
AII	AII		1802
Ан	ALH	Abram Louys Hugnin Wirchaux (see Table A2-3)	1804-1816
A.1	ALI	Ab L Jaquet (see Table A2-5)	1804-1816
A.P.	ALP	Abram Louys Perrelet	1809-1819
ÆR	ALR	Abram Louys Robert	1798, 1801-1804
A.J'	ALV		1807
AW	ALW		1807

Signature	Initials	Name	Dates
AR	AR	Probably ALR	1802
ÇДМ	CDM		1798-1802
COM	CDML		1798-1802
CFC	CFC		1809
CFDB	CFDB	Charles Fredrich DuBois	1798
CHIG	CHIG	Charles Henry Jeanneret Gris	1819
CHJG	CHJG	Charles Henry Jeanneret Gris	1819
CHLCHL	CHL		1816-1823
CHM	CHM, CHML		1802-1807
CL	CL	Charles Lorimier (B)	1798-1823
CP	СР	Charles Peter (B)	1798
CPG	CPG	Charles Fredrich Perret Gentil?	1809-1816
CS'	CS		1802-1807
C4I.I.	CsLL?		1804-1809
D∡B	D&B		1823
DFB	DFB	David François Baillod	1798-1804
DFM	DFM	Daniel Fredrich Matthil	1802-1816
D.F.M.	DLFML?		1798-1809
DES	DFS		1807
PHC	DHC	David Henry Comtesse	1804-1809
DLB	DLB	Daniel Louys Brandt	1798
DLH	DLH		1804-1807

Signature	Initials	Name	Dates
D, H	DLH	Daniel Hugnin	1807
D.T	DLI	David Louys Jacot Daniel Jeanneret	1809-1821
DJ	DLJ		1819
D.S	DLS	D L Sandoz D L Savoye (see Table A2-5)	1807
AN DAV	DPV?		1802
DR	DR		1802
EW	EW (FLW?)		1798
FB	FB	François Bernier Fredrick Bock Frederic Bourquin (B)	1809
FA	FG		1819
FA FML	FHM		1816
FIG	FIG		1802
FLB	FLB		1807-1823
FLP	FLP		1816-1823
EP	FP		1807
GB	GB		1798-1823
GBF	GBF		1771
GL	GL		1802
GR	GR		1823
H.B. HTM	HLBL		1809-1819
HIM	HLM	Henry Louys Matthil	1819

Signature	Initials	Name	Dates
HIME	HLME		1819
HINE	HLMF		1819
HM	HLML	Henry Louys Matthil	1802-1819
ĦМ	HM		1802
H. Mr	HMr		1809
HRT	HRT		1819-1823
HW	HW		1798
ſ₿	IB	Isaac Boillad Isaac Boyard	1798
JB <sup>2</sup>	IBd	Isaac Boillad Isaac Boyard	1798
ICDB	ICDB	Jean Charles DuBois	1802
1CDB	ICDB	Jean Charles DuBois	1802-1804
TD	ID	Jean Diedey	1802-1804
IDB	IDB		1807
IDD	IDD		1804
IdF	IdF		1798
IDG	IDg		1804
17	IF		1816-1819
11G	IIG	Jeanjaques Jeanneret Gris	1802
JEHB	IIHB?		1802-1807
IIHDB IMA	IIHDB?		1802-1804
IM.	IML		1821

## Appendix 2: DuBois Case Makers

Signature	Initials	Name	Dates
1 <b>P</b> ,	IPL?	Josue Perrelet?	1773
IPN	IPD		1798
1PG	IPG	Jacob Perret Gentil	1807
NIPN	IPN		1816-1819
(FD	IPTD?		1798
JF	JF		1819-1823
JM.	JML		1819-1823
JP N JPN	JPN		1819-1823
IG	LG		1802-1819
LHY	LHV		1804-1807
LI	LI		1816
LIV	LIV		1821
LJV	LJV		1821-1823
LR	LR		1819-1823
NG	NG		1804
фB	ØB		1798
09	Og		1807
00	00		1802
₫PG DQ	ØPG		1804-1809
Da	OQ	Olivier Quartier?	1802-1804

Signature	Initials	Name	Dates
PFIG	PFIG	Pierre <i>(Fredrich (B))</i> Jeanneret Gris	1804
アFJ	PFJ	P F Jeannot	1798
B.EM.	PFM?		1802
PG-	PG		1804-1809
PHM	PHM		1802
I HD	PHMD		1819-1823
PHMI	PHMI		1802-1816
<b>THP</b>	PHP		1807
PHPI PHPI	PHPI		1802-1816
PHPJ	PHPJ		1819-1823
PJ	PI		1798
l'I F	PIF		1798
PIG	PIG	Pierre Jeanneret Gris?? (see IPIG)	1802
PlB	PLB		1771
SGC	SGC		1798
SG-C. SL.P.	SLP		1802
S4E	SLPL		1802
THR WaF	THR		1816
Wat	W&F		1816

Table A2-4 f

#### Appendix 2: DuBois Case Makers

# A2.4: Chez (in the house of) Signatures

As noted above, the DuBois archives include many entries giving case signatures where the cases are in the houses of workers, identified by their names or by signatures. Table A2-5 lists these *chez names*. Table A2-6 lists the *chez signatures* with attributed names from Table A2-5. It is not surprising that there is a good correlation between the two lists.

Name	Date	Name	Date
Bole (Cesar or Samuel?)	1798	Girard, F O (Freres Othenin?, B)	1802
Bourquin, D L	1816	Girod, P	1809
Bourquin, R (Roy, CdF)	1816	Girod Bosset (Pierre)	1804
Brandt, F L	1816	Grandjean, D H	1809
Brandt, J P (Jacob, M, Cdf)	1798	Guinand, Ch Dl (B)	1798, 1804
Calame, B	1809	Guyot, Ab H	1798
Calame, Dl Hy	1809, 1816	Guyot, D P	1809
Carrel, Fs Ls	1798	Huguenin, Dd Fs	1798-1804
Cattin, J	1816	Humberd, Ch (L)	1798
Chevalier (E, V)	1798	Jacot, J H	1816
De La Chaux, D	1816	Jacot, Ph H	1816
De La Chaux, Sim	1809	Jaquet, Ab L	1809
Droz, Ch (Ne)	1798, 1816	Jaquet, C F	1809
Droz, V (Vict), horloger (B)	1804	Jeanneret, Dd F	1804, 1809
Droz dit Busset, Dd, horloger (B)	1804	Jeannot?, Ch Dl	1798
DuBois	1798	Jeannot, Dl Hry	1798-1816
DuBois, A Ls (M)	1809	Jeannot, P F	1804
DuBois, Ph	1809	Matthey, A	1804
DuBois, S P (Samuel, M, L)	1804	Matthey, H F	1809
Favre, Ab & Fils (W, L)	1798-1816	Matthey, Julien	1809
Favre, Amy	1798?, 1809	Matthey?, Ch	1798
Gabus, Ph H	1809	Montandon, Hy	1816
Ginel (Ginnel?), Ch A	1816	Nicolet, Ch	1798
Ginnel, Augte (W)	1809	Othenin Girard, Dl	1804
Ginnel, Ch Hy	1816	Perrelet, A L (M)	1804, 1816
Ginnel, L A	1809	Perret, Ch H (M, Ep)	1804, 1809
Girard	1798, 1801	Perret, Dd Ls & Fils	1804

# A2.4: Chez (in the house of) Signatures

Name	Date	Name	Date
Perret, F H	1802	Tissot, Dl	1804
Robert, Th?	1809	Vuille, Jh	1804
Sandoz, Aug (Auguste)	1804	Vyss, J F	1804
Sandoz, Dd Ls	1809	Wibelet, Matt	1804
Savoye, D L	1798, 1804	Wuille, Ch H (S)	1816
Savoye, J C	1798	Wuillemin Freres	1798
		Wuillemin, D L	1804

# Table A2-5 b $\,$

Notes for Table A2-5:

E:	Etuy (outer case) maker	M:	Case maker	W:	Watchmaker
B:	Brenets	CdF:	La Chaux-de-Fonds	Ep:	Eplatures
L:	Le Locle	Ne:	Neuchatel	S:	La Sagne

V: Verges

Signature		Name	Location
ÆF	AFF	Ab Favre Fils	Le Locle
Al	ALI	Ab L Jaquet	
ЛМ	AM	A Matthey	
AS	AS	Auguste Sandoz	
A.S.J.	ASI?		
CAG	CAG	Ch A Ginel	
CDI	CDI	Ch Dl Jeannot?	
CFI	CFI	C F Jaquet	
CFM	CFM	Ch Matthey?	
(FM G	CFMG		
CHP	СНР	Ch H Perret	Eplatures
CHW	CHW	Ch H Wuille	La Sagne


# Appendix 2: DuBois Case Makers

Signature		Name	Location
DF1	DFI	Dd F Jeanneret	
DIH	DLH		
BHI	DLHI	Dl Hry Jeannot	
<b>L.</b> 0G	DLOG	Daniel Othenin Girard David Louis Othenin Girard (B)	
DPF	DLPF		
D. Sr	DLS	D L Sandoz or D L Savoye	
D.W	DLW	D L Wuillemin	
FG	FG		
FOG	FOG	Freres Othenin Girard	
HTB	HDB	Hy DuBois	Verges
HFM	HFM	H F Matthey	
HTP	HFP		
th B	HLB		
1 D.C	IDLC		
IFM	IFM		
IM	IM	Julien Matthey	
MFG	MFG		
MW	MW	Matt Wibelet	
N1 93	NIDB		
OM	OM		
PDB	PDB	Ph DuBois	
T <sup>S</sup> H	PH		

### A2.4: Chez (in the house of) Signatures

Signature		Name	Location
PHI	PHI	Ph H Jacot	
PHJ	PHJ	Ph H Jacot	
TH	TH		
YD	VD		

Table A2-6 c  $\,$ 





# Appendix 3: DuBois Serial Numbers

It appears that Philipe DuBois used serial numbers from the start of his business. The existing inventories list watches in stock, either in Le Locle or in the houses of distributors in Francfort and elsewhere, and almost all have serial numbers. From these we can estimate total production at the times the inventories were taken.

The following Table A3-1 lists high numbers for watches in the inventories from 1759 to 1823. These give a good estimate of total production at those dates. There is one strange figure; the 1759 inventory lists number 1387, even though that number could not have been used until 1765 or 1766.

The low numbers in the inventories are confusing, because we do not have a complete set of inventories. So these numbers are not included as it is not possible to interpret them meaningfully. Certainly many low numbers must be old stock that, for unknown reasons, had not been sold and was carried over for one or more years. (There is some correlation in that the stocks in European cities tend to have low, earlier, numbers. And low numbers are often for special, expensive pieces. But these points have not been investigated.)

Inventory	High	Inventory	High
22 Jan 1759	478	14 Dec 1789	35,090
11 Jun 1765	1,368	23 Dec 1793	55,593
2 Jan 1767	1,834	Dec? 1798	110,953
8 Jan 1769	2,219	30 Jan 1801	131,124
1 Jan 1771	2,822	31 Dec 1802	20,585
2 Jan 1773	3,521	31 Dec 1804	41,208
20 Dec 1774	4,612	31 Jan 1807	62,760
13 Dec 1776	5,580	7 Aug 1809	78,598
14 Dec 1778	7,069	1 Jan 1812	89,977
9 Dec 1780	10,200	12 Jan 1816	17,068
9 Dec 1782	14,598	30 Jan 1819	48,053
19 Dec 1785	21,279	4 Jan 1821	61,819
17 Dec 1787	27,103	11 Jan 1823	74,141

A small number of watches listed in the inventories are not given serial numbers. As they do not have any notable characteristics, we do not have an explanation for them.

Table A3-1: Watch Serial Numbers 1759-1823

#### Appendix 3: DuBois Serial Numbers

Unfortunately, the company did not use a single sequence of serial numbers, and it decided to start a new sequence, probably immediately after the January 30 1801 inventory. The lowest number in the December 1802 inventory is 49, indicating that the new series started from 1.

Then again, sometime after 1812 a new sequence was started, but because of the four-year gap it is difficult to estimate when this happened.

The largest number in the next inventory, 1816, is 100,145 and there are many entries for watches with numbers above 90,000. This figure and the high number in 1801 mean that the numbers cannot form a single sequence with the high order digit omitted, and there are clearly three separate sequences.

Assuming 131,124 is the highest number in the first sequence, and 100,145 is the highest in the second sequence, and that all sequences start at 1, a single production sequence can be created, as in Figure A3-1. This suggests that the third sequence started in January 1815.

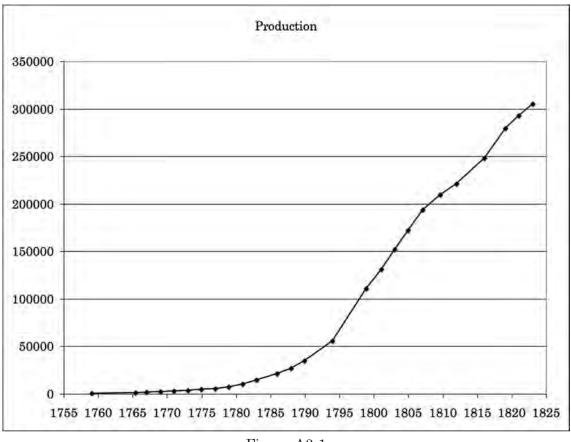


Figure A3-1

The total production between 1759 and 1823 is 305,410 watches. After steady growth from 1759 to 1793, the company stopped expanding and production became roughly constant at about 8,600 watches per year.

Finally, we do not know if DuBois signed movements in addition to giving them serial numbers. If so, and the signatures changed, it might be possible to use them to distinguish watches belonging to different sequences.

Although events after 1779 are not directly relevant to this book, two parts of the "History of a History" that were omitted from Section 1.1 deserve consideration.

In 1993 Philippe Leroy, son of Léon Leroy, put the Leroy watch into an auction at Antiquorum, the sale of 25 April. The Patek Philippe museum bought it for 100,000 CHF, to the dismay of the museum in Le Locle that had only 60,000 CHF.

After the sale of the Leroy watch, copies of some letters relating to the watch were distributed to several people. Most of these letters were written by Pierre Huguenin and addressed to Léon Leroy. Huguenin was a watchmaker at Neuchâtel, and a friend of Leroy. He examined the Leroy watch and helped getting the article by Leroy republished in *La Suisse Horlogère* in December 1949 (Leroy & Huguenin, 1949). He also contributed some information to Chapuis and Jaquet's book.

The most interesting letter is given here in Figures A4-1 and A4-2. The translation of this letter is interspersed with comments on its significance.

Letter from Mr Pierre Huguenin of 5 July 1949

To Mr Leroy

Thank you so much for sending your latest photos of automatic watches. On reflection, I have given them to Mr Chapuis, because his project to publish something on automatic watches is just postponed and his fame in horological publications will give to the lines he is going to devote to the Leroy watches a far wider impact than if I speak first.

The events relating to "automatic watches" multiply. It is like a detective novel, with successive new ideas, changes of situations, the unexpected, and the passion that surrounds "the affair". As there was "L'affaire du collier" (the affair of the necklace), "L'affaire Dreyfus" (the Dreyfus affair) and many others, there is now the affair of the automatic watches. You write that you have received some letters? Is there another episode to add?? How am I going to manage to display the ins and outs of this affair in one page?

I - The detail that touches you closely is your discovery of the watch with the weight placed in the center of the movement. Messrs Jaquet and Wilsdorf have contacted the Swiss Chamber so that the article that you have written in the Revue Française des Horlogers et Bijoutiers of May 1949 is not reproduced, as I have asked the editorial staff of the "Suisse Horlogère" to do. The matter is in abeyance. The article will probably be printed soon, and under your signature, as is appropriate, because I took the liberty of adding only 4 lines of introduction, the aim of which is to make clear that the decision to publish in France and Switzerland predates the discussions of Wilsdorf-Jaquet Chapuis.

Hans Wilsdorf was the founder and owner of Rolex, and Eugène Jaquet, author and president of some organizations in the Swiss watchmaking industry, was a very good friend of Wilsdorf. It is not clear why they wanted to suppress publication of information about the Leroy watch, considering that it was only delayed until December.

A possible reason, indicated later in the letter, is that Wilsdorf had already financed work by Chapuis and Jaquet with the aim of publishing something. So perhaps Wilsdorf and Jaquet wanted this work published first; but it took another three years.

When the article was published in *La Suisse Horlogère*, Huguenin's "4 lines of introduction" had expanded dramatically. Instead of a mention of Wilsdorf-Chapuis Jaquet, he provided a discussion of the watch and its case. It is this text that is the source of the quotes in Chapuis & Jaquet (1952, pages 50-52; 1956, pages 51-53). Also, the drawings of the watch and its case come from these two articles.

II - My researches at the State Archives to identify the maker's mark inside the case have not yet ended. Here I note that your article refers to the absence of a corporation mark. There have never been corporations in the mountains near Neuchâtel. People have worked under a system of absolute freedom, under the old regime. Besides, this has changed (and how) in the modern time. Until further information, your watch can thus be French, or Swiss, or another origin and for me, the only visible evidence on the outside concerning the origin is this half-punch of guarantee of title, which seems to be the remainder of the mark of Neuchâtel. But??? It is more than half-worn. As to the date, I would not be surprised if your estimate is some years older than it is. The dial, the hands, the use of the various types have been perpetuated on several occasions...

Huguenin was well aware of the problem of the Neuchâtel chevrons punched into the case (see Section 14.6, pages 165-166). In a letter of 20 May 1949 he provided a drawing of the chevrons and noted that there was no border in the 18th century: "Il n'y avait pas de filet limitrophe au bord du poinçon au 18ème siècle. Le filet est venu plus tard vers 1850 environ seulement." (There was no fillet bordering the edge of the punch in the 18th century. The fillet came later about 1850 only.)

In addition, that letter begins with a whole paragraph commenting on case makers' marks in 1819, including: "Venant de vérifier mes fiches je constate que je ne connais les marques de maitre locloises que dès 1819, ..." (From checking my records I see that I do not know the marks of Le Locle masters earlier than 1819, ...)

In December 1949, the second article was published, Leroy & Huguenin (1949) and, as noted above, it was quoted extensively by Chapuis & Jaquet. In the article and the book (Chapuis & Jaquet, 1952, page 51; 1956, page 52), Huguenin's states that the case has: "l'ancien poinçon de garantie du titre, légal dans la Principauté de Neuchâtel dès le XVIIIe et jusque tard dans le XIXe, soit les chevrons." (the old hallmark of guarantee, official in the Principality of Neuchâtel from the XIIIth to the [late] XIXth centuries, i.e. the chevrons.) The word "late" appears in the French edition but not the English edition. Chapuis & Jaquet (1952, page 52; 1956, page 53) also cite a book on the Neuchâtel goldsmiths trade that "the small shield with chevrons made its appearance" as early as 1780 and "remained unchanged until 1881".

In another letter of 4 October 1950 Huguenin noted that in 1819/1820 it was decreed that the chevrons must be framed by a border: "Mais en 1919/1920 [sic], le contrôle rendu obligatoire et les antiques chevrons restant marque au 18 Kt (seul reconnu) il fut toutefois décrété qui les dits seraient encadrés d'un liseré (trait) marquant le pourtour de l'écusson. Ce qui n'était pas spécifié auparavant." (But in 1919/1920, the mandatory control and ancient chevrons still marking 18 Kt (only recognized) it was decreed that said would be framed by a border (line) marking the edge of the shield. Which was not specified before.) And there is no doubt that Huguenin had handled the watch (see Section 7.6, page 82). In which case there is clearly a conflict.

First, why did Huguenin write twice to Leroy to point out a problem with the chevrons on the case? It is hard to avoid the conclusion that, having examined the watch and the chevrons, he suspected the case was much later than the desired date.

Second, why was Huguenin vague in his public statement in the December 1949 article? Remembering that this appeared before the second, more precise letter of 4 October 1950, he may have been uncertain and preferred to be neutral.

And third, did Huguenin discuss this information with Chapuis? He may not have, because the quote from their book, given above, is taken from Leroy & Huguenin (1949). But later, in the letter of 5 July, it is made clear that they had some sort of relationship. So, did Chapuis and Jaquet decide to ignore inconvenient information and include a vague (and wrong) statement in their book to allow an earlier date? It is hard to imagine that Huguenin withheld information.

III - In short, Messrs Jaquet and Chapuis attribute the origin of various types of automatic watches to old Perrelet (Abraham-Louis 1729-1826).

Public knowledge has long accepted this argument. Perrelet was the creator of these watches and because he had been the apprenticeship or improvement master for Breguet, we can wonder if he was not also a supplier for Breguet.

As noted on page 45, Breguet was not a student of Perrelet.

IV - Let us make a digression here - Where can one find information about Perrelet concerning automatic watches? First the story has been well known. While I was an apprentice we sometimes amused ourselves with some old watches with weights that we took out of a showcase in the museum of the school. We knew that old Perrelet made them, but where can one find a written testimony that confirms (or establishes) this well-known opinion? Within the Biographies Neuchâteloises, published in 1863, that is to say 34 years after the death of Perrelet. The author takes as the source for his article Henri Ernest Sandoz, an expert on local history. Where did Sandoz get his statements from? A mystery for now. His papers have been in the possession of Pierre Huguenin for years and years.

VI - To search? Within a great half a cubic meter of old letters and notes often on scrap paper. Because Henri Ernest Sandoz took whatever paper was at hand, tore an end off it and entrusted his notes to it. And then, there is still another obstacle. I have deposited these papers in the national archives. And nobody can access them before the year 2000, apart from me. This seems baroque. One must, to understand these provisions, know that I put in the boxes all the papers of a

family from 1770 to about 1930, perhaps. There are love letters, full of innocence, announcements of deaths, letters of condolences, inventories, shares of inheritance, household budgets taken to extreme rigor, and tax slips. At most there is no notice in that about what the revenue services lost. I did not want this complete picture of the life of a family to be lost. Result: the public will know all of this when we are dead. There are some old ladies still live who would be upset by seeing everybody going through the family documents, although they burned the most intimate ones before I put all into the boxes. Thus, for lack of time, I will not begin soon to hunt for the origins of automatic watches within these respectable old things. And Mr Chapuis, who suggests discretely that I could open the files, will not be satisfied.

To the best of my knowledge, no one has examined these archives. To do so would be very tedious and time consuming. And without much hope of success, because it is likely that Sandoz handed over his notes to Jeanneret and Bonhôte, and they may have never been returned. But we will not know until someone investigates.

VII - But all the above is a line of research that we do not know for sure where it will lead, because Ernest Henry could have thrown his notes and documents into the waste paper basket. On the other hand, Mr Chapuis has something more solid and immediately usable. Why then, does he not use it immediately? This is still one of the acts of the comedy playing actually.

Some years ago, Mr Wilsdorf proposed to Mr Chapuis that he should make some investigations into the origins of automatic watches. Mr Chapuis suggested that the archives of Breguet must be consulted and that the presence of a competent watchmaker knowing the business would be indispensable. Mr Wilsdorf offered the trip to Mr Jaquet accompanied by Mr Chapuis. The result of their investigations was about zero. But later, about two years ago, the Library of Neuchâtel bought the remaining archives of the Société d'édition??? of Neuchâtel which, during the French revolution, published many political texts, forbidden by the French censure and which were smuggled into Paris. This society, under the direction of the Banneret Osterwald even sent some watches to its clients. And some automatics among them.

An abbot of Versailles exchanged a lot of letters with the editors. Recordon in London, more or less the agent of Breguet in England, joined in the discussion. In my hands I have the essential parts of these documents or at least on cards.

It is not clear what Huguenin knew in 1949. The statement that "Mr Chapuis has something more solid and immediately usable" probably refers to the letters written to Osterwald (Section 5.1, pages 35-37). So he may have known nothing about Saussure's diary and the following report (pages 33-34).

And Mr Chapuis himself puts the question: Having been sponsored by Mr Wilsdorf who now opposes publication, am I right if I go ahead? We have decided provisionally in our last conversation that he should put his cards on the table at Rolex and ask if he could be considered as free from any obligation.

It is clear that "Mr Chapuis, who suggests discretely" and "in our last conversation" shows that Huguenin and Chapuis had a relationship and a reasonable amount of contact.

#### What obligation?

As noted above, Wilsdorf paid for Chapuis and Jaquet to visit Paris. But sponsoring probably means considerably more. Certainly the English edition of Chapuis & Jaquet (1956) was at least partly (but possibly completely) funded by Wilsdorf; although Griffon in Neuchâtel published some copies, Rolex published 2020 copies.

What publication did Wilsdorf oppose? Surely not the article (Leroy & Huguenin, 1949), because Chapuis had nothing to do with it. But possibly the book, because the idea of a publication arose "some years ago".

The letter of 5 July 1949 specifically refers to Wilsdorf and not to Rolex. Certainly Wilsdorf owned and ran Rolex, but there is no reason to suppose his actions were directly linked to the company.

At the time, Rolex was renowned for its self-winding watches using a rotor and the company, supported by the patent, claimed to have invented the mechanism. But this was secondary. Rolex watches have always been regarded as special because of the oyster case, and it is this case, more than anything else, that distinguishes the company from all others. So the discovery that Rolex had merely reinvented the design might have been a pity, but it was of no consequence. After all, very few people read serious books and articles on horology, and it would be paranoia for someone to suggest that any of these publications could have damaged the sales, let alone the reputation of Rolex. And the possibility that the 18th century design might impact on the patents of Rolex is extremely unlikely, because the Rolex design is significantly different.

Similarly, the origins of the oyster case do not matter. In 1872 Aaron Dennison's English patent, number 356 of 3 February 1872, describes a case with screwed on bezel and screwed on back. And in 1915 his grandson took out the English patent number 1390 of 28 January 1915 for a screw-down crown. Thus the main features of the oyster case had been created many years before Rolex developed it. But it is unlikely that that the customers of Rolex either know or care.

So I suspect Wilsdorf was acting on his own account.

Basically, all this trust of Mr Chapuis, who puts his precious papers into my hands, is nothing more than a friendly little maneuver to obtain my confidence and to make me open the Sandoz files. I will not do anything for the more or less sentimental reasons mentioned above.

Let us wait for the matter to run its course and see the parade of descriptions and other documents, each in turn. Light will eventually illuminate this segment of history - funny history.

I hope I have not romanticized too much.

One final point. Chapuis & Jaquet (1952; 1956) is a good book, a well-researched and well-presented history, and the authors display their integrity. So why did the authors invent the missing link (page 157)?

Although we do not know, it is tempting to decide that this very bad section of the book is the result of interference by Wilsdorf. That is, if the rotor watch was going to be included, as it must be, then it was essential that there was no doubt that it was a Swiss invention. Lettre de Monsieur Pierre HUGUENIN du 5 Juillet 1949

à Monsieur LEROY

Merci mille fois pour ton dernier envoi de photos de montres automatiques. Réflexion faite je les ai remises à Mr CHAPUIS, car con projet de publier quelque chose sur les montres automatiques n'est que renvoyé et sa notoriété dans les publications horlogères donnera aux lignes qu'il consecrera aux automatiques LEROY une portée bien autrement large que si c'est moi qui parle le premier.

Les péripéties du sujet " Montres automatiques " se multi plient - Cela tient du roman policier, avec des trouvailles successives, des situations retournées, des imprévus, et la passion qui entoure ' l'affaire " Comme il y eut l'affaire du collier , l'affaire Dreyfus et bien d'autres - il y a donc l'affaire des montres automatiques - Tu as reçu des lettres m'écris tu ? est-il encore une épisode à ajouter ?? Comment vais je m'en tirer pour exposer les d'tours de l'affaire dans une page ?

<u>I</u> - Le détail qui te touche de près est donc ta trouvnille de la montre à masse axée sur le centre du mouvement MM. JAQUET et WILSBORF ont interpellé la Chambre Suisse pour que l'article que tu as écrit dans la Revue Francaise des Horlogers et Bijoutiers de mai 49 ne soit pas reproduit, comme je l'ai demandé à la Rédaction de la Suisse Horlogère. L'affaire est en suspens. Probablement que l'article sera imprimé prochainement, et sous ta signature comme il convient, puisque je ne me suis permis déjouter que 4 lignes d'introduction destinées à faire apparaître que la décision de publier en francé et en Suisse est antérieure aux discussions Wilsdorf -Jaquet Chapuis.

II Mes recherches aux Archives de l'Etat pour identifier la marque de mai tre dans la boite n'ont pas encore abouti. Ici, je remarque que ton article évoque l'absence d'une marque de corporation .. Il n'y eut jamais de corporations dans les Montagnes Neuchateloises - On y a travaillé sous le régime de la liberté <u>absolue</u> sous l'ancien régime. Cela a d'ailleurs changé ( et comment ) dans le temps moderne . Jusqu'à plus ample informé ta montre peut donc être d'origine française ou Suisse ou autre, et pour moi, le seul indice d'origine visible extérieurement est ce demi-poinçén de garantie du titre, qui paraît être le reste du poinçon Neuchatelois. Mais ??? il est plus qu'à demi usé . En ce qui concerne la date, je ne serais pas étonné que tu la voies vieille de quelques annéesde plus que le compte . Le cadran, les aiguilles, - On e perpétué - On a perpétué l'emploi des genres en maintes occasions ... Bref, Messieurs JAQUET et CHAPUIS voient l'origine des montres automatiques en diverses éxécutions chez l'ancien PERRELET ( Avraham Louis 1729-1826 )

La notoriété publique a admis cette thèse depuis longtemps -Perrelet fut le créateur de ces montres et comme il fut maître d'apprentissage, ou de perfectionnement, de Breguet, on peut se demander s'il ne fut pas aussi fournisseur de Breguet.

IV. - Ouvrons ici une parenthèse - Ou trouve t'on les renseignements sur le travail de Perrelet en matière de montres automatiques - D'abord l'affaire est restée notoire . Lorsque j'étais apparenti, nous jouions quelque fois avec des vieilles tocantes à masses, prises dans une vitrine faisant Musée de l'Ecole. On savait que c'était la fabrication de l'ancien Pe relet mais ou se trouve un écrit confirmant ( ou établissant ) cette certitude notoire ?Dans les Biographies Neuchateloises publiées en 1863, soit 34 ans après le décès de Perrelet . L'auteur a recouru pour rédiger son article à Henri Ernes Sandoz , connaisseur de l'histoire locale. Ou Sandoz a t'il puisé ses dires ? Mystère pour le moment . Ses paperasses sont entre les ains de Pierre Huguenin depuis des années et des années . VI Chercher ? Dans un gros demi mètre cube de vieilles lettres et notes sur des déchets de papier souvent. Car Henri Ernest Sandoz prenait le papier qui lui tombait sous la main en déchirait un bout et lui confiait ses notes. "t puis il y a encore un autre obstacle - j'ai déposé aux Archives de l'Etat ces paperasses - Personne jusqu'en l'an 2000 n'a le droit de les consulter si ce n'est moi . Ca paraît baroque. Il faut, pour comprendre est ces dis positions, dire que j'ai mis dans les coffres tous les papiers d'une famille depuis 177% environ à 1930 peut être. Il y a des lettres d'amour touchantes leur naîveté, des faire part de décès, des lettres de condoléances . Des états de fortune, inventaires, partages de successions, comptes de ména ges poussés jusqu'à la dernière rigueur et bordereaux d'impôts . Tout au plus y manque t'il le compté exact de ce que le fisc y a perdu - Je n'ai riel voulu perdre de ce tableau complet de la fie d'une famille. Résultat , les étrangers prendront connaissance lorsque nous serons morts . Il y a là des vieilles demoiselles qui s'éffaroucheraient encore de voir des mains étran gères tripoter les papiers de famille, malgré qu'elles aient brûlé le plus intime avant que je ferme les caisses . Donc, faute de temps, je n'irai pas de sitôt faire la chasse aux inventions automatiques dans ces vieilleries respectables . Et %onsieur CHAPOIS qui suggère d'îlicatement que je pourrais entrouvrir les dossiers ne sera pas satisfait dans ses désirs.

<u>VII</u> - Mais tout ce qui précéde n'est qu'une piste de recherche dont on ne sait pas de façon certaine ou elle mênera parce qu'Henri Ernest peut avoir mi: à la corbeille ses documents et ses notes. Par contre Monsieur CHAPUIS a du olus solide et immédiatement utilisable. Pourquoi donc ne l'utilise t'il pas mmédiatement . C'est encore un des actes de la comédie qui se joue ces temp: Il y a quelques années Monsieur WILSDORF proposa à Mr CHAPUIS de faire des recherches sur les premières origines des automatiques - Mr CHAPUIS suggèra qu'il faudrait consulter les archives Breguet et que la présence d'un hotloger connaissant le métier était indispensable , Mr Wildsdorf offrit le voyage à Mr Jaquet en même temps qu'à Mr Chapuis. Le résultat des investigations fut à peu près nul. Mais plus tard, il y a deux ans environ, la Bibliothèque de Neuchatel acheta le solde des archives de la Société d'édition ??? à Neuchatel ou, avant la révolution française, on imprimait force ouvrages politiques défendus par la censure française. et qu'on faisait passer encontreban à Paris . Cette Société sous la direction du Banneret Osterxald expédiait aussi parfois des montres à ses Clients - Et parmi celles ci des automatiques.

Un abbé de Versailles s'en entretient abondamment avec les éditeurs. Recordon à Londres plus ou moins agent de Breguet en Angleterre s'en mêle aussi . Ma serviette contient l'essentiel de ces documents ou du moins des fiches . Et Monsieur Chapuis se pose la question : Ayant été subvent tionné par Monsieur Wilsdorf qui aujourd'hui s'oppose à une publication ais-je le droit d'aller de l'avant - nous avons conclu provisoirement lors de notre dernière conversation, qu'il profiterait de son prochain séjour à Genève pour mettre cartes sur table chez Rolex et demander si oui ou non il peut se considérer comme libéré de toute obligation.

Au fond toute cette confiance de Monsieur Chapuis, qui dépose dans ma serviette ses précieux documents n'est qu'une gentille petite manoeuvre pour me mettre en confiance et m'obliger à ouvrir les dossiers Sandoz - On ne mordera pas pour les raisons plus ou moins sentimentales dites plus haut.

Laissons la représentation suivre son cours et les tableaux et actes défiler, chacun à son tour. La lumière finira bien par apparaitr sur ce point d'histoire - histoire drôle -

J'espère n'avoir pas trop romancé.

Figure A4-2

The second aspect of "The History of a History" that deserves consideration can be called *The Rolex Hypothesis*. This is a little misleading, because Wilsdorf and Rolex had nothing to do with it; other people unrelated to the company have suggested it. The following discussion should be viewed as both serious and tongue-in-cheek.

One aspect of the vigorous debate concerning the designer of the rotor mechanism has always puzzled me: Why has this design created so much controversy?

Certainly it is an elegant and effective solution to the problem of self-winding. But being based on the verge-fusee watch it was doomed to have a short life and it appears possible that no one other than Sarton was interested in it.

The only explanation I can give is the Rolex hypothesis:

The Rolex self-winding wristwatch was derived from the 18th century rotor watch.

Chapuis & Jaquet (1952, page 61; 1956, page 62) hinted at this possibility when they wrote:

The watch we have described [the Leroy rotor watch] would certainly have brought its maker a fortune had the wristlet been in existence at the time, as this automatic winding system would then have become, in some sort, universal or at least served as a prototype to be gradually perfected.

Sabrier & Imbert (1974) were more definite:

[It is] the system with "rotor" which was adopted by Rolex for the first automatic wrist watches and which is always used nowadays.

Then, more recently:

The historical importance of the invention comes from the fact that the inventor of a [rotor] system is the forefather of the modern self-winding wristwatch that is also based on a center-mounted rotor. (Philip Poniz, 2012.)

[The rotor watch] is the design adopted by all of today's horological industry. ... [The side-weight watch] is no longer in use. (Flores, 2012, page 654.)

Such statements are vague, and it seems no one has actually put forward the Rolex hypothesis. But there is an implied link.

With regard to the wrist watch, the following is a list of the most significant early events in the development of self-winding wrist watches; it is derived from Chapuis & Jaquet (1956) and Sabrier (2012):

1896: N. Thomas Jeune patent (actually for a pocket watch). Because the weight is in the case band, this must be a center-weight system, where the weight cannot rotate 360°. Apparently no watches were made to this design. The patent also refers to a winding weight consisting of a mercury-filled tube, reminiscent of Thustas.

1922: Léon Leroy, a side-weight system.

1923: Harwood, a center-weight system (invented ca 1917). Sabrier (2012, page 249) notes that "the brass weight hit too sharply against the banking pins as it pivoted." Thus the problem of such watches being à *secousse* (with jerks) re-appeared 140 years after the Abbé Desprades reported it (see Figure 5-4, page 36).

1925: Driva Watch Co, a side-weight system.

1930: Eugène Meylan, a center-weight system.

1930: Léon Hatot, Rolls, where the whole movement moves sideways.

1931: Louis Müller, Wig-Wag, where the whole movement moves sideways.

1931: Rolex, a rotor system with unidirectional winding (see Flores, 2010).

We can be confident that some of the designs were influenced by self-winding pocket watches. In particular, the side weight systems of Leroy and the Driva Watch Company were probably derived from Breguet, Recordon, Loehr's 1878 patent, Lange & Söhne (Sabrier, 2012, pages 223-226) and others. But the rotor mechanism?

The Rolex design was created about 18 years before the publication of a description of the rotor watch (Leroy, 1949), and 25 years before the publication of the 1778 report in English. So we can conclude that, as the 18th century rotor watch was unknown at the time, it cannot have influenced any of these wristwatch designs. In other words, the Rolex rotor mechanism was probably an independent re-invention. This is supported by the fact that the Rolex design uses unidirectional winding and other aspects of it are different.

However, it is possible that the designers at Rolex had discovered the 1778 report or had seen an 18th century rotor watch. But this seems unlikely.

This view is compromised by a French patent not discussed by other writers, that of Coviot, number 227487, 30 January 1893 (Flores, 2013). It is listed in Paris (1895, page 491) as:

227487. Brevet de quinze ans, 30 janvier 1893, Coviot, à Nueil (Maine et Loire) Montre dite la perpétuelle.

This patent, from which Figures A4-3 and A4-4 are taken, describes a bidirectional rotor mechanism that is basically identical to that of the 1778 report. It only differs by using a going barrel, and there is no mention of stop work; presumably it uses a slipping mainspring.

Patents are only granted if they describe an original design, and they cannot be renewed. So we can be confident that the patent office did not know about the 1778 report.

In an article on a center-weight watch (see Chapter 11, page 123), Sabrier & Imbert (1974) stated:

The process of winding of this [center-weight] watch is so astute that it "was reinvented" by a person called Coviot who patented it in 1893. However, the reader will notice that, although copied exactly from that of the old watch, the system of bi-directional winding that Coviot adapted to a vulgar cylinder movement is hardly of interest for a pocket watch. The Coviot system, indeed, does not have a recoil spring for the weight, so that it remains hopelessly motionless unless the carrier is particularly active. In addition, the Coviot system does not envisage locking of the weight when spring is sufficiently wound.

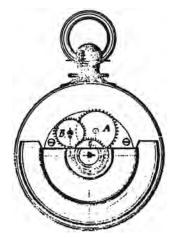


Figure A4-3

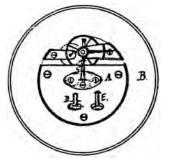


Figure A4-4

Thus Sabrier & Imbert confuse the two, quite different designs of the rotor and centerweight mechanisms.

The above might be interesting, but it does not explain the vigorous debate concerning the designer of the rotor mechanism, and so a different hypothesis is needed:

There is a very strong desire for the rotor watch to be a Swiss invention.

Despite dominating the industry, one feature of Swiss watchmaking is that it has not been particularly creative. Indeed, if we look at the main developments, none of them are Swiss. For example:

England: Cylinder, spring detent and lever escapements; repeaters; overcoil balance springs (Arnold, modified by Breguet); chronograph heart cams.

France: Lepine calibre; tourbillon; chronographs; invar.

USA: Machine based watchmaking (David, 1992 and 2003; Watkins, 2009).

But Switzerland? Certainly the Swiss can claim Breguet, Berthoud and Guillaume, because they were born in Switzerland. But it is probable that none of these people would have been successful if they had not moved to Paris. And although Switzerland can claim the Roskopf and Rolex watches, unfortunately both Roskopf and Wilsdorf were born in Germany and the Rolex company was created in England.

It seems the Swiss were content to manufacture watches rather than create new designs. As Moinet (1853, Volume 1, page 11) put it:

La Suisse, cette nation industrieuse, active et d'un sens droit, a beaucoup contribué a répandre les produits de l'Art de l'Horlogerie, plus à la vérité sous le rapport commercial que sous celui du perfectionnement; cependant on a vu souvent sortir de ses fabriques de très-beaux et bons ouvrages.

Switzerland, this industrious nation, active and in a right way, has contributed much to spread the products of Art of Watchmaking, more in truth in the commercial relationship than from development, but very beautiful and good works are often seen out of its factories.

Of course, I believe Switzerland can claim the first, practical self-winding watch. But, sadly, it had the wrong mechanism. And people who desire Perrelet to be the first inventor need to agree with my conclusions in Chapter 18, page 185.

The problem is that the word *invention* is infused with emotional values and so *reinvention* does not have the same glory associated with it. No matter how important the Rolex mechanism is, it can never achieve the fame associated with Hubert Sarton.

If this argument is correct, the desire of the Swiss to claim the rotor mechanism makes sense. Or does it? If we use the neutral word *design* and recognise the fact that Sarton's mechanism was not important in the history of the 18th century, its country of origin really does not matter.



